

2

3

4

5

6

7

8

9

10

11

12

13

14

15

16

17

18

19

20

21

22

23

24

25

26

27

28

Recorder; COCONINO COUNTY BOARD OF SUPERVISORS, in their official capacity; SADIE JO BINGHAM, in her official capacity as Gila County Recorder; GILA COUNTY BOARD OF SUPERVISORS, in their official capacity; WENDY JOHN, in her official capacity as Graham County Recorder; GRAHAM COUNTY **BOARD** SUPERVISORS, in their official capacity; SHARIE MILHEIRO, in her official capacity as Greenlee County Recorder: GREENLEE COUNTY BOARD OF SUPERVISORS, in their official capacity; RICHARD GARCIA, in his capacity as the La Paz County Recorder; LA PAZ COUNTY **BOARD** SUPERVISORS, in their official capacity: STEPHEN RICHER, in his official capacity as the Maricopa County Recorder; MARICOPA COUNTY BOARD OF SUPERVISORS, in their official capacity; KRISTI BLAIR, in her official capacity as the Mohave County Recorder; MOHAVE COUNTY BOARD OF SUPERVISORS, in their official capacity; MICHAEL SAMPLE, in his official capacity as Navajo County Recorder; NAVAJO COUNTY BOARD OF SUPERVISORS, in their official capacity; **GABRIELLA** CAZARES-KELLY, in her official capacity as the Pima County Recorder; PIMA COUNTY BOARD OF SUPERVISORS, in their official capacity; DANA LEWIS, in her official capacity as the Pinal County Recorder; PINAL COUNTY **BOARD** OF SUPERVISORS, in their official capacity; SUZANNE SAINZ, in her official capacity as the Santa Cruz County Recorder; SANTA CRUZ COUNTY BOARD SUPERVISORS, in their official capacity: MICHELLE M. BURCHILL, in her official capacity as the Yavapai County Recorder; YAVAPAI **COUNTY** BOARD SUPERVISORS, in their official capacity: RICHARD COLWELL, in his official capacity as the Yuma County Recorder; and

COUNTY ORS, in their o		
Defer	idants.	

Plaintiffs hereby state and allege as follows:

SUMMARY OF THE CASE

- 1. The Plaintiffs are not, by this lawsuit, alleging any fraud, manipulation or other intentional wrongdoing that would impugn the outcomes of the November 8, 2022 general election.
- 2. The election was, however, afflicted with certain errors and inaccuracies in the management of some polling place operations, and in the processing and tabulation of some ballots. The cumulative effect of these mistakes is material to the race for Arizona Attorney General, where the candidates are separated by just 510 votes out of more than 2.5 million ballots cast—a margin of two one-hundredths of one percent (0.02%).
- 3. When, as here, an accretion of erroneous ballot processing or tallying determinations is potentially dispositive of an election for public office, Arizona law permits any elector to initiate a contest proceeding to ensure that inaccuracies or illegalities in the canvassed returns are judicially remedied, and the declared result conforms to the will of the electorate. See A.R.S. §§ 16-672, et seq.
- 4. The Recorders and Boards of Supervisors of the fifteen counties (collectively, the "County Defendants") have, in at least five respects, caused the unlawful denial of the franchise to certain qualified electors, erroneously tallied certain ballots, and included for tabulation in the canvass certain illegal votes in connection with the election for the office of Arizona Attorney General. Specifically:
 - a. The Maricopa County Defendants have improperly disqualified provisional ballots and early ballots submitted by individuals who, as a direct and proximate result of poll worker error, were incorrectly

- designated in electronic pollbooks as having previously voted in the same election;
- b. Upon information and belief, the Maricopa County Defendants have improperly and unconstitutionally deprived individuals whose eligibility could not be confirmed of an opportunity to cast a provisional ballot:
- c. Upon information and belief, the County Defendants have erroneously transposed and improperly tabulated voters' indicated candidate selections when duplicating certain ballots that could not be electronically tabulated; and
- d. Upon information and belief, the County Defendants have erroneously determined and improperly tabulated voters' indicated candidate selections when adjudicating certain ballots that could not be electronically tabulated.
- e. Upon information and belief, the County Defendants improperly accepted for processing and tabulation certain early ballots that were accompanied by affidavits presenting a signature that did not match the signature on file in the putative voter's "registration record." A.R.S. § 16-550(A).
- 5. Immediate judicial intervention is necessary to secure the accuracy of the results of the November 8, 2022 general election, and to ensure that candidate who received the highest number of lawful votes is declared the next Arizona Attorney General.

JURISDICTION

- 6. This Court has jurisdiction over this action pursuant to Article 6, § 14 of the Arizona Constitution, A.R.S. § 16-672(A)-(B), and Arizona Rule of Special Action Procedure 3.
 - 7. Venue lies in Maricopa County pursuant to A.R.S. § 16-672(B).

PARTIES

8. Plaintiff/Contestant Abraham Hamadeh is a qualified elector of the State of

2

3

4

5

6

7

8

9

10

11

12

13

14

15

16

17

18

19

20

21

22

23

24

25

26

27

28

Arizona and of Maricopa County, and resides in Scottsdale, Maricopa County, Arizona.¹ Mr. Hamadeh is the Republican Party's nominee for the office of Arizona Attorney General in the November 8, 2022 general election.

- 9. Plaintiff Republican National Committee is a national political party committee that is responsible for the strategic and day-to-day operation of the Republican Party at the national level and for promoting the election of Republican candidates for office in Arizona and across the United States.
- 10. Defendant/Contestee Kris Mayes is the Democratic Party's nominee for the office of Arizona Attorney General in the November 8, 2022 general election.
- 11. Defendant Katie Hobbs is the Secretary of State of Arizona, and is named in this action in her official capacity only. The Secretary of State is the public officer charged by law with conducting the canvass of the returns for statewide offices and with declaring the persons elected to such offices. See A.R.S. §§ 16-648, 16-650.
- 12. The county recorders in each of Apache County, Cochise County, Coconino County, Gila County, Graham County, Greenlee County, La Paz County, Maricopa County, Mohave County, Navajo County, Pima County, Pinal County, Santa Cruz County, Yavapai County, and Yuma County are named in this action in their respective official capacities only. The County Recorder is the principal elections officer of his or her county and is responsible for overseeing and directing numerous components of election administration within the jurisdiction, to include the processing, verification and tabulation of early ballots, and the appointment and oversight of Ballot Duplication Boards and Electronic Adjudication Boards. See A.R.S. §§ 16-541, -542, -543, -544, -550, -602, -621.
- 13. The boards of supervisors in each of Apache County, Cochise County, Coconino County, Gila County, Graham County, Greenlee County, La Paz County, Maricopa County, Mohave County, Navajo County, Pima County, Pinal County, Santa Cruz County, Yavapai County, and Yuma County are named in this action in their

¹ Mr. Hamadeh's full residential address location is protected from disclosure pursuant to A.R.S. § 16-153.

respective official capacities only. Each Board of Supervisors is charged by law with conducting elections within its jurisdictional boundaries, to include appointing polling location election boards, overseeing the operations of polling locations on Election Day, and canvassing the returns of elections in the county. *See* A.R.S. §§ 11-251(3), 16-446, -447(A), -511, -531, -642, -645, -646.

- 14. Upon information and belief, the fifteen Boards of Supervisors will, on or before November 28, 2022, canvass the returns of the November 8, 2022 general election in their respective counties, and deliver the canvass results to the Secretary of State.
- 15. Upon information and belief, the Secretary of State will, on or before December 5, 2022, canvass the returns of the November 8, 2022 general election and declare the Contestee elected to the office of Arizona Attorney General.
- 16. For the reasons set forth herein, the canvass upon which such declaration will be premised is afflicted by election board misconduct, the tallying of unlawful ballots, and the erroneous counting of votes, within the meaning of A.R.S. § 16-672(A)(1), (A)(4), and (A)(5). Upon information and belief, a complete and correct tabulation of all lawful ballots will establish that Contestant Hamadeh received the highest number of votes for the office of Arizona Attorney General in the November 8, 2022 general election.

GENERAL ALLEGATIONS

Erroneous Vote Counts Due to Pervasive Poll Worker Error in Maricopa County

- 17. Broadly speaking, the voting process in Arizona is bifurcated; qualified electors may cast either an "early ballot" or an Election Day ballot.
- 18. A qualified elector may cast an "early ballot" at any time during the 27 days preceding the election. Early ballots may be obtained and returned via mail. Alternatively, early ballots may be cast in-person at designated early voting locations, dropped off at official drop box locations during the early voting period, or dropped off at polling locations on Election Day. In-person early voting concludes on the Friday preceding the election, although voters confronting unforeseen exigencies that would prevent them from voting in-

person on Election Day may cast a ballot at an "emergency" early voting location during the ensuing three-day period. *See* A.R.S. § 16-542.

- 19. As an alternative to early voting, voters may obtain and cast a ballot in-person at a polling location on Election Day.
- 20. Every polling location is staffed by an election board consisting of an inspector, marshal, and two judges. The inspector is the chairman of the election board. See A.R.S. §§ 16-531, -534(A).
- 21. Maricopa County utilized a "voting center" model in the November 8, 2022 general election. Under this framework, a qualified elector of Maricopa County may appear at any designated voting center site within the county, regardless of whether the voting center is located within the precinct in which the voter resides. Once the voter's identity is verified and s/he "checks in" by signing the electronic pollbook (e-pollbook), the poll workers print a customized ballot that includes all candidate races and ballot propositions for which the elector is eligible to vote. E-pollbooks reflect in real-time an elector's status as having voted or not voted, and are electronically synchronized across all polling locations countywide.
- 22. After marking their ballots at the voting center, voters feed them into the tabulation machine, which instantaneously processes and tabulates all properly indicated selections on the ballot.
- 23. Shortly after voting hours commenced at 6:00 a.m. on Election Day, the ballot tabulation devices stationed at approximately 70 voting centers in Maricopa County (*i.e.*, roughly one third of all voting centers in Maricopa County) began to malfunction. Specifically, the tabulators regularly rejected or otherwise failed to process ballots that, on their face, had been properly and sufficiently completed.
- 24. These extensive and significant disruptions to Election Day operations in Maricopa County have been widely reported by national and local news media outlets. *See, e.g.*, Caitlin McFall, "Maricopa County, Arizona, Officials Say 20% of Voting Locations Experiencing 'Hiccups' with Tabulators," Fox News, Nov. 8, 2022, *available at*

1	https://www.foxnews.com/politics/maricopa-county-arizona-officials-say-20-voting-
2	locations-experiencing-hiccups-tabulators; Sasha Hupka, "Early Glitches with Maricopa
3	County Election Machines Frustrate Voters," ARIZ. REPUBLIC, Nov. 9, 2022, available at
4	https://www.azcentral.com/story/news/politics/elections/2022/11/08/arizona-election-
5	problems-maricopa-county-tabulator-issues/8302133001/; Tweet of Brahm Resnick, Nov.
6	8, 2022 at 1:37 p.m., available at
7	https://twitter.com/brahmresnik/status/1590081166295859200 (reporting that "about 60
8	voting centers were hit with tabulator problems").
9	25. Voters whose ballots could not be read by a malfunctioning tabulator were
10	confronted with five possible options.
11	a. First, the voter could choose simply to wait until the tabulator was
12	restored to working order—an uncertain contingency that could take
13	hours.
14	b. Second, the voter could deposit the voted ballot into a separate recentacle

- b. Second, the voter could deposit the voted ballot into a separate receptacle (known as "Door 3") for later tabulation at the Central Counting Center, although the voters selecting this option would be unable to visually and personally confirm the tabulation of their ballots.
- c. Third, the voter could request to utilize an accessible voting device (which is designed primarily for persons with disabilities), upon which they could complete and cast a ballot electronically. See A.R.S. § 16-447. Upon information and belief, however, most or all voting centers in Maricopa County maintained only one accessible voting device on site and many locations lacked supplies necessary for the proper operation of such devices. Maricopa County did not instruct voters of this option.
- d. Fourth, the voter could spoil his or her initial ballot, "check out" of the voting center, and present at another voting center, where s/he could check-in and vote a full regular ballot.

- e. Fifth, if the voter had previously obtained an early ballot, he or she could "check out" of the voting center, vote that early ballot, execute the accompanying early ballot affidavit, and deposit it at the voting center for later processing and tabulation at the Central Counting Center. See A.R.S. §§ 16-547, -548.
- 26. Importantly, however, the fourth and fifth options required poll workers at the initial polling location to "check out" the voter—i.e., indicate in the e-pollbook that the voter left the polling location without casting a ballot. If the voter is not checked out, he or she is recorded in the e-pollbook as having already voted. Consequently, if the voter subsequently presents at a different polling location, she or he will be permitted to cast only a provisional ballot, which Maricopa County will **not** tabulate. See A.R.S. § 16-584(D). Similarly, if the voter is not "checked out" and then deposits a completed early ballot, that early ballot will be voided.
- 27. Poll workers at some polling locations were unaware of the process for checking a voter out of the polling location. Upon information and belief, Maricopa County poll workers received no training (or, alternatively, inadequate training) on the process for checking voters out of a polling place.
- 28. Across Maricopa County, numerous qualified electors "checked in" at a voting center but did not either "check out" or cast a ballot.
- 29. Upon information and belief, poll workers failed to properly "check out" numerous Maricopa County voters who chose to spoil their ballots and vote by alternative means. This pervasive and systematic error directly and proximately resulted in three recurring scenarios in which qualified electors were unlawfully and unconstitutionally disenfranchised.
 - a. Upon information and belief, at least 146 voters who were not properly "checked out" at their initial polling location and who later presented at a different polling location were required to vote using provisional

ballots,	which	will not	be c	counted	because	the	elector	was	errone	ously
recorde	d in the	e e-pollbo	ook a	as havin	g already	vo	ted.			

- b. Upon information and belief, at least 273 voters who were not properly "checked out" at their initial polling location and who later deposited a completed early ballot at the same or a different voting center had their early ballots voided and not tabulated because the elector was erroneously recorded in the e-pollbook as having already voted.
- c. Upon information and belief, a material number of voters who were not properly "checked out" at their initial polling location and who later presented at a different polling location were denied an opportunity to cast a provisional ballot at all, in violation of Arizona law. A.R.S. § 16-584.
- 30. At 8:01 a.m. on Election Day, as the disorder in Maricopa County voting centers was escalating quickly, Bill Gates, the Chairman of the Maricopa County Board of Supervisors, tweeted the following statement:

If you're at a polling place experiencing an issue with a tabulator, you have three options & your vote will be counted in each. 1) stay where you are and wait for tabulator to come online 2) drop your ballot in the secure slot (door 3) on tabulator 3) go to a nearby voting center.

See Exhibit A.

31. Chairman Gates's tweet was incomplete because it omitted two of the solutions available to affected voters (namely, using the accessible voting device, and dropping off a mail-in ballot). It was materially misleading because it stated that the voters could simply "go to a nearby voting center" without specifying that voters must check out of a polling location before traveling to a second location. And it was objectively false in assuring voters that their "vote will be counted in each" contingency when, as described above, Chairman Gates's instructions foreseeably resulted in the disenfranchisement of a significant number of qualified electors who followed his instructions.

- 32. The Republican National Committee and several candidates for statewide office initiated emergency proceedings to extend polling hours to mitigate the effects of the confusion and delays engendered by the compounded effects of tabulator malfunctions and poll worker error. This Court denied the requested relief. *See Republican National Committee v. Richer*, Maricopa County Civil Action No. CV2022-014827.
- 33. By inducing voters to leave polling locations and then denying—through a consistent and erroneous practice of failing to properly implement "check-out" procedures—these qualified electors their right to duly cast a ballot for tabulation, the Maricopa County Defendants engaged (through their election boards) in cognizable "misconduct," and wrongfully excluded valid and legally sufficient votes from the canvass in the race for Arizona Attorney General. *See* A.R.S. § 16-672(A)(1), (A)(5).

Ballot Duplication Errors

- 34. Occasionally, voted ballots are received in a damaged or defective form—for example, tears, wrinkles or perforations in the ballot paper, or stains from spilled beverages or other foreign substances—that renders them unreadable by electronic tabulation devices.
- Duplication Board that consists of at least two individuals who are not members of the same political party. The Ballot Duplication Board must transpose the voter's indicated electoral selections from the damaged or defective ballot onto a new duplicate ballot. Both the original and duplicate ballots are assigned a shared unique serial number; the duplicate ballot is labeled as such and then fed to the tabulator for electronic tabulation. *See* A.R.S. § 16-621(A); Ariz. Sec'y of State, 2019 ELECTIONS PROCEDURES MANUAL (rev. Dec. 2019) ["EPM"] at p. 201.
- 36. In the 2020 general election for presidential electors, Ballot Duplication Boards in Maricopa County erroneously transposed at least 0.37% of ballots designated for duplication.
- 37. Upon information and belief, a substantially similar or greater proportion of ballots designated for duplication in the November 8, 2022 general election have been

2

3

4

5

6

7

8

9

10

11

12

13

14

15

16

17

18

19

20

21

22

23

24

25

26

27

28

erroneously transposed, thereby resulting in the unlawful mistabulation of a ballot lawfully cast by a qualified elector.

Electronic Adjudication Errors

- 38. Voters sometime mark their ballots in a manner that precludes an accurate electronic tabulation. Two frequent causes of impeded electronic tabulation are (a) apparent "over-votes," in which the tabulator detects that a voter may have marked more than the permissible number of selections for a given office or ballot measure, and (b) ballots that the tabulator has identified as either blank or containing unclear markings. When one or both of these circumstances is present, the ballot is referred for electronic adjudication.
- 39. Electronic adjudications are carried out on a secure computer application and are conducted by an Electronic Adjudication Board that is appointed by the County Recorder and consists of one inspector and two judges who are members of different political parties. See A.R.S. § 16-621(B)(2).
- 40. The Electronic Adjudication Board examines a digital image of the ballot and assesses voter selections that the tabulator was unable to definitively ascertain. If the voter's intent is "clear," the Electronic Adjudication Board ensures that the voter's intended selections are properly indicated and tabulated. If the voter's intent cannot be sufficiently verified, the ambiguous selections are not tabulated. See id.; Ariz. Sec'y of State, ELECTRONIC ADJUDICATION ADDENDUM TO THE 2019 ELECTIONS PROCEDURES MANUAL (Feb. 2020) 2-3. at available pp. at https://azsos.gov/sites/default/files/Electronic Adjudication Addendum to the 2019 Ele ctions Procedures Manual.pdf.
- 41. Actual "over-votes" are invalid and may not be counted. See A.R.S. § 16-610.
- 42. Upon information and belief, one or more selections in up to 15% of all ballots cast in the November 8, 2022 general election in Maricopa County have been referred to electronic adjudication in connection with at least one candidate contest, judicial retention or ballot proposition appearing on the ballot.

- 43. By statute, the County Recorder must conduct a hand count audit of selected candidate races across a randomly generated sample of (a) 5,000 of early ballots and (b) ballots cast at 2% of voting centers in the county. See A.R.S. § 16-602(B), (F). The purpose of the hand count is to verify the accuracy of tallies generated by tabulator devices and determinations by various ballot processing boards.
- 44. The hand count audit following the November 8, 2022 general election has revealed at least one instance in which the Maricopa County Electronic Adjudication Board incorrectly characterized the voter's ostensible intent. Specifically, the Electronic Adjudication Board had tabulated the disputed ballot as a vote for gubernatorial candidate Katie Hobbs. As the hand count audit found, however, the ballot contained both an indicated preference for Hobbs and an accompanying write-in vote for a different candidate, Kari Lake. The Electronic Adjudication Board was required by law to designate the gubernatorial contest as over-voted and not to tabulate a vote for any candidate in that race. See Exhibit B p. 32.
- 45. The Attorney General contest was not among the races randomly selected for inclusion in Maricopa County's hand count audit but, upon information and belief, a similar and proportionate rate of erroneous determinations afflict the broader corpus of all ballots that underwent electronic adjudication, thereby resulting in the unlawful mistabulation of certain votes cast in connection with the election for Arizona Attorney General.
- 46. Additionally, an observer of the ballot adjudication process has reported that tabulation and electronic adjudication equipment has been unable to clearly capture the ballot markings made by some voters who did not use the writing implements recommended by elections officials. Although it is likely that such markings can be assessed and correctly tabulated by a manual inspection of the affected ballots, elections officials have not undertaken a manual inspection of such ballots and therefore have failed to correctly tabulate the votes marked on such ballots.

Unverified Early Ballot Affidavit Signatures

- 47. An elector who chooses to cast an early ballot must enclose the ballot in an envelope containing a sworn affidavit, signed by the voter, that certifies the voter's qualifications and personal signature affixation, and affirms his or her understanding of the criminal prohibition against casting multiple ballots in the same election. See A.R.S. § 16-547(A).
- 48. Upon receipt of a returned early ballot envelope, the County Recorder or the Recorder's designee must "compare the signatures thereon with the signature of the elector on the elector's registration record." A.R.S. § 16-550(A). If "the signatures correspond," the early ballot is processed and tabulated. *Id.* If "the signature is inconsistent with the elector's signature on the elector's registration record," then the early ballot is invalid and cannot be tabulated, unless the putative voter cures the signature discrepancy within five business days of an election or federal office (or the third business day after any other election). *Id.*
- 49. Upon information and belief, a material number of early ballots were accompanied by an affidavit containing a signature that the County Recorder or his/her designee concluded was inconsistent with the signature presented on the voter's "registration record." These early ballots were processed and accepted for tabulation, however, because the County Recorder or Recorder's designee determined that the affidavit signature matched a signature on a *different* document that was *not* the voter's "registration record"—such as an early ballot affidavit submitted in connection with a previous election or a pollbook signature roster. *See* EPM at p. 68.
- 50. To the extent the EPM purports to authorize the County Recorder to use for the verification of early ballot affidavits signature specimens that are not contained in a voter's "registration record," it is unlawful and unenforceable. See Leach v. Hobbs, 250 Ariz. 572, 576, ¶ 21 (2021) ("[A]n EPM regulation that exceeds the scope of its statutory authorization or contravenes an election statute's purpose does not have the force of law.").

51. Early ballots accompanied by uncured affidavit signatures that do not match the signature on the putative voter's "registration record" are legally insufficient and cannot be tabulated.

COUNT I

[Maricopa County Only]

Erroneous Count of Votes and Election Board Misconduct: Wrongful Disqualification of Provisional and Early Ballots (Ariz. Const. art. II, §§ 13, 21; A.R.S. §§ 12-2021, 16-672(A)(1), (A)(5))

- 52. The Plaintiffs incorporate by reference the foregoing allegations as if fully set forth herein.
- 53. Article 2, Section 13 of the Arizona Constitution secures the equal "privileges or immunities" of all citizens.
- 54. The Arizona Constitution guarantees "the right of suffrage" and mandates that "[a]ll elections shall be free and equal." Ariz. Const. art. II, § 21.
- 55. "Arizona's constitutional right to a 'free and equal' election is implicated when votes are not properly counted." *Chavez v. Brewer*, 222 Ariz. 309, 320, ¶ 34 (App. 2009).
- 56. Pursuant to these constitutional precepts, all qualified electors who have properly verified their identity and otherwise are eligible to vote in an election are entitled to cast a regular ballot that will be duly processed and tabulated. *See* Ariz. Const. art. II, §§ 13, 21; A.R.S. §§ 16-579, -580(B).
- 57. Upon presenting at a voting center and verifying a prospective voter's identity, poll workers must "check in" the voter on the e-pollbook, which records in real-time whether the elector has cast a ballot in this election.
- 58. After checking in, obtaining, and properly completing a ballot, numerous voters across Maricopa County had their ballots rejected by malfunctioning electronic tabulation devices. Certain of these voters chose to spoil their ballots and to either (a) leave the voting center and present at a different polling location with functioning tabulators or (b) cast a previously issued early ballot instead.

- 59. Under Arizona law and Maricopa County's official policies, poll workers were required to "check out" these voters, which would enable them to obtain and cast a regular ballot at a different polling location elsewhere in Maricopa County or to cast a previously issued early ballot.
- 60. Upon information and belief, various poll workers across Maricopa County refused or failed to "check out" some or all of these voters. As a result of that systematic error, the e-pollbooks inaccurately designated these individuals has having previously voted in this election.
- 61. When subsequently presenting at a different voting center, at least 146 of these voters were incorrectly informed that they had already voted and were permitted to complete and submit only a provisional ballot. Upon information and belief, the Maricopa County Defendants failed to tabulate these valid provisional ballots for inclusion in the canvass.
- 62. In addition, at least 273 voters whom poll workers failed to properly "check out" instead chose to complete and submit a previously issued early ballot. Upon information and belief, because these individuals are inaccurately recorded in the e-pollbook as having previously voted, however, the Maricopa County Defendants failed to tabulate these valid early ballots for inclusion in the canvass.
- 63. These pervasive poll worker errors have denied numerous qualified electors of Maricopa County, including supporters of the Contestant, their right to vote under Arizona law.
- 64. By failing to properly "check out" these voters and restore their ability to vote a regular ballot for tabulation, the Maricopa County Defendants (through their election boards) engaged in "misconduct" within the meaning of A.R.S. § 16-672(A)(1), acted in excess of their legal authority, failed to discharge a non-discretionary duty prescribed by law, and caused an erroneous count of votes in the election for Arizona Attorney General.
- 65. Upon information and belief, votes included on provisional and early ballots that the Maricopa County Defendants improperly failed to tabulate are material to, and

potentially dispositive of, the outcome of the election for the office of Arizona Attorney General.

66. Accordingly, the Plaintiffs are entitled to an order (including, if necessary, a writ of mandamus) requiring the Maricopa County Defendants to tabulate for inclusion in the canvass all provisional ballots and early ballots submitted by qualified electors who had "checked in" at a voting center but did not cast a regular ballot in the November 8, 2022 general election.

COUNT II

[Maricopa County Only]

Erroneous Count of Votes and Election Board Misconduct: Wrongful Exclusion of Provisional Voters

(A.R.S. §§ 16-584, 12-2021, 16-672(A)(1), (A)(5))

- 67. The Plaintiffs incorporate by reference the foregoing allegations as if fully set forth herein.
- 68. If poll workers are unable to verify a putative voter's identity or eligibility to vote, but the individual affirms that he or she is eligible to vote, he or she is entitled to receive, complete and submit a provisional ballot. See A.R.S. § 16-584.
- 69. Upon information and belief, certain poll workers at various polling locations across Maricopa County refused to furnish provisional ballots to certain voters, on the grounds that they had previously cast a ballot at another polling location earlier in the day.
- 70. Upon information and belief, in many instances the affected voters had, in fact, *not* cast a ballot at another polling location, but rather had voluntarily spoiled their ballot and left the first polling location without obtaining or casting a replacement ballot.
- 71. In any event, any individual whom the e-pollbook has recorded as having already voted is entitled to receive, complete and submit a provisional ballot upon affirming his or her eligibility. See A.R.S. § 16-584.
- 72. By denying these individuals a provisional ballot and failing to tabulate any such valid provisional ballots in the canvass, the Maricopa County Defendants (through their election boards) engaged in "misconduct" within the meaning of A.R.S. § 16-

672(A)(1), acted in excess of their legal authority, failed to discharge a non-discretionary duty prescribed by law, and caused an erroneous count of votes in the election for Arizona Attorney General.

- 73. Upon information and belief, the Maricopa County Defendants' unlawful denial of certain electors' right to cast a provisional ballot was material to, and potentially dispositive of, the outcome of the election for the office of Arizona Attorney General.
- 74. Accordingly, the Plaintiffs are entitled to an order (including, if necessary, a writ of mandamus) requiring the Maricopa County Defendants to afford to all individuals who were refused a provisional ballot a reasonable opportunity to cast in the November 8, 2022 general election a provisional ballot, which must be duly processed and included in the canvass in conformance with applicable law.

COUNT III

Erroneous Count of Votes: Inaccurate Ballot Duplications (A.R.S. §§ 16-621, 16-672(A)(5))

- 75. The Plaintiffs incorporate by reference the foregoing allegations as if fully set forth herein.
- 76. When a submitted ballot is damaged or defective such that it cannot be read by an electronic tabulator, the ballot is transmitted to a Ballot Duplication Board that operates under the auspices of the County Recorder and that transposes the voter's indicated selections to a duplicate ballot, which in turn is electronically tabulated. *See* A.R.S. § 16-621(A); EPM at p. 201.
- 77. Upon information and belief, the counties' Ballot Duplication Boards have incorrectly transcribed a material number of voter selections in the race for Arizona Attorney General in the November 8, 2022 general election, thereby resulting in the unlawful mistabulation of a ballot lawfully cast by a qualified elector.
- 78. Upon information and belief, by not correctly duplicating certain ballots, the County Defendants (through their Ballot Duplication Boards) have caused an erroneous count of votes for the office of Arizona Attorney General. See A.R.S. § 16-672(A)(5).

- 79. Upon information and belief, votes included on improperly duplicated ballots are material to, and potentially dispositive of, the outcome of the election for the office of Arizona Attorney General.
- 80. Accordingly, the Plaintiffs are entitled to an order (including, if necessary, a writ of mandamus) requiring the County Defendants to amend the canvass results for the office of Arizona Attorney General to correct erroneous tabulations associated with the inaccurate duplication of ballots.

COUNT IV

Illegal Votes and Erroneous Count of Votes: Improper Ballot Adjudications (A.R.S. §§ 16-621, 16-672(A)(4), (A)(5))

- 81. The Plaintiffs incorporate by reference the foregoing allegations as if fully set forth herein.
- 82. When a submitted ballot is determined by a tabulator device to contain an apparent over-vote, to be blank, or to include ambiguous markings, the ballot is designated for review by an Electronic Adjudication Board that operates under the auspices of the County Recorder. If the voter's clear intent can be ascertained, the Electronic Adjudication Board must ensure that such intent is appropriately designated on the ballot for tabulation. If the voter's clear intent cannot be determined, no vote is tabulated in the affected race(s) on that ballot. See A.R.S. § 16-621(B); EPM Electronic Adjudication Addendum, supra.
- 83. Upon information and belief, the counties' Electronic Adjudication Boards have incorrectly recorded a material number of voter selections in the race for Arizona Attorney General in the November 8, 2022 general election, thereby resulting in the unlawful mistabulation of a ballot lawfully cast by a qualified elector.
- 84. Upon information and belief, by erroneously tabulating votes that should be disqualified as invalid over-votes, the County Defendants (through their agents) have caused illegal votes to be included in the canvassed returns for the office of Arizona Attorney General. See A.R.S. § 16-672(A)(4).
- 85. Upon information and belief, by erroneously designating or mischaracterizing voters' manifested intent on certain electronically adjudicated ballots, the County

4
5
6
7
8
9

Defendants (through their agents) have caused an erroneous count of votes for the office of Arizona Attorney General. See A.R.S. § 16-672(A)(5).

- 86. Upon information and belief, votes included on improperly adjudicated ballots are material to, and potentially dispositive of, the outcome of the election for the office of Arizona Attorney General.
- 87. Accordingly, the Plaintiffs are entitled to an order (including, if necessary, a writ of mandamus) requiring the County Defendants to amend the canvass results for the office of Arizona Attorney General to correct erroneous tabulations associated with the inaccurate adjudication of ballots.

COUNT V Illegal Votes: Unverified Early Ballots (A.R.S. §§ 16-550(A), 16-672(A)(4))

- 88. The Plaintiffs incorporate by reference the foregoing allegations as if fully set forth herein.
- 89. An early ballot is lawful and eligible for tabulation if—and only if—the signature on the affidavit accompanying the ballot matches the signature featured on the elector's "registration record." A.R.S. § 16-550(A).
- 90. Upon information and belief, a material number of early ballots cast in the November 8, 2022 general election were transmitted in envelopes containing an affidavit signature that the County Recorder or the Recorder's designee determined did not correspond to the signature in the putative voter's "registration record." The County Recorder, however, nevertheless accepted the early ballot for processing and tabulation because the affidavit signature ostensibly matched a signature on an election-related document that was <u>not</u> the voter's "registration record," such as a prior early ballot affidavit or early ballot request form.
- 91. To the extent the Elections Procedures Manual purports to authorize the validation of early ballot affidavit signatures by reference to a signature specimen that is not found in the voter's "registration record," it is contrary to the plain language of A.R.S. § 16-550(A), and hence unenforceable.

- 92. An early ballot that is accompanied by an uncured affidavit signature that does not match the signature contained in the putative voter's registration record is an "illegal vote" within the meaning of A.R.S. § 16-672(A)(4).
- 93. Upon information and belief, the number of tabulated early ballots associated with an uncured affidavit signature that does not match the signature in the corresponding registration record is material to, and potentially dispositive of, the outcome of the election for the office of Arizona Attorney General.
- 94. Accordingly, the Plaintiffs are entitled to an order (including, if necessary, a writ of mandamus) proportionately reducing the tabulated returns of early ballots to exclude early ballots that were accompanied by an uncured affidavit signature that is inconsistent with the signature on file in the putative voter's registration record. See generally Grounds v. Lawe, 67 Ariz. 176, 183–85 (1948).

DEMAND FOR RELIEF

WHEREFORE, the Plaintiffs demand relief in the following forms:

- a. An order requiring the Maricopa County Defendants to process and tabulate all provisional ballots and early ballots submitted by qualified electors who had "checked in" at a voting center but did not cast a regular ballot in the November 8, 2022 general election, and to amend the canvass results for the office of Arizona Attorney General accordingly.
- b. An order requiring the Maricopa County Defendants to afford to all individuals who were refused a provisional ballot a reasonable opportunity to cast in the November 8, 2022 general election a provisional ballot, which will be duly processed and tabulated in conformance with applicable law, and to amend the canvass results for the office of Arizona Attorney General accordingly.
- c. An order requiring the County Defendants to amend the canvass results for the office of Arizona Attorney General to correct erroneous tabulations associated with the inaccurate duplication of ballots.

11
12
13
14
15
16
17
18
19
20
20 21

23

24

25

26

27

28

1

2

3

4

5

6

7

8

9

- d. An order requiring the County Defendants to amend the canvass results for the office of Arizona Attorney General to correct erroneous tabulations associated with the inaccurate adjudication of ballots.
- e. An order proportionately reducing the tabulated returns of early ballots to exclude early ballots that were accompanied by an uncured affidavit signature that is inconsistent with the signature on file in the putative voter's registration record.
- f. An order requiring the Secretary of State to amend the canvass of statewide returns to reflect amendments to county-level canvass results made by one or more of the County Defendants.
- g. An injunction or other order pursuant to A.R.S. §§ 16-650 and 16-676(C) prohibiting the Secretary of State from declaring the Contestee elected to the office of Arizona Attorney General or from issuing to Contestee a certificate of election.
- h. An injunction or other order pursuant to A.R.S. § 16-676(C) nullifying and setting aside any certificate of election issued by the Secretary of State to the Contestee for the office of Arizona Attorney General.
- i. An injunction or other order pursuant to A.R.S. §§ 16-650 and 16-676(C) requiring the Secretary of State to declare Contestant Abraham Hamadeh elected to the office of Arizona Attorney General and to issue to Contestant a certificate of election.
- j. Such other relief as the Court deems necessary, equitable, proper, and just.

DATED this 22nd day of November, 2022.

STATECRAFT PLLC

By:

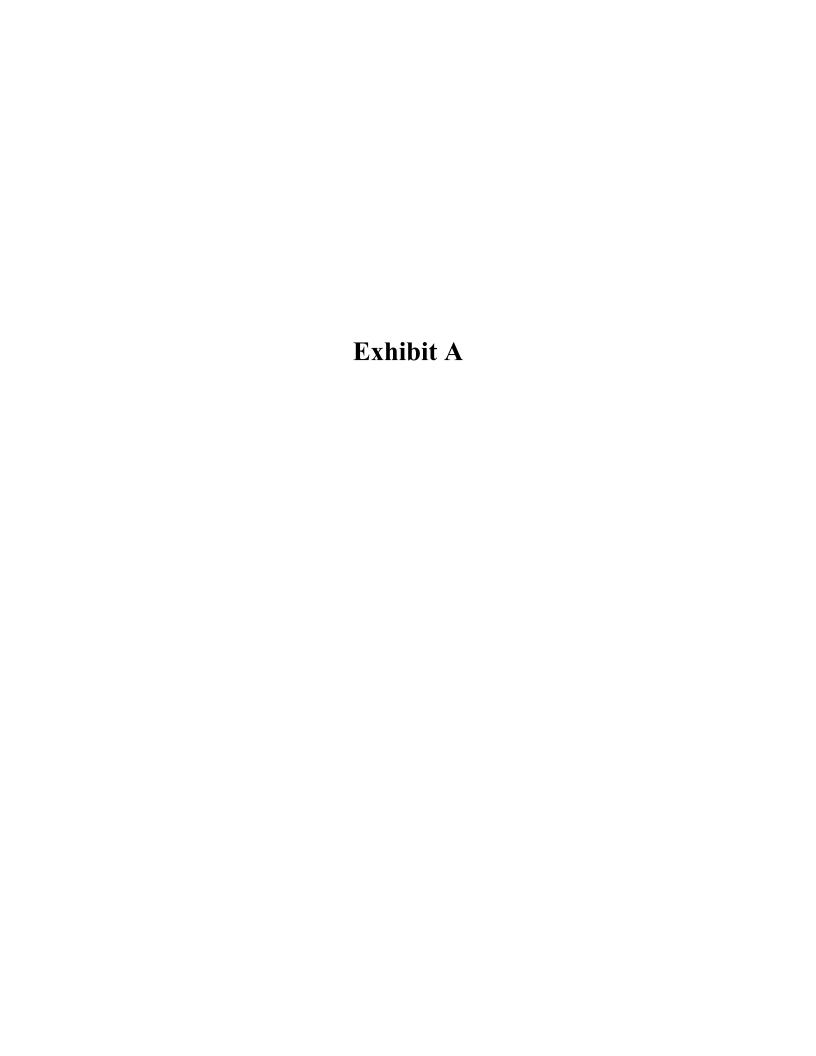
Kory Langhofer Thomas Basile

649 North Fourth Avenue, First Floor


Phoenix, Arizona 85003

Timothy A La Sota, SBN # 020539 TIMOTHY A. LA SOTA, PLC 2198 East Camelback Road, Suite 305 Phoenix, Arizona 85016

Attorneys for Plaintiffs/Contestants



Tweet



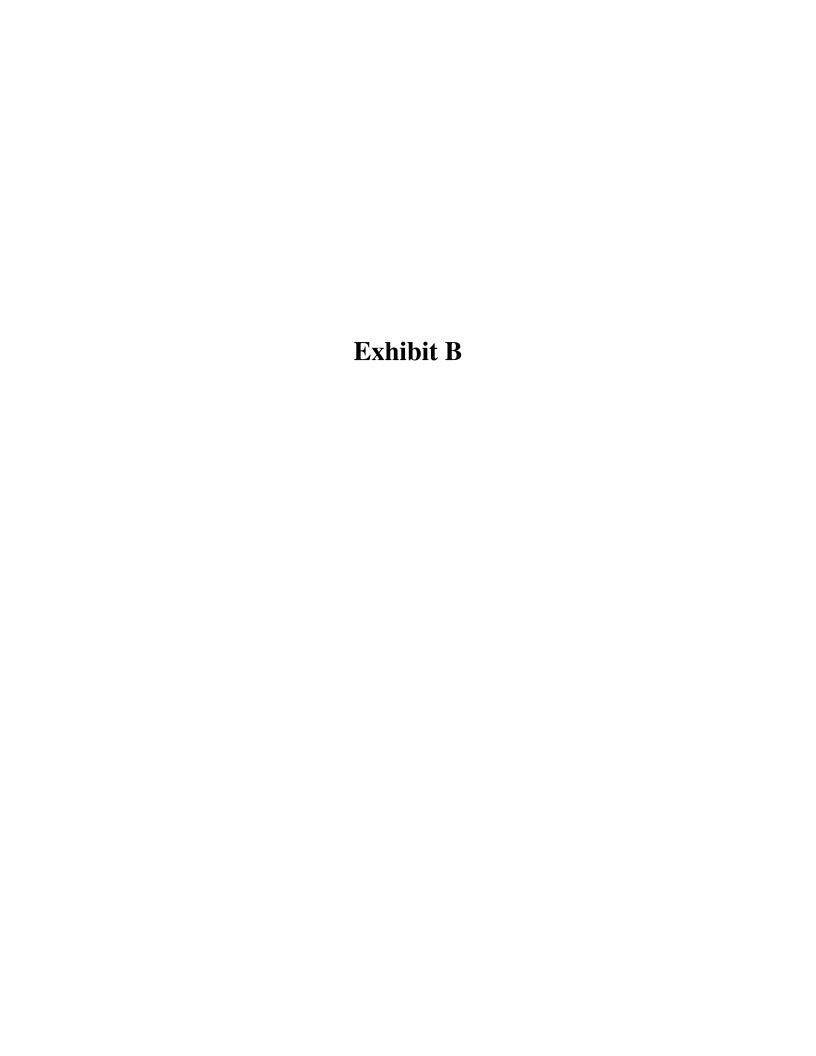


secure slot (door 3) on tabulator 3) go to a nearby vote If you're at a polling place experiencing an issue with a tabulator, you have three options & your vote will be counted in each. 1) stay where you are and wait for tabulator to come online 2) drop your ballot in the center

8:01 AM · Nov 8, 2022 · Twitter for iPhone

443 Retweets 193 Quote Tweets 867 Likes







MARICOPA COUNTY, ARIZONA

Hand Count / Audit Report



Election: GENERAL ELECTION – NOVEMBER 8, 2022

Synopsis:

Pursuant to A.R.S. §16-602(B), Maricopa County conducted the hand count/early ballot audit for the **November 8, 2022 General Election**. 2% of the vote centers (polling places) were counted as required by statute, which amounted to <u>5</u> vote centers (polling places) out of <u>223</u> total vote centers (polling places).

The hand count began on <u>Wednesday, November 9, 2022</u> at <u>6:08 p.m.</u> when the Maricopa County Chairs of the <u>Democratic</u>, <u>Libertarian</u>, and <u>Republican</u> Party met to select the vote centers (polling places), races, and early ballot batches to be audited. All ballots were accounted for in the central counting location before the selection process started. The selection order was chosen by lot, and the <u>Democratic</u> Party was selected to go first, followed by the <u>Libertarian</u> Party and then the <u>Republican</u> Party.

With the draw order established, the specific vote centers (polling places) to be audited were selected with the participating County Party Chairs alternating the various selections. Once the allotted vote centers (polling places) were chosen, the percentage of early ballot audit batches to be audited were drawn (1% of early ballots or 5,000, whichever is less). A total of **26 batches** were selected to be audited to reach the required audit total.

Four (4) contested races were chosen as required by law: 1 Federal race, 1 Statewide race, 1 Legislative race and 1 Statewide Ballot Measure were counted. Specifically, the following list display's the contested races that were audited:

Federal Race – U.S. Representative
Statewide Race – Governor
Statewide Legislative Race - State Representative
Statewide Ballot Measure – Proposition 129

The master precinct and race selection lists are attached for review. The physical hand count started at <u>9:15 a.m.</u> on <u>Saturday, November 12, 2022</u> and was concluded at <u>6:22 p.m.</u> on <u>Saturday, November 12, 2022</u>. The tabulation method used was the stacking method. The audit was conducted by <u>24</u> boards made up of 3 members, of which not more than 2 members were from the same political party. This hand count included votes cast on both the scan and accessible marking devices from the selected vote centers (polling places).

Early Ballot Audit:

The required number of early ballots were audited as per Arizona State Law (1% of early ballots or 5,000, whichever is less). The early ballot audit consisted of $\underline{26}$ batches with at least $\underline{1}$ batch from every machine used for tabulation. Each batch contained approximately $\underline{200}$ early ballots. There was a over $\underline{1.3 \text{ million}}$ early ballots cast in Maricopa County for the November 8, 2022 General Election.

Comments:

Attached are the summary reports which depict the results of the hand count audit for each selected race/measure. The outcome confirmed the accuracy of the tabulation results and was within the variance and designated margin as defined by the Vote Count Verification Committee established by the Secretary of State.

Stephen Richer

Maricopa County Recorder

Reynaldo Valenzuela Jr.

Director of Mail-In Voting & Election Services
Office of Maricopa County Recorder, Stephen Richer

Scott Jarrett

Director of In-Person Voting & Tabulation Maricopa County Elections Department



MARICOPA COUNTY, ARIZONA

Hand Count / Audit Report



Election: GENERAL ELECTION – NOVEMBER 8, 2022

Party Selected to: Draw 1ST DEM Draw 2ND LBT Draw 3RD REP

SECTION A SELECTED VOTE CENTERS - LISTED IN ORDER SELECTED - 5 TOTAL

0082 0116 007

0075 0134

0179

Facility Information:

0075 = Estrella Foothills High School #201 (Fac# 14506)

0082 = Flite Goodyear (Fac# 15705)

0116 = Journey Church (Fac# 15731)

0134 = Maryvale Bridge Methodist Church (Fac# 10074)

0179 = Sevilla Elementary School (Fac# 10432)

SECTION A (Continued) SELECTED EV BATCHES (LISTED IN ORDER SELECTED - 26 TOTAL

49	51	38	20	10	27	8	34	21	25
44	35	28	2	33	12	47	5	19	11
48	29	4	14	36	13				

SECTION B. NUMBER OF RACES TO COUNT PER CATEGORY

RACE CATEGORY	TICK MARK TALLY	NUMBER OF RACES PER CATEGORY	RECEIVED PRECINCT HAND COUNT MARGIN WORKSHEET
1. President	0	0	
2. Statewide Candidate	1	1	
3. Statewide Ballot Measure	1	1	
4. Federal Candidate	1	1	
5. State Legislative	I	I	
Additional Races Needed	0	0	

SECTION C. RACES TO BE COUNTED

	Race To Be Counted	Category of Race
1.	N/A	1. President
2.	GOVERNOR	2. Statewide Candidate
3.	PROPOSITION 129	3. Statewide Ballot Measure
4.	US REPRESENTATIVE	4. Federal Candidate
5.	STATE REPRESENTATIVE	5. State Legislative



MARICOPA COUNTY, ARIZONA

Hand Count / Audit Report



Election: **GENERAL ELECTION – NOVEMBER 8, 2022**

SELECTED RACES

OFFICE TYPE	OFFICE NAME	DRAWN
FEDERAL	US SENATOR	
FEDERAL	US REPRESENTATIVE	X
STATEWIDE	GOVERNOR	X
STATE LEGISLATIVE	STATE SENATOR	
STATE LEGISLATIVE	STATE REPRESENTATIVE	X
STATEWIDE	SECRETARY OF STATE	
STATEWIDE	ATTORNEY GENERAL	
STATEWIDE	STATE TREASURER	
STATEWIDE	SUP. OF PUBLIC INSTR.	
STATEWIDE	CORP COMMISSIONER	
PROPOSITION	PROPOSITION 129	X

MARICOPA COUNTY ELECTIONS DEPARTMENT

AGGREGATE - VOTE CENTER HAND COUNT REPORT - TOTAL FROM ALL PRECINCTS

Total Vote Centers Counted (2%): 5 Total Ballots Cast: 3,269 Date of Election: November 8, 2022

Race Category: FEDERAL CANDIDATE	US REPRESENTATIVE		
Precinct # - Precinct Name	Hand Count Total	Machine Count	Absolute Difference
0075 ESTRELLA FOOTHILLS HIGH SCH	10	10	0
0082 FLITE GOODYEAR	125	125	0
0116 JOURNEY CHURCH	13	13	0
0134 MARYVALE BRIDGE METHODIST CH.	309	309	0
0179 SEVILLA ELEMENTARY SCH.	352	352	0
TOTAL	809	809	0
Aggregated Margin = Absolute D	X 100	Aggregated Margin	
0	809	100	0.000%

^{*}Designated Margin for PRECINCT ballots, in accordance with A.R.S. § 16-602(K)(4): 1.000%

Race Category: STATEWIDE CANDIDATE	Race: GOVERNOR		
Precinct # - Precinct Name	Hand Count Total	Machine Count	Absolute Difference
0075 ESTRELLA FOOTHILLS HIGH SCH	1,081	1,081	0
0082 FLITE GOODYEAR	246	246	0
0116 JOURNEY CHURCH	1,139	1,139	0
0134 MARYVALE BRIDGE METHODIST CH.	366	365 1	
0179 SEVILLA ELEMENTARY SCH.	423	423 0	
TOTAL	3,255	3,254 1	
Aggregated Margin = Absolute D	Aggregated Margin		
1	3,254	100	0.031%

^{*}Designated Margin for PRECINCT ballots, in accordance with A.R.S. § 16-602(K)(4): 1.000%

Race Category: STATE LEGISLATIVE Race			STATE REPRESENTATIVE	
Precinct # - Precinct Name	Precinct Name Hand Count Total Machine Count Absolute Dif			
0075 ESTRELLA FOOTHILLS HIGH SCH	1,168	1,168	0	
0082 FLITE GOODYEAR	111	111	0	
0116 JOURNEY CHURCH	1,867	1,867	0	
0134 MARYVALE BRIDGE METHODIST CH.	28	28	0	
0179 SEVILLA ELEMENTARY SCH.	38	38	0	
TOTAL	3,212	3,212 0		
Aggregated Margin = Absolute D	Aggregated Margin			
0	3,212	100	0.000%	

^{*}Designated Margin for PRECINCT ballots, in accordance with A.R.S. § 16-602(K)(4): 1.000%

Race Category: STATEWIDE BALLOT MEAS	URE	Race: PROPOSITION 129	
Precinct # - Precinct Name	recinct # - Precinct Name Hand Count Total Machine Count		Absolute Difference
0075 ESTRELLA FOOTHILLS HIGH SCH	952	952	0
0082 FLITE GOODYEAR	210	210	0
0116 JOURNEY CHURCH	1,044	1,044	0
0134 MARYVALE BRIDGE METHODIST CH.	319	319	0
0179 SEVILLA ELEMENTARY SCH.	346	346	0
TOTAL	2,871	2,871	0
Aggregated Margin = Absolute D	Aggregated Margin		
0	2,871	100 0.000%	

^{*}Designated Margin for PRECINCT ballots, in accordance with A.R.S. § 16-602(K)(4): 1.000%

MARICOPA COUNTY ELECTIONS DEPARTMENT

AGGREGATE - EARLY BALLOT AUDIT HAND COUNT REPORT - TOTAL FROM ALL BATCHES

Total # of Batches: 26 # of Ballots from ALL Batches: 5,170 Date of Election: November 8, 2022

or Bateries:		itorcinaci o, zozz	
Category: FEDERAL CANDIDATE		Race:	US REPRESENTATIVE
Early Voting Batch #	Hand Count Total	Machine Count	Absolute Difference
49	190	190	0
51	158	158	0
38	170	170	0
20	145	145	0
10	138	138	0
27	26	26	0
8	168	168	0
34	88	88	0
21	169	169	0
25	78	78	0
44	142	142	0
35	80	80	0
28	192	192	0
2	116	116	0
33	163	163	0
12	157	157	0
47	156	156	0
5	137	137	0
19	108	108	0
11	171	171	0
48	139	139	0
29	121	121	0
4	95	95	0
14	132	132	0
36	101	101	0
13	172	172	0
TOTAL	3,512	3,512	0
	lute Difference ÷ Machine Count		Aggregated Margin
0	3,512	100	0.000%

^{*}Designated Margin for EARLY VOTING ballots, in accordance with A.R.S. § 16-602(K)(4): 1.000%

AGGREGATE - EARLY BALLOT AUDIT HAND COUNT REPORT - TOTAL FROM **ALL BATCHES**

Total # of Batches: 26 # of Ballots from ALL Batches: 5,170 Date of Election: November 8, 2022

T# OF BATCHES: 20 # OF BAILOTS FROM ALL BATCHES: 3,170		Back of Election. NOVEILIBET 8, 2022		
Category: STATEWIDE CANDIDATE		Race: GOVERNOR		
Early Voting Batch #	Hand Count Total	Machine Count	Absolute Difference	
49	193	193	0	
51	196	196	0	
38	197	197	0	
20	199	199	0	
10	198	198	0	
27	198	198	0	
8	198	198	0	
34	198	198	0	
21	195	195	0	
25	200	200	0	
44	195	195	0	
35	195	195	0	
28	197	197	0	
2	197	197	0	
33	200	200	0	
12	192	192	0	
47	193	193	0	
5	196	196	0	
19	197	197	0	
11	199	199	0	
48	194	194	0	
29	198	198	0	
4	197	198	1	
14	195	195	0	
36	191	191	0	
13	192	192		
TOTAL	5,100	5,101	1	
Aggregated Margin = Absolute	Difference ÷ Machine Count	X 100	Aggregated Margin	
1	5.101	100	0.020%	

*Designated Margin for EARLY VOTING ballots, in accordance with A.R.S. § 16-602(K)(4): 1.000%

MARICOPA COUNTY ELECTIONS DEPARTMENT

AGGREGATE - EARLY BALLOT AUDIT HAND COUNT REPORT - TOTAL FROM ALL BATCHES

Total # of Batches: 26 # of Ballots from ALL Batches: 5,170 Date of Election: November 8, 2022

of Batches:		•	to terriber o, Loll
Category: STATE LEGISLATIVE		Race: S	STATE REPRESENTATIVE
Early Voting Batch #	Hand Count Total	Machine Count	Absolute Difference
49	196	196	0
51	178	178	0
38	216	216	0
20	220	220	0
10	269	269	0
27	260	260	0
8	180	180	0
34	286	286	0
21	224	224	0
25	227	227	0
44	271	271	0
35	262	262	0
28	137	137	0
2	238	238	0
33	245	245	0
12	223	223	0
47	236	236	0
5	177	177	0
19	283	283	0
11	173	173	0
48	278	278	0
29	192	192	0
4	256	256	0
14	289	289	0
36	248	248	0
13	272	272	0
TOTAL	6,036	6,036	0
Aggregated Margin = Absol	ute Difference ÷ Machine Count		Aggregated Margin
0	6,036	100	0.000%

^{*}Designated Margin for EARLY VOTING ballots, in accordance with A.R.S. § 16-602(K)(4): 1.000%

AGGREGATE - EARLY BALLOT AUDIT HAND COUNT REPORT - TOTAL FROM **ALL BATCHES**

Total # of Batches: 26 # of Ballots from ALL Batches: 5,170 Date of Election: November 8, 2022

gory: STATEWIDE BALLOT N	IEASURE	Race: PROPOSITION 129	
Early Voting Batch #	Hand Count Total	Machine Count	Absolute Difference
49	171	171	0
51	169	169 176	0
38	176		0
20	176	176	0
10	185	185	0
27	181	181	0
8	185	185	0
34	187	187	0
21	183	183	0
25	181	181	0
44	181	181	0
35	195	195	0
28	184	184	0
2	180	180	0
33	185	185	0
12	176	176	0
47	175	175	0
5	175	175	0
19	188	188	0
11	176	176	0
48	176	176	0
29	185	185	0
4	188	188	0
14	183	183	0
36	185	185	0
13	185	185	0
TOTAL	4,711	4,711	0
Aggregated Margin = Abso	lute Difference ÷ Machine Count	X 100	Aggregated Margin
0	4.711	100	0.000%

*Designated Margin for EARLY VOTING ballots, in accordance with A.R.S. § 16-602(K)(4): 1.000%

Comments: If a discrepancy occurred, the reason will be notated and described in each of the detailed Precinct and/or EV Batch reports for the given race or measure.

	CUMULATIVE AGGREGATED MARGINS - BY TYPE				
	Hand Count Total	Machine Count	Absolute Difference	Aggregated Margin	
VOTE CENTERS	10,147	10,146	1	0.010%	
EV'S	19,359	19,360	1	0.005%	
Aggregated Margin = Absolute Difference ÷ Machine Count X 100					

THE "VOTE CENTER SPECIFIC" HAND COUNT REPORTS

AND

"EARLY BALLOT BATCH SPECIFIC" HAND COUNT REPORTS

FOLLOW THIS SUMMARY

THE FOLLOWING WORKSHEETS ARE THE SUPPORTING AND DETAILED COUNTS THAT WERE USED TO DERIVE THE ABOVE SUMMARIES AND DESIGNATED MARGIN PERCENTAGES.

If any variances occur, the specific Vote Center or Early Ballot Hand Count Reports that follow would indicate the reasons for these variances in the "Comments" section for the affected "Race Category". Those variances are noted as part of the designated margin calculation when "Intent" or "Machine Error" is deemed to have occurred based on the Board's audit.

For those variances noted as "Intent" errors, those reflect votes that were unreadable by the machine but were determined by the boards to be votes for a given candidate or issue based on the board determining the "intent" of the voter. As an example, ballots where the voter circled the candidate's name instead of filling in the oval for the given candidate (as instructed) OR where the voter marked the oval but did not fill in the oval sufficiently enough such as placing an "X" or using a checkmark instead of filling in the oval. The machine is faulted for this as an error despite it not actually being a machine read error. This "intent" occurrence is included as a machine error variance and is part of the designated margin calculation.

For any marks not read by the machine because they were too light or the board upon their review deemed the machine count to be in error, those would be listed as "machine errors" and those totals would be part of the designated margin calculations, if existing. All variances, if any, are noted in the final result reports that follow.

VOTE CENTER HAND COUNT REPORT - **OPTICAL SCAN BALLOTS**

Site: 0075 ESTRELLA FOOTHILLS HIGH SCH Ballots Cast: 1.086 Date of Election: November 8, 2022 Race: US REPRESENTATIVE Race Category: FEDERAL CANDID **Absolute Difference** Candidate's Hand Count Total **Machine Total SCHWEIKERT, DAVID - DIST 1 HODGE, JEVIN D. - DIST 1** CRANE, ELI - DIST 2 O'HALLERAN, TOM - DIST 2 **ZINK, JEFF NELSON - DIST 3 GALLEGO, RUBEN - DIST 3 COOPER, KELLY - DIST 4** STANTON, GREG - DIST 4 BIGGS, ANDY - DIST 5 **RAMOS, JAVIER GARCIA - DIST 5 SMITH, CLINT WILLIAM - DIST 5** POZZOLO, LUIS - DIST 7 n **GRIJALVA, RAUL - DIST 7** TOTAL Comments for why a discrepancy occurred Race Category: STATEWIDE CANDIDATE Race: GOVERNOR Candidate's Hand Count Total Machine Total **Absolute Difference** LAKE, KARI HOBBS, KATIE **TOTAL** 1,081 1,081 Comments for why a discrepancy occurred: Race: STATE REPRESENTATIVE Race Category: STATE LI **Absolute Difference** Candidate's Hand Count Total **Machine Total LAMAR, CHRISTIAN - DIST 2** WILMETH, JUSTIN - DIST 2 **SCHWIEBERT, JUDY - DIST 2 GRESS, MATT - DIST 4** SYMS, MARIA - DIST 4 **TERECH, LAURA - DIST 4** TREADWELL, JENNIFER "JENN" - DIST 5 **LONGDON, JENNIFER - DIST 5** SHAH, AMISH - DIST 5 **DARROW, CADEN - DIST 8 LOUGHRIGE, BILL - DIST 8 HERNANDEZ, MELODY - DIST 8 SALMAN, ATHENA - DIST 8** MENDOZA, MARY ANN - DIST 9 PEARCE, KATHY - DIST 9 **AUSTIN, LORENA - DIST 9 BLATTMAN, SETH - DIST 9** O **HEAP, JUSTIN - DIST 10** PARKER, BARBARA ROWLEY - DIST 10 **HUNTER, HELEN - DIST 10** PENA M., TATIANA - DIST 11 **DE LOS SANTOS, OSCAR - DIST 11** O **QUINONEZ, MARCELINO - DIST 11** CHASTON, JAMES "JIM" - DIST 12 **ROE, TERRY - DIST 12** CONTRERAS, PATRICIA "PATTY" - DIST 12 TRAVERS, ANASTASIA "STACEY" - DIST 12 O HARRIS, LIZ - DIST 13 WILLOUGHBY, JULIE - DIST 13 **PAWLIK, JENNIFER - DIST 13 GRANTHAM, TRAVIS - DIST 14 HENDRIX, LAURIN - DIST 14** O **REESE, BRANDY - DIST 14 HUDELSON, ROB - DIST 16 MARTINEZ, TERESA - DIST 16 SEAMAN, KEITH - DIST 16** PENA, MICHELE - DIST 23 LUGO, JESUS JR. - DIST 23 **SANDOVAL, MARIANA - DIST 23 PAYNE, KEVIN - DIST 27** TOMA, BEN - DIST 27 **KISSINGER, DON - DIST 27 LIVINGSTON, DAVID - DIST 28 PINGERELLI, BEVERLY - DIST 28 HOLBROOK. STEPHANIE BLAIR - DIST 28 MONTENEGRO, STEVE - DIST 29 SMITH. AUSTIN - DIST 29 PODEYN, SCOTT - DIST 29** 1,168 TOTAL 1.168 Comments for why a discrepancy occurred: Race: PROPOSITION 129 Race Category: STATEWIDE BALLOT M **Absolute Difference Candidate's Hand Count Total** Machine Total **PROP 129 - YES PROP 129 - NO** TOTAL Comments for why a discrepancy occurred:

VOTE CENTER HAND COUNT REPORT - **OPTICAL SCAN BALLOTS**

Ballots Cast: Site: 0082 FLITE GOODYEAR Date of Election: November 8, 2022 Race: US REPRESENTATIVE Race Category: FEDERAL CANDIDATE **Absolute Difference** Candidate's Hand Count Total **Machine Total** SCHWEIKERT, DAVID - DIST 1 **HODGE, JEVIN D. - DIST 1** CRANE, ELI - DIST 2 O'HALLERAN, TOM - DIST 2 **ZINK, JEFF NELSON - DIST 3 GALLEGO, RUBEN - DIST 3 COOPER, KELLY - DIST 4** STANTON, GREG - DIST 4 BIGGS, ANDY - DIST 5 **RAMOS, JAVIER GARCIA - DIST 5 SMITH, CLINT WILLIAM - DIST 5** POZZOLO, LUIS - DIST 7 n **GRIJALVA, RAUL - DIST 7** TOTAL Comments for why a discrepancy occurred Race Category: STATEWIDE CANDIDATE Race: GOVERNOR Candidate's Hand Count Total Machine Total **Absolute Difference** LAKE, KARI HOBBS, KATIE **TOTAL** Comments for why a discrepancy occurred: Race: STATE REPRESENTATIVE Race Category: STATE LI **Absolute Difference** Candidate's Hand Count Total **Machine Total LAMAR, CHRISTIAN - DIST 2** WILMETH, JUSTIN - DIST 2 **SCHWIEBERT, JUDY - DIST 2 GRESS, MATT - DIST 4** SYMS, MARIA - DIST 4 **TERECH, LAURA - DIST 4** TREADWELL, JENNIFER "JENN" - DIST 5 **LONGDON, JENNIFER - DIST 5** SHAH, AMISH - DIST 5 **DARROW, CADEN - DIST 8 LOUGHRIGE, BILL - DIST 8 HERNANDEZ, MELODY - DIST 8 SALMAN, ATHENA - DIST 8** MENDOZA, MARY ANN - DIST 9 PEARCE, KATHY - DIST 9 **AUSTIN, LORENA - DIST 9 BLATTMAN, SETH - DIST 9 HEAP, JUSTIN - DIST 10** PARKER, BARBARA ROWLEY - DIST 10 **HUNTER, HELEN - DIST 10** PENA M., TATIANA - DIST 11 **DE LOS SANTOS, OSCAR - DIST 11** O **QUINONEZ, MARCELINO - DIST 11** CHASTON, JAMES "JIM" - DIST 12 **ROE, TERRY - DIST 12** CONTRERAS, PATRICIA "PATTY" - DIST 12 TRAVERS, ANASTASIA "STACEY" - DIST 12 O HARRIS, LIZ - DIST 13 WILLOUGHBY, JULIE - DIST 13 **PAWLIK, JENNIFER - DIST 13 GRANTHAM, TRAVIS - DIST 14 HENDRIX, LAURIN - DIST 14** O **REESE, BRANDY - DIST 14 HUDELSON, ROB - DIST 16 MARTINEZ, TERESA - DIST 16 SEAMAN, KEITH - DIST 16** PENA, MICHELE - DIST 23 LUGO, JESUS JR. - DIST 23 **SANDOVAL, MARIANA - DIST 23 PAYNE, KEVIN - DIST 27** TOMA, BEN - DIST 27 **KISSINGER, DON - DIST 27 LIVINGSTON, DAVID - DIST 28 PINGERELLI, BEVERLY - DIST 28 HOLBROOK. STEPHANIE BLAIR - DIST 28 MONTENEGRO, STEVE - DIST 29 SMITH. AUSTIN - DIST 29 PODEYN, SCOTT - DIST 29** TOTAL Comments for why a discrepancy occurred: Race: PROPOSITION 129 Race Category: STATEWIDE BALLOT M Candidate's Hand Count Total **Absolute Difference** Machine Total **PROP 129 - YES PROP 129 - NO** TOTAL Comments for why a discrepancy occurred:

VOTE CENTER HAND COUNT REPORT - **OPTICAL SCAN BALLOTS**

Site: 0116 JOURNEY CHURCH **Ballots Cast:** 1.142 Date of Election: November 8, 2022 Race: US REPRESENTATIVE Race Category: FEDERAL CANDIDATI **Absolute Difference** Candidate's Hand Count Total **Machine Total** SCHWEIKERT, DAVID - DIST 1 **HODGE, JEVIN D. - DIST 1** CRANE, ELI - DIST 2 O'HALLERAN, TOM - DIST 2 **ZINK, JEFF NELSON - DIST 3 GALLEGO, RUBEN - DIST 3 COOPER, KELLY - DIST 4** STANTON, GREG - DIST 4 BIGGS, ANDY - DIST 5 **RAMOS, JAVIER GARCIA - DIST 5 SMITH, CLINT WILLIAM - DIST 5** POZZOLO, LUIS - DIST 7 n **GRIJALVA, RAUL - DIST 7** TOTAL Comments for why a discrepancy occurred Race Category: STATEWIDE CANDIDATE Race: GOVERNOR Candidate's Hand Count Total Machine Total **Absolute Difference** LAKE, KARI HOBBS, KATIE **TOTAL** 1,139 1,139 Comments for why a discrepancy occurred: Race: STATE REPRESENTATIVE Race Category: STATE LI **Absolute Difference** Candidate's Hand Count Total **Machine Total LAMAR, CHRISTIAN - DIST 2** WILMETH, JUSTIN - DIST 2 **SCHWIEBERT, JUDY - DIST 2 GRESS, MATT - DIST 4** SYMS, MARIA - DIST 4 **TERECH, LAURA - DIST 4** TREADWELL, JENNIFER "JENN" - DIST 5 **LONGDON, JENNIFER - DIST 5** SHAH, AMISH - DIST 5 **DARROW, CADEN - DIST 8 LOUGHRIGE, BILL - DIST 8 HERNANDEZ, MELODY - DIST 8 SALMAN, ATHENA - DIST 8** MENDOZA, MARY ANN - DIST 9 PEARCE, KATHY - DIST 9 **AUSTIN, LORENA - DIST 9 BLATTMAN, SETH - DIST 9 HEAP, JUSTIN - DIST 10** PARKER, BARBARA ROWLEY - DIST 10 **HUNTER, HELEN - DIST 10** PENA M., TATIANA - DIST 11 **DE LOS SANTOS, OSCAR - DIST 11** O **QUINONEZ, MARCELINO - DIST 11** CHASTON, JAMES "JIM" - DIST 12 **ROE, TERRY - DIST 12** CONTRERAS, PATRICIA "PATTY" - DIST 12 TRAVERS, ANASTASIA "STACEY" - DIST 12 O O HARRIS, LIZ - DIST 13 WILLOUGHBY, JULIE - DIST 13 **PAWLIK, JENNIFER - DIST 13 GRANTHAM, TRAVIS - DIST 14 HENDRIX, LAURIN - DIST 14** O O **REESE, BRANDY - DIST 14 HUDELSON, ROB - DIST 16 MARTINEZ, TERESA - DIST 16** n **SEAMAN, KEITH - DIST 16** PENA, MICHELE - DIST 23 LUGO, JESUS JR. - DIST 23 **SANDOVAL, MARIANA - DIST 23 PAYNE, KEVIN - DIST 27** TOMA, BEN - DIST 27 **KISSINGER, DON - DIST 27 LIVINGSTON, DAVID - DIST 28 PINGERELLI, BEVERLY - DIST 28 HOLBROOK. STEPHANIE BLAIR - DIST 28 MONTENEGRO, STEVE - DIST 29 SMITH. AUSTIN - DIST 29 PODEYN, SCOTT - DIST 29** TOTAL 1,867 1.867 Comments for why a discrepancy occurred: Race: PROPOSITION 129 Race Category: STATEWIDE BALLOT M **Candidate's Hand Count Total Absolute Difference** Machine Total **PROP 129 - YES PROP 129 - NO** TOTAL 1.044 1.044 Comments for why a discrepancy occurred:

VOTE CENTER HAND COUNT REPORT - **OPTICAL SCAN BALLOTS** Site: 0134 MARYVALE BRIDGE METHODIST CH. Ballots Cast: Date of Election: November 8, 2022 Race: US REPRESENTATIVE Race Category: FEDERAL CANDID **Absolute Difference** Candidate's Hand Count Total **Machine Total SCHWEIKERT, DAVID - DIST 1 HODGE, JEVIN D. - DIST 1** CRANE, ELI - DIST 2 O'HALLERAN, TOM - DIST 2 **ZINK, JEFF NELSON - DIST 3 GALLEGO, RUBEN - DIST 3 COOPER, KELLY - DIST 4** STANTON, GREG - DIST 4 BIGGS, ANDY - DIST 5 **RAMOS, JAVIER GARCIA - DIST 5 SMITH, CLINT WILLIAM - DIST 5** POZZOLO, LUIS - DIST 7 n **GRIJALVA, RAUL - DIST 7** TOTAL Comments for why a discrepancy occurred Race Category: STATEWIDE CANDIDATE Race: GOVERNOR Candidate's Hand Count Total Machine Total **Absolute Difference** LAKE, KARI HOBBS, KATIE **TOTAL** Comments for why a discrepancy occurred: One ballot more per hand count board and deemed as an unread vote for HOBBS Race: STATE REPRESENTATIVE **Absolute Difference** Candidate's Hand Count Total **Machine Total LAMAR, CHRISTIAN - DIST 2 WILMETH, JUSTIN - DIST 2 SCHWIEBERT, JUDY - DIST 2 GRESS, MATT - DIST 4** SYMS, MARIA - DIST 4 **TERECH, LAURA - DIST 4** TREADWELL, JENNIFER "JENN" - DIST 5 **LONGDON, JENNIFER - DIST 5** SHAH, AMISH - DIST 5 **DARROW, CADEN - DIST 8 LOUGHRIGE, BILL - DIST 8 HERNANDEZ, MELODY - DIST 8 SALMAN, ATHENA - DIST 8** MENDOZA, MARY ANN - DIST 9 PEARCE, KATHY - DIST 9 **AUSTIN, LORENA - DIST 9 BLATTMAN, SETH - DIST 9** O **HEAP, JUSTIN - DIST 10** PARKER, BARBARA ROWLEY - DIST 10 **HUNTER, HELEN - DIST 10** PENA M., TATIANA - DIST 11 **DE LOS SANTOS, OSCAR - DIST 11** O **QUINONEZ, MARCELINO - DIST 11** CHASTON, JAMES "JIM" - DIST 12 **ROE, TERRY - DIST 12** CONTRERAS, PATRICIA "PATTY" - DIST 12 TRAVERS, ANASTASIA "STACEY" - DIST 12 O HARRIS, LIZ - DIST 13 WILLOUGHBY, JULIE - DIST 13 **PAWLIK, JENNIFER - DIST 13 GRANTHAM, TRAVIS - DIST 14 HENDRIX, LAURIN - DIST 14 REESE, BRANDY - DIST 14 HUDELSON, ROB - DIST 16 MARTINEZ, TERESA - DIST 16** n **SEAMAN, KEITH - DIST 16** PENA, MICHELE - DIST 23 LUGO, JESUS JR. - DIST 23 **SANDOVAL, MARIANA - DIST 23 PAYNE, KEVIN - DIST 27** TOMA, BEN - DIST 27 **KISSINGER. DON - DIST 27 LIVINGSTON, DAVID - DIST 28 PINGERELLI, BEVERLY - DIST 28 HOLBROOK. STEPHANIE BLAIR - DIST 28 MONTENEGRO, STEVE - DIST 29 SMITH. AUSTIN - DIST 29 PODEYN, SCOTT - DIST 29** TOTAL Comments for why a discrepancy occurred: Race: PROPOSITION 129 Race Category: STATEWIDE BALLOT M **Absolute Difference** Candidate's Hand Count Total Machine Total **PROP 129 - YES PROP 129 - NO** TOTAL Comments for why a discrepancy occurred:

VOTE CENTER HAND COUNT REPORT - **OPTICAL SCAN BALLOTS**

Site: 0179 SEVILLA ELEMENTARY SCH **Ballots Cast:** Date of Election: November 8, 2022 Race: US REPRESENTATIVE Race Category: FEDERAL CANDIDATE **Absolute Difference** Candidate's Hand Count Total **Machine Total** SCHWEIKERT, DAVID - DIST 1 **HODGE, JEVIN D. - DIST 1** CRANE, ELI - DIST 2 O'HALLERAN, TOM - DIST 2 **ZINK, JEFF NELSON - DIST 3 GALLEGO, RUBEN - DIST 3 COOPER, KELLY - DIST 4** STANTON, GREG - DIST 4 BIGGS, ANDY - DIST 5 **RAMOS, JAVIER GARCIA - DIST 5 SMITH, CLINT WILLIAM - DIST 5** POZZOLO, LUIS - DIST 7 n n n **GRIJALVA, RAUL - DIST 7** TOTAL Comments for why a discrepancy occurred Race Category: STATEWIDE CANDIDATE Race: GOVERNOR Candidate's Hand Count Total Machine Total **Absolute Difference** LAKE, KARI HOBBS, KATIE **TOTAL** Comments for why a discrepancy occurred: Race: STATE REPRESENTATIVE Race Category: STATE LI **Absolute Difference** Candidate's Hand Count Total **Machine Total LAMAR, CHRISTIAN - DIST 2** WILMETH, JUSTIN - DIST 2 **SCHWIEBERT, JUDY - DIST 2 GRESS, MATT - DIST 4** SYMS, MARIA - DIST 4 **TERECH, LAURA - DIST 4** TREADWELL, JENNIFER "JENN" - DIST 5 **LONGDON, JENNIFER - DIST 5** SHAH, AMISH - DIST 5 **DARROW, CADEN - DIST 8 LOUGHRIGE, BILL - DIST 8 HERNANDEZ, MELODY - DIST 8 SALMAN, ATHENA - DIST 8** MENDOZA, MARY ANN - DIST 9 PEARCE, KATHY - DIST 9 **AUSTIN, LORENA - DIST 9 BLATTMAN, SETH - DIST 9** O **HEAP, JUSTIN - DIST 10** PARKER, BARBARA ROWLEY - DIST 10 **HUNTER, HELEN - DIST 10** PENA M., TATIANA - DIST 11 **DE LOS SANTOS, OSCAR - DIST 11** O **QUINONEZ, MARCELINO - DIST 11** CHASTON, JAMES "JIM" - DIST 12 **ROE, TERRY - DIST 12** CONTRERAS, PATRICIA "PATTY" - DIST 12 TRAVERS, ANASTASIA "STACEY" - DIST 12 O HARRIS, LIZ - DIST 13 WILLOUGHBY, JULIE - DIST 13 **PAWLIK, JENNIFER - DIST 13 GRANTHAM, TRAVIS - DIST 14 HENDRIX, LAURIN - DIST 14 REESE, BRANDY - DIST 14 HUDELSON, ROB - DIST 16 MARTINEZ, TERESA - DIST 16** n **SEAMAN, KEITH - DIST 16** PENA, MICHELE - DIST 23 LUGO, JESUS JR. - DIST 23 **SANDOVAL, MARIANA - DIST 23 PAYNE, KEVIN - DIST 27** TOMA, BEN - DIST 27 **KISSINGER, DON - DIST 27 LIVINGSTON, DAVID - DIST 28 PINGERELLI, BEVERLY - DIST 28 HOLBROOK. STEPHANIE BLAIR - DIST 28 MONTENEGRO, STEVE - DIST 29 SMITH. AUSTIN - DIST 29 PODEYN, SCOTT - DIST 29** n TOTAL Comments for why a discrepancy occurred: Race: PROPOSITION 129 Race Category: STATEWIDE BALLOT M Candidate's Hand Count Total **Absolute Difference** Machine Total **PROP 129 - YES PROP 129 - NO** TOTAL Comments for why a discrepancy occurred:

EV Batch# **49** #per Batch: **200** Date of Election: **November 8, 2022**

Race Category: FEDERAL CANDIDATE	Race:	US REPRESENTAT	IVE
Candidate's	Hand Count Total		Absolute Difference
SCHWEIKERT, DAVID - DIST 1	. 30	30	0
HODGE, JEVIN D DIST 1		30	0
CRANE, ELI - DIST 2		0	0
O'HALLERAN, TOM - DIST 2		0	0
ZINK, JEFF NELSON - DIST 3		<u> </u>	0
GALLEGO, RUBEN - DIST 3 COOPER, KELLY - DIST 4		7	0
STANTON, GREG - DIST 4		3	0
BIGGS, ANDY - DIST 5		48	0
RAMOS, JAVIER GARCIA - DIST 5		53	0
SMITH, CLINT WILLIAM - DIST 5		14	0
POZZOLO, LUIS - DIST 7		0	0
GRIJALVA, RAUL - DIST 7	0	0	0
TOTAL	. 190	190	0
Comments for why a discrepancy occurred:			
Race Category: STATEWIDE CANDIDATE		GOVERNOR	
	Hand Count Total	Machine Total	Absolute Difference
LAKE, KAR		85	0
HOBBS, KATIE		108	0
TOTAL	. 193	193	0
Comments for why a discrepancy occurred: Race Category: STATE LEGISLATIVE	Paga	STATE REPRESEN	TATIVE
	Hand Count Total		Absolute Difference
LAMAR, CHRISTIAN - DIST 2		0	0
WILMETH, JUSTIN - DIST 2		0	0
SCHWIEBERT, JUDY - DIST 2		0	0
GRESS, MATT - DIST 4		5	0
SYMS, MARIA - DIST 4		5	0
TERECH, LAURA - DIST 4	6	6	0
TREADWELL, JENNIFER "JENN" - DIST 5	0	0	0
LONGDON, JENNIFER - DIST 5		2	0
SHAH, AMISH - DIST 5		2	0
DARROW, CADEN - DIST 8		0	0
LOUGHRIGE, BILL - DIST 8		0	0
HERNANDEZ, MELODY - DIST 8		1	0
SALMAN, ATHENA - DIST 8		0	0
MENDOZA, MARY ANN - DIST 9		3	0
PEARCE, KATHY - DIST 9		4	0
AUSTIN, LORENA - DIST S		0	0
BLATTMAN, SETH - DIST 9 HEAP, JUSTIN - DIST 10		0	0
PARKER, BARBARA ROWLEY - DIST 10		0	0
HUNTER, HELEN - DIST 10		2	0
PENA M., TATIANA - DIST 11		0	0
DE LOS SANTOS, OSCAR - DIST 11		0	0
QUINONEZ, MARCELINO - DIST 11		0	0
CHASTON, JAMES "JIM" - DIST 12		3	0
ROE, TERRY - DIST 12	3	3	0
CONTRERAS, PATRICIA "PATTY" - DIST 12	1	1	0
TRAVERS, ANASTASIA "STACEY" - DIST 12		1	0
HARRIS, LIZ - DIST 13		31	0
WILLOUGHBY, JULIE - DIST 13		26	0
PAWLIK, JENNIFER - DIST 13		33	0
GRANTHAM, TRAVIS - DIST 14		24	0
HENDRIX, LAURIN - DIST 14		18	0
REESE, BRANDY - DIST 14		25 0	0
HUDELSON, ROB - DIST 16 MARTINEZ, TERESA - DIST 16		0	0
SEAMAN, KEITH - DIST 16		0	0
PENA, MICHELE - DIST 23		0	0
LUGO, JESUS JR DIST 23		0	0
SANDOVAL, MARIANA - DIST 23		0	0
PAYNE, KEVIN - DIST 27		0	0
TOMA, BEN - DIST 27		0	0
KISSINGER, DON - DIST 27		1	0
LIVINGSTON, DAVID - DIST 28		0	0
PINGERELLI, BEVERLY - DIST 28		0	0
HOLBROOK, STEPHANIE BLAIR - DIST 28		0	0
MONTENEGRO, STEVE - DIST 29		0	0
SMITH, AUSTIN - DIST 29		0	0
PODEYN, SCOTT - DIST 29		0	0
TOTAL	. 196	196	0
Comments for why a discrepancy occurred:	D = x +	DDODOCITION 43	n
		PROPOSITION 12	
Race Category: STATEWIDE BALLOT MEASURE		i iviacnine i otal	Absolute Difference
Candidate's	•		
Candidate's PROP 129 - YES	98	98	0
Candidate's	98 73		

EV Batch# **51** #per Batch: **198** Date of Election: **November 8, 2022**

EV Batch# 51 #per Bat	tch:			November 8, 2022
Race Category: FEDERAL CANDIDATE			US REPRESENTAT	
		Hand Count Total		Absolute Difference
SCHWEIKERT, DAVID - DIS		41	41	0
HODGE, JEVIN D DIS		33	33	0
CRANE, ELI - DI		0	0	0
O'HALLERAN, TOM - DIS		0	0	0
ZINK, JEFF NELSON - DIS		1	1	0
GALLEGO, RUBEN - DIS	ST 3	5	5	0
COOPER, KELLY - DIS	ST 4	12	12	0
STANTON, GREG - DIS	ST 4	13	13	0
BIGGS, ANDY - DIS	ST 5	34	34	0
RAMOS, JAVIER GARCIA - DIS	ST 5	14	14	0
SMITH, CLINT WILLIAM - DIS	ST 5	3	3	0
POZZOLO, LUIS - DIS		1	1	0
GRIJALVA, RAUL - DIS		1	1	0
TOT		158	158	0
Comments for why a discrepancy occurred:				-
Race Category: STATEWIDE CANDIDATE		Race:	GOVERNOR	
	te's	Hand Count Total	Machine Total	Absolute Difference
LAKE, K		105	105	0
HOBBS, KA		91	91	0
TOT		196	196	0
comments for why a discrepancy occurred:	IAL	130	190	U
		Dage	STATE REPRESEN	TATI\/F
Race Category: STATE LEGISLATIVE	to's	Hand Count Total		Absolute Difference
LAMAR, CHRISTIAN - DIS		0	0	0
WILMETH, JUSTIN - DIS		0	0	0
SCHWIEBERT, JUDY - DIS		0	0	0
GRESS, MATT - DIS		16	16	0
SYMS, MARIA - DIS		14	14	0
TERECH, LAURA - DIS		12	12	0
TREADWELL, JENNIFER "JENN" - DIS	ST 5	3	3	0
LONGDON, JENNIFER - DIS	ST 5	9	9	0
SHAH, AMISH - DIS	ST 5	7	7	0
DARROW, CADEN - DIS	ST 8	3	3	0
LOUGHRIGE, BILL - DIS		5	5	0
HERNANDEZ, MELODY - DIS		4	4	0
SALMAN, ATHENA - DIS		2	2	0
MENDOZA, MARY ANN - DIS		0	0	0
PEARCE, KATHY - DIS		0	0	0
AUSTIN, LORENA - DIS		0	0	0
·	_	0	0	0
BLATTMAN, SETH - DIS	_			_
HEAP, JUSTIN - DIST		16	16	0
PARKER, BARBARA ROWLEY - DIST		13	13	0
HUNTER, HELEN - DIST		9	9	0
PENA M., TATIANA - DIST	_	0	0	0
DE LOS SANTOS, OSCAR - DIST		0	0	0
QUINONEZ, MARCELINO - DIST		0	0	0
CHASTON, JAMES "JIM" - DIST		3	3	0
ROE, TERRY - DIST		2	2	0
CONTRERAS, PATRICIA "PATTY" - DIST	T 12	4	4	0
TRAVERS, ANASTASIA "STACEY" - DIST	T 12	4	4	0
HARRIS, LIZ - DIST	T 13	2	2	0
WILLOUGHBY, JULIE - DIST	T 13	3	3	0
PAWLIK, JENNIFER - DIST		5	5	0
GRANTHAM, TRAVIS - DIST		0	0	0
HENDRIX, LAURIN - DIST		3	3	0
REESE, BRANDY - DIST		3	3	0
HUDELSON, ROB - DIST		0	0	0
MARTINEZ, TERESA - DIST		0	0	0
SEAMAN, KEITH - DIST		0	0	0
PENA, MICHELE - DIST		1	1	0
LUGO, JESUS JR DIST		0	0	0
SANDOVAL, MARIANA - DIST		1	1	0
PAYNE, KEVIN - DIS		2	2	0
				_
TOMA, BEN - DIST	_	3	3	0
KISSINGER, DON - DIST		2	2	0
LIVINGSTON, DAVID - DIST	_	8	8	0
PINGERELLI, BEVERLY - DIST		8	8	0
		4	4	0
HOLBROOK, STEPHANIE BLAIR - DIST		3	3	0
MONTENEGRO, STEVE - DIST			3	0
MONTENEGRO, STEVE - DIST SMITH, AUSTIN - DIST	T 29	3		
MONTENEGRO, STEVE - DIST SMITH, AUSTIN - DIST PODEYN, SCOTT - DIST	T 29 T 29	3 1	1	0
MONTENEGRO, STEVE - DIST SMITH, AUSTIN - DIST	T 29 T 29			0
MONTENEGRO, STEVE - DIST SMITH, AUSTIN - DIST PODEYN, SCOTT - DIST TOT	T 29 T 29	1	1	_
MONTENEGRO, STEVE - DIST SMITH, AUSTIN - DIST PODEYN, SCOTT - DIST TOT Comments for why a discrepancy occurred:	T 29 T 29	1 178	1	0
MONTENEGRO, STEVE - DIST SMITH, AUSTIN - DIST PODEYN, SCOTT - DIST TOT Comments for why a discrepancy occurred: Race Category: STATEWIDE BALLOT MEASURE	T 29 T 29 FAL	1 178	1 178	9
MONTENEGRO, STEVE - DIST SMITH, AUSTIN - DIST PODEYN, SCOTT - DIST TOT Comments for why a discrepancy occurred: Race Category: STATEWIDE BALLOT MEASURE	T 29 T 29 FAL te's	1 178 Race:	1 178 PROPOSITION 12	0
MONTENEGRO, STEVE - DIST SMITH, AUSTIN - DIST PODEYN, SCOTT - DIST TOT Comments for why a discrepancy occurred: Race Category: STATEWIDE BALLOT MEASURE Candidat PROP 129 -	T 29 T 29 FAL te's	1 178 Race: Hand Count Total 104	1 178 PROPOSITION 12 Machine Total 104	0 9 Absolute Difference
MONTENEGRO, STEVE - DIST SMITH, AUSTIN - DIST PODEYN, SCOTT - DIST TOT Comments for why a discrepancy occurred: Race Category: STATEWIDE BALLOT MEASURE Candidat	T 29 T 29 TAL te's YES	1 178 Race: Hand Count Total	1 178 PROPOSITION 12 Machine Total	9 Absolute Difference 0

EARLY VOTING (EV) BALLOT AUDIT HAND COUNT REPORT - OPTICAL SCAN BALLOTS EV Batch# 38 #per Batch: 197 Date of Election: November 8, 2022 Race: US REPRESENTATIVE Race Category: FEDERAL CANDIDA Candidate's Hand Count Total **Absolute Difference Machine Total SCHWEIKERT, DAVID - DIST 1 HODGE, JEVIN D. - DIST 1** CRANE, ELI - DIST 2 O'HALLERAN, TOM - DIST 2 **ZINK, JEFF NELSON - DIST 3 GALLEGO, RUBEN - DIST 3 COOPER, KELLY - DIST 4** STANTON, GREG - DIST 4 BIGGS, ANDY - DIST 5 **RAMOS, JAVIER GARCIA - DIST 5 SMITH, CLINT WILLIAM - DIST 5** POZZOLO, LUIS - DIST 7 n n n **GRIJALVA, RAUL - DIST 7** TOTAL Comments for why a discrepancy occurred Race Category: STATEWIDE CANDIDATE Race: GOVERNOR Candidate's Hand Count Total Machine Total **Absolute Difference** LAKE, KARI HOBBS, KATIE TOTAL Comments for why a discrepancy occurred: Race: STATE REPRESENTATIVE Race Category: STATE LI **Absolute Difference** Candidate's Hand Count Total **Machine Total LAMAR, CHRISTIAN - DIST 2** WILMETH, JUSTIN - DIST 2 **SCHWIEBERT, JUDY - DIST 2 GRESS, MATT - DIST 4** SYMS, MARIA - DIST 4 **TERECH, LAURA - DIST 4** TREADWELL, JENNIFER "JENN" - DIST 5 **LONGDON, JENNIFER - DIST 5** SHAH, AMISH - DIST 5 **DARROW, CADEN - DIST 8 LOUGHRIGE, BILL - DIST 8 HERNANDEZ, MELODY - DIST 8 SALMAN, ATHENA - DIST 8** MENDOZA, MARY ANN - DIST 9 PEARCE, KATHY - DIST 9 **AUSTIN, LORENA - DIST 9** BLATTMAN, SETH - DIST 9 **HEAP, JUSTIN - DIST 10** PARKER, BARBARA ROWLEY - DIST 10 **HUNTER, HELEN - DIST 10** PENA M., TATIANA - DIST 11 **DE LOS SANTOS, OSCAR - DIST 11 QUINONEZ, MARCELINO - DIST 11** CHASTON, JAMES "JIM" - DIST 12 **ROE, TERRY - DIST 12** CONTRERAS, PATRICIA "PATTY" - DIST 12 TRAVERS, ANASTASIA "STACEY" - DIST 12 HARRIS, LIZ - DIST 13 WILLOUGHBY, JULIE - DIST 13 **PAWLIK, JENNIFER - DIST 13 GRANTHAM, TRAVIS - DIST 14 HENDRIX, LAURIN - DIST 14** O **REESE, BRANDY - DIST 14 HUDELSON, ROB - DIST 16 MARTINEZ, TERESA - DIST 16** n **SEAMAN, KEITH - DIST 16** PENA, MICHELE - DIST 23 LUGO, JESUS JR. - DIST 23 SANDOVAL, MARIANA - DIST 23 **PAYNE, KEVIN - DIST 27** TOMA, BEN - DIST 27 **KISSINGER, DON - DIST 27 LIVINGSTON, DAVID - DIST 28 PINGERELLI, BEVERLY - DIST 28 HOLBROOK, STEPHANIE BLAIR - DIST 28 MONTENEGRO, STEVE - DIST 29 SMITH. AUSTIN - DIST 29 PODEYN, SCOTT - DIST 29** TOTAL Comments for why a discrepancy occurred:

Race Category: STATEWIDE BALLOT IV	MEASURE Race:		PROPOSITION 129	
	Candidate's	Hand Count Total	Machine Total	Absolute Difference
	PROP 129 - YES	92	92	0
	PROP 129 - NO	84	84	0
	TOTAL	176	176	0
Comments for why a discrepancy occurred:			•	

EARLY VOTING (EV) BALLOT AUDIT HAND COUNT REPORT - OPTICAL SCAN BALLOTS EV Batch# 20 #per Batch: 200 Date of Election: November 8, 2022 Race: US REPRESENTATIVE Race Category: FEDERAL CANDIDA Candidate's Hand Count Total **Absolute Difference Machine Total** SCHWEIKERT, DAVID - DIST 1 **HODGE, JEVIN D. - DIST 1** CRANE, ELI - DIST 2 O'HALLERAN, TOM - DIST 2 **ZINK, JEFF NELSON - DIST 3 GALLEGO, RUBEN - DIST 3 COOPER, KELLY - DIST 4** STANTON, GREG - DIST 4 BIGGS, ANDY - DIST 5 **RAMOS, JAVIER GARCIA - DIST 5 SMITH, CLINT WILLIAM - DIST 5** POZZOLO, LUIS - DIST 7 n n n **GRIJALVA, RAUL - DIST 7** TOTAL Comments for why a discrepancy occurred Race Category: STATEWIDE CANDIDATE Race: GOVERNOR Candidate's Hand Count Total Machine Total **Absolute Difference** LAKE, KARI HOBBS, KATIE **TOTAL** Comments for why a discrepancy occurred: Race: STATE REPRESENTATIVE Race Category: STATE LI **Absolute Difference** Candidate's Hand Count Total **Machine Total LAMAR, CHRISTIAN - DIST 2** WILMETH, JUSTIN - DIST 2 **SCHWIEBERT, JUDY - DIST 2 GRESS, MATT - DIST 4** SYMS, MARIA - DIST 4 **TERECH, LAURA - DIST 4** TREADWELL, JENNIFER "JENN" - DIST 5 **LONGDON, JENNIFER - DIST 5** SHAH, AMISH - DIST 5 **DARROW, CADEN - DIST 8 LOUGHRIGE, BILL - DIST 8 HERNANDEZ, MELODY - DIST 8 SALMAN, ATHENA - DIST 8** MENDOZA, MARY ANN - DIST 9 PEARCE, KATHY - DIST 9 **AUSTIN, LORENA - DIST 9 BLATTMAN, SETH - DIST 9 HEAP, JUSTIN - DIST 10** PARKER, BARBARA ROWLEY - DIST 10 **HUNTER, HELEN - DIST 10** PENA M., TATIANA - DIST 11 **DE LOS SANTOS, OSCAR - DIST 11 QUINONEZ, MARCELINO - DIST 11** CHASTON, JAMES "JIM" - DIST 12 **ROE, TERRY - DIST 12** CONTRERAS, PATRICIA "PATTY" - DIST 12 TRAVERS, ANASTASIA "STACEY" - DIST 12 O HARRIS, LIZ - DIST 13 WILLOUGHBY, JULIE - DIST 13 **PAWLIK, JENNIFER - DIST 13 GRANTHAM, TRAVIS - DIST 14 HENDRIX, LAURIN - DIST 14** O **REESE, BRANDY - DIST 14 HUDELSON, ROB - DIST 16 MARTINEZ, TERESA - DIST 16** n **SEAMAN, KEITH - DIST 16** PENA, MICHELE - DIST 23 LUGO, JESUS JR. - DIST 23 **SANDOVAL, MARIANA - DIST 23 PAYNE, KEVIN - DIST 27** TOMA, BEN - DIST 27 **KISSINGER, DON - DIST 27 LIVINGSTON, DAVID - DIST 28 PINGERELLI, BEVERLY - DIST 28 HOLBROOK, STEPHANIE BLAIR - DIST 28 MONTENEGRO, STEVE - DIST 29 SMITH. AUSTIN - DIST 29 PODEYN, SCOTT - DIST 29** TOTAL Comments for why a discrepancy occurred: Race: PROPOSITION 129 Race Category: STATEWIDE BALLOT M **Candidate's Hand Count Total Absolute Difference** Machine Total **PROP 129 - YES PROP 129 - NO**

Page 13 of 35

ΤΩΤΔΙ

EV Batch# 10 #per Batch: 199 Date of Election: November 8, 2022

EV Batch# 10 #per Batch			November 8, 2022
Race Category: FEDERAL CANDIDATE	Race:	US REPRESENTAT	TVE
	Hand Count Total		Absolute Difference
SCHWEIKERT, DAVID - DIST 1		46	0
HODGE, JEVIN D DIST 1			
		57	0
CRANE, ELI - DIST 2		0	0
O'HALLERAN, TOM - DIST 2	0	0	0
ZINK, JEFF NELSON - DIST 3	4	4	0
GALLEGO, RUBEN - DIST 3		14	0
COOPER, KELLY - DIST 4		1	0
STANTON, GREG - DIST 4	13	13	0
BIGGS, ANDY - DIST 5	2	2	0
RAMOS, JAVIER GARCIA - DIST 5		1	0
SMITH, CLINT WILLIAM - DIST 5		0	0
·		_	
POZZOLO, LUIS - DIST 7		0	0
GRIJALVA, RAUL - DIST 7	0	0	0
TOTAL	138	138	0
Comments for why a discrepancy occurred:			
Race Category: STATEWIDE CANDIDATE	Pasa	GOVERNOR	
			21 1 2 2166
	Hand Count Total	Machine Total	Absolute Difference
LAKE, KAR	66	66	0
HOBBS, KATIE	132	132	0
TOTAL		198	0
	198	130	0
Comments for why a discrepancy occurred:			
Race Category: STATE LEGISLATIVE		STATE REPRESEN	
Candidate's	Hand Count Total	Machine Total	Absolute Difference
LAMAR, CHRISTIAN - DIST 2		26	0
WILMETH, JUSTIN - DIST 2			0
		29	
SCHWIEBERT, JUDY - DIST 2		37	0
GRESS, MATT - DIST 4	15	15	0
SYMS, MARIA - DIST 4	11	11	0
TERECH, LAURA - DIST 4		20	0
TREADWELL, JENNIFER "JENN" - DIST 5		8	0
LONGDON, JENNIFER - DIST 5		13	0
SHAH, AMISH - DIST 5	12	12	0
DARROW, CADEN - DIST 8	0	0	0
LOUGHRIGE, BILL - DIST 8		0	0
·			
HERNANDEZ, MELODY - DIST 8		12	0
SALMAN, ATHENA - DIST 8		12	0
MENDOZA, MARY ANN - DIST 9	1	1	0
PEARCE, KATHY - DIST 9		1	0
AUSTIN, LORENA - DIST 9		1	0
BLATTMAN, SETH - DIST 9	1	1	0
HEAP, JUSTIN - DIST 10	0	0	0
PARKER, BARBARA ROWLEY - DIST 10		0	0
			_
HUNTER, HELEN - DIST 10		1	0
PENA M., TATIANA - DIST 11	. 1	1	0
DE LOS SANTOS, OSCAR - DIST 11	. 6	6	0
QUINONEZ, MARCELINO - DIST 11		5	0
CHASTON, JAMES "JIM" - DIST 12		0	0
			_
ROE, TERRY - DIST 12		0	0
CONTRERAS, PATRICIA "PATTY" - DIST 12		2	0
TRAVERS, ANASTASIA "STACEY" - DIST 12		4	0
HARRIS, LIZ - DIST 13		0	0
	_		
WILLOUGHBY, JULIE - DIST 13		0	0
PAWLIK, JENNIFER - DIST 13		0	0
GRANTHAM, TRAVIS - DIST 14	1	1	0
HENDRIX, LAURIN - DIST 14		1	0
REESE, BRANDY - DIST 14		0	0
	_		
HUDELSON, ROB - DIST 16		0	0
MARTINEZ, TERESA - DIST 16		0	0
SEAMAN, KEITH - DIST 16	0	0	0
PENA, MICHELE - DIST 23		0	0
LUGO, JESUS JR DIST 23		0	0
SANDOVAL, MARIANA - DIST 23		0	0
PAYNE, KEVIN - DIST 27		10	0
TOMA, BEN - DIST 27	13	13	0
KISSINGER, DON - DIST 27		15	0
LIVINGSTON, DAVID - DIST 28		5	0
		_	
PINGERELLI, BEVERLY - DIST 28		3	0
HOLBROOK, STEPHANIE BLAIR - DIST 28	3	3	0
MONTENEGRO, STEVE - DIST 29	0	0	0
SMITH, AUSTIN - DIST 29	_	0	0
·			
PODEYN, SCOTT - DIST 29		0	0
TOTAL	269	269	0
Comments for why a discrepancy occurred:			
Race Category: STATEWIDE BALLOT MEASURE	Race.	PROPOSITION 12	9
			Absolute Difference
	Hand Count Total	Machine Total	
PROP 129 - YES		88	0
PROP 129 - NO		97	0
TOTAL	185	185	0
Comments for why a discrepancy occurred:			

EV Batch# 27 #per Batch: 198 Date of Election: November 8, 2022

AL CANDIDATE Race: US REPRESENTATIVE

Race Category: FEDERAL CANDIDATE		US REPRESENTAT	IVE
	Hand Count Total	Machine Total	Absolute Difference
SCHWEIKERT, DAVID - DIST 1	8	8	0
HODGE, JEVIN D DIST 1	9	9	0
CRANE, ELI - DIST 2 O'HALLERAN, TOM - DIST 2	0	0	0
ZINK, JEFF NELSON - DIST 3	1	1	0
GALLEGO, RUBEN - DIST 3	2	2	0
COOPER, KELLY - DIST 4	0	0	0
STANTON, GREG - DIST 4	2	2	0
BIGGS, ANDY - DIST 5		0	0
RAMOS, JAVIER GARCIA - DIST 5		1	0
SMITH, CLINT WILLIAM - DIST 5 POZZOLO, LUIS - DIST 7	1 1	1 1	0
GRIJALVA, RAUL - DIST 7	1	1	0
TOTAL	26	26	0
Comments for why a discrepancy occurred:	-		
Race Category: STATEWIDE CANDIDATE		GOVERNOR	
	Hand Count Total		Absolute Difference
LAKE, KARI		95	0
HOBBS, KATIE TOTAL	103 198	103 198	0
Comments for why a discrepancy occurred:	130	130	0
Race Category: STATE LEGISLATIVE	Race:	STATE REPRESEN	TATIVE
Candidate's	Hand Count Total		Absolute Difference
LAMAR, CHRISTIAN - DIST 2	5	5	0
WILMETH, JUSTIN - DIST 2	6	6	0
SCHWIEBERT, JUDY - DIST 2	8	8	0
GRESS, MATT - DIST 4	1	1	0
SYMS, MARIA - DIST 4	2	2	0
TERECH, LAURA - DIST 4 TREADWELL, JENNIFER "JENN" - DIST 5	1 1	1 1	0
LONGDON, JENNIFER - DIST 5	0	0	0
SHAH, AMISH - DIST 5		1	0
DARROW, CADEN - DIST 8		2	0
LOUGHRIGE, BILL - DIST 8		2	0
HERNANDEZ, MELODY - DIST 8		2	0
SALMAN, ATHENA - DIST 8	2	2	0
MENDOZA, MARY ANN - DIST 9	0	0	0
PEARCE, KATHY - DIST 9 AUSTIN, LORENA - DIST 9	0	0	0
BLATTMAN, SETH - DIST 9	_	0	0
HEAP, JUSTIN - DIST 10		1	0
PARKER, BARBARA ROWLEY - DIST 10	1	1	0
HUNTER, HELEN - DIST 10	2	2	0
PENA M., TATIANA - DIST 11	0	0	0
DE LOS SANTOS, OSCAR - DIST 11	0	0	0
QUINONEZ, MARCELINO - DIST 11 CHASTON, JAMES "JIM" - DIST 12	0	0	0
ROE, TERRY - DIST 12	0	0	0
CONTRERAS, PATRICIA "PATTY" - DIST 12		0	0
TRAVERS, ANASTASIA "STACEY" - DIST 12	0	0	0
HARRIS, LIZ - DIST 13	0	0	0
WILLOUGHBY, JULIE - DIST 13	0	0	0
PAWLIK, JENNIFER - DIST 13	0	0	0
GRANTHAM, TRAVIS - DIST 14	0	0	0
HENDRIX, LAURIN - DIST 14 REESE, BRANDY - DIST 14	0	0	0
HUDELSON, ROB - DIST 16		0	0
MARTINEZ, TERESA - DIST 16		0	0
SEAMAN, KEITH - DIST 16		0	0
PENA, MICHELE - DIST 23	0	0	0
LUGO, JESUS JR DIST 23	0	0	0
SANDOVAL, MARIANA - DIST 23	0	0	0
PAYNE, KEVIN - DIST 27	31	31	0
TOMA, BEN - DIST 27 KISSINGER, DON - DIST 27	34 38	34 38	0
LIVINGSTON, DAVID - DIST 28	26	26	0
PINGERELLI, BEVERLY - DIST 28	28	28	0
HOLBROOK, STEPHANIE BLAIR - DIST 28		21	0
MONTENEGRO, STEVE - DIST 29	18	18	0
SMITH, AUSTIN - DIST 29		16	0
PODEYN, SCOTT - DIST 29	11	11	0
TOTAL	260	260	0
Comments for why a discrepancy occurred: Race Category: STATEWIDE BALLOT MEASURE	Race	PROPOSITION 12	9
	Hand Count Total		Absolute Difference
PROP 129 - YES		91	0
PROP 129 - NO	90	90	0
TOTAL	181	181	0
Comments for why a discrepancy occurred:			

EV Batch# 8 #per Batch: 200 Date of Election: November 8, 2022 Race: US REPRESENTATIVE Race Category: FEDERAL CANDIDA Candidate's Hand Count Total **Absolute Difference Machine Total** SCHWEIKERT, DAVID - DIST 1 **HODGE, JEVIN D. - DIST 1** CRANE, ELI - DIST 2 O'HALLERAN, TOM - DIST 2 **ZINK, JEFF NELSON - DIST 3 GALLEGO, RUBEN - DIST 3 COOPER, KELLY - DIST 4** STANTON, GREG - DIST 4 BIGGS, ANDY - DIST 5 **RAMOS, JAVIER GARCIA - DIST 5 SMITH, CLINT WILLIAM - DIST 5** POZZOLO, LUIS - DIST 7 n n n **GRIJALVA, RAUL - DIST 7** TOTAL Comments for why a discrepancy occurred Race Category: STATEWIDE CANDIDATE Race: GOVERNOR Candidate's Hand Count Total Machine Total **Absolute Difference** LAKE, KARI HOBBS, KATIE **TOTAL** Comments for why a discrepancy occurred: Race: STATE REPRESENTATIVE Race Category: STATE LI **Absolute Difference** Candidate's Hand Count Total Machine Total **LAMAR, CHRISTIAN - DIST 2** WILMETH, JUSTIN - DIST 2 **SCHWIEBERT, JUDY - DIST 2 GRESS, MATT - DIST 4** SYMS, MARIA - DIST 4 **TERECH, LAURA - DIST 4** TREADWELL, JENNIFER "JENN" - DIST 5 **LONGDON, JENNIFER - DIST 5** SHAH, AMISH - DIST 5 **DARROW, CADEN - DIST 8 LOUGHRIGE, BILL - DIST 8 HERNANDEZ, MELODY - DIST 8 SALMAN, ATHENA - DIST 8** MENDOZA, MARY ANN - DIST 9 PEARCE, KATHY - DIST 9 **AUSTIN, LORENA - DIST 9 BLATTMAN, SETH - DIST 9** O **HEAP, JUSTIN - DIST 10** PARKER, BARBARA ROWLEY - DIST 10 **HUNTER, HELEN - DIST 10** PENA M., TATIANA - DIST 11 **DE LOS SANTOS, OSCAR - DIST 11** O **QUINONEZ, MARCELINO - DIST 11** CHASTON, JAMES "JIM" - DIST 12 **ROE, TERRY - DIST 12** CONTRERAS, PATRICIA "PATTY" - DIST 12 TRAVERS, ANASTASIA "STACEY" - DIST 12 O O HARRIS, LIZ - DIST 13 WILLOUGHBY, JULIE - DIST 13 **PAWLIK, JENNIFER - DIST 13 GRANTHAM, TRAVIS - DIST 14 HENDRIX, LAURIN - DIST 14** O **REESE, BRANDY - DIST 14 HUDELSON, ROB - DIST 16 MARTINEZ, TERESA - DIST 16** n **SEAMAN, KEITH - DIST 16** PENA, MICHELE - DIST 23 LUGO, JESUS JR. - DIST 23 **SANDOVAL, MARIANA - DIST 23 PAYNE, KEVIN - DIST 27** TOMA, BEN - DIST 27 **KISSINGER, DON - DIST 27 LIVINGSTON, DAVID - DIST 28 PINGERELLI, BEVERLY - DIST 28 HOLBROOK, STEPHANIE BLAIR - DIST 28 MONTENEGRO, STEVE - DIST 29 SMITH. AUSTIN - DIST 29 PODEYN, SCOTT - DIST 29** TOTAL Comments for why a discrepancy occurred: Race: PROPOSITION 129 Race Category: STATEWIDE BALLOT M **Candidate's Hand Count Total Absolute Difference** Machine Total **PROP 129 - YES PROP 129 - NO** ΤΩΤΔΙ Comments for why a discrepancy occurred:

EARLY VOTING (EV) BALLOT AUDIT HAND COUNT REPORT - OPTICAL SCAN BALLOTS EV Batch# 34 #per Batch: 200 Date of Election: November 8, 2022 Race: US REPRESENTATIVE Race Category: FEDERAL CANDIDA Candidate's Hand Count Total **Absolute Difference Machine Total** SCHWEIKERT, DAVID - DIST 1 **HODGE, JEVIN D. - DIST 1** CRANE, ELI - DIST 2 O'HALLERAN, TOM - DIST 2 **ZINK, JEFF NELSON - DIST 3 GALLEGO, RUBEN - DIST 3 COOPER, KELLY - DIST 4** STANTON, GREG - DIST 4 BIGGS, ANDY - DIST 5 **RAMOS, JAVIER GARCIA - DIST 5 SMITH, CLINT WILLIAM - DIST 5** POZZOLO, LUIS - DIST 7 n n n **GRIJALVA, RAUL - DIST 7** TOTAL Comments for why a discrepancy occurred Race Category: STATEWIDE CANDIDATE Race: GOVERNOR Candidate's Hand Count Total Machine Total **Absolute Difference** LAKE, KARI HOBBS, KATIE **TOTAL** Comments for why a discrepancy occurred: Race: STATE REPRESENTATIVE Race Category: STATE LI **Absolute Difference** Candidate's Hand Count Total **Machine Total LAMAR, CHRISTIAN - DIST 2** WILMETH, JUSTIN - DIST 2 **SCHWIEBERT, JUDY - DIST 2 GRESS, MATT - DIST 4** SYMS, MARIA - DIST 4 **TERECH, LAURA - DIST 4** TREADWELL, JENNIFER "JENN" - DIST 5 **LONGDON, JENNIFER - DIST 5** SHAH, AMISH - DIST 5 **DARROW, CADEN - DIST 8 LOUGHRIGE, BILL - DIST 8 HERNANDEZ, MELODY - DIST 8 SALMAN, ATHENA - DIST 8** MENDOZA, MARY ANN - DIST 9 PEARCE, KATHY - DIST 9 **AUSTIN, LORENA - DIST 9 BLATTMAN, SETH - DIST 9 HEAP, JUSTIN - DIST 10** PARKER, BARBARA ROWLEY - DIST 10 **HUNTER, HELEN - DIST 10** PENA M., TATIANA - DIST 11 **DE LOS SANTOS, OSCAR - DIST 11 QUINONEZ, MARCELINO - DIST 11** CHASTON, JAMES "JIM" - DIST 12 **ROE, TERRY - DIST 12** CONTRERAS, PATRICIA "PATTY" - DIST 12 TRAVERS, ANASTASIA "STACEY" - DIST 12 O HARRIS, LIZ - DIST 13 WILLOUGHBY, JULIE - DIST 13 **PAWLIK, JENNIFER - DIST 13 GRANTHAM, TRAVIS - DIST 14 HENDRIX, LAURIN - DIST 14** O O **REESE, BRANDY - DIST 14 HUDELSON, ROB - DIST 16 MARTINEZ, TERESA - DIST 16** n **SEAMAN, KEITH - DIST 16** PENA, MICHELE - DIST 23 LUGO, JESUS JR. - DIST 23 **SANDOVAL, MARIANA - DIST 23** PAYNE, KEVIN - DIST 27 n n TOMA, BEN - DIST 27 **KISSINGER, DON - DIST 27 LIVINGSTON, DAVID - DIST 28 PINGERELLI, BEVERLY - DIST 28 HOLBROOK, STEPHANIE BLAIR - DIST 28 MONTENEGRO, STEVE - DIST 29 SMITH. AUSTIN - DIST 29 PODEYN, SCOTT - DIST 29** n TOTAL Comments for why a discrepancy occurred: Race: PROPOSITION 129 Race Category: STATEWIDE BALLOT M **Candidate's Hand Count Total Absolute Difference** Machine Total **PROP 129 - YES PROP 129 - NO**

ΤΩΤΔΙ

EV Batch# 21 #per Batch: 198 Date of Election: November 8, 2022

EV Batch# 21	#per Batch:			November 8, 2022
Race Category: FEDERAL CANDIDATE			US REPRESENTAT	
		Hand Count Total		Absolute Difference
SCHWEIKERT, I		18	18	0
	/IN D DIST 1	44	44	0
	IE, ELI - DIST 2		0	0
	TOM - DIST 2		0	0
	LSON - DIST 3		2	0
	UBEN - DIST 3	9	9	0
	KELLY - DIST 4		11	0
	GREG - DIST 4		21	0
	ANDY - DIST 5		32	0
RAMOS, JAVIER G			27	0
SMITH, CLINT WI			2	0
	, LUIS - DIST 7		0	0
GRIJALVA,	RAUL - DIST 7		3	0
	TOTAL	169	169	0
Comments for why a discrepancy occurred:				
Race Category: STATEWIDE CANDIDATE			GOVERNOR	
		Hand Count Total	Machine Total	Absolute Difference
	LAKE, KARI	72	72	0
	HOBBS, KATIE	123	123	0
	TOTAL	195	195	0
Comments for why a discrepancy occurred:				
Race Category: STATE LEGISLATIVE		Race:	STATE REPRESEN	TATIVE
	Candidate's	Hand Count Total		Absolute Difference
LAMAR, CHRI	STIAN - DIST 2		1	0
	USTIN - DIST 2		1	0
	JUDY - DIST 2		6	0
	MATT - DIST 4		11	0
	ARIA - DIST 4		16	0
	AURA - DIST 4		28	0
TREADWELL, JENNIFER ".			3	0
LONGDON, JEN			7	0
	MISH - DIST 5		8	0
	ADEN - DIST 8		0	0
	E, BILL - DIST 8		0	0
HERNANDEZ, ME			3	0
	HENA - DIST 8		3	0
MENDOZA, MAR				
			1 1	0
	ATHY - DIST 9	=		0
	RENA - DIST 9		1	0
	SETH - DIST 9		1	0
	STIN - DIST 10		1	0
PARKER, BARBARA ROV			3	0
	ELEN - DIST 10		1	0
PENA M., TATI			1	0
DE LOS SANTOS, OS		4	4	0
QUINONEZ, MARCE		4	4	0
CHASTON, JAMES "			8	0
	ERRY - DIST 12	8	8	0
CONTRERAS, PATRICIA "PA			17	0
TRAVERS, ANASTASIA "STA			17	0
	5, LIZ - DIST 13	7	7	0
WILLOUGHBY, J			8	0
PAWLIK, JENN			15	0
GRANTHAM, TR	AVIS - DIST 14		8	0
HENDRIX, LA	JRIN - DIST 14		9	0
REESE, BRA	NDY - DIST 14	4	4	0
	ROB - DIST 16		0	0
MARTINEZ, TEI			0	0
	EITH - DIST 16		0	0
	HELE - DIST 23		3	0
	S JR DIST 23		1	0
1000, 1130	J J 1 1 2 1 2 3			0
		1	1	<u>-</u>
SANDOVAL, MARI			<u>1</u> 0	0
SANDOVAL, MARI PAYNE, K	ANA - DIST 23 EVIN - DIST 27	0	0	0
SANDOVAL, MARI PAYNE, K TOMA,	ANA - DIST 23 EVIN - DIST 27 BEN - DIST 27	0		-
SANDOVAL, MARI PAYNE, K TOMA, KISSINGER,	ANA - DIST 23 EVIN - DIST 27 BEN - DIST 27 DON - DIST 27	0 0 0	0 0 0	0
SANDOVAL, MARI PAYNE, K TOMA, KISSINGER, LIVINGSTON, D	ANA - DIST 23 EVIN - DIST 27 BEN - DIST 27 DON - DIST 27 AVID - DIST 28	0 0 0 0	0 0 0	0 0 0
SANDOVAL, MARI PAYNE, K TOMA, KISSINGER, LIVINGSTON, D. PINGERELLI, BEV	ANA - DIST 23 EVIN - DIST 27 BEN - DIST 27 DON - DIST 27 AVID - DIST 28 ERLY - DIST 28	0 0 0 0 0	0 0 0 0 0	0 0 0 0
SANDOVAL, MARI PAYNE, K TOMA, KISSINGER, LIVINGSTON, D, PINGERELLI, BEV HOLBROOK, STEPHANIE B	ANA - DIST 23 EVIN - DIST 27 BEN - DIST 27 DON - DIST 27 AVID - DIST 28 ERLY - DIST 28 LAIR - DIST 28	0 0 0 0 0	0 0 0 0 0	0 0 0 0
SANDOVAL, MARI PAYNE, K TOMA, KISSINGER, LIVINGSTON, D, PINGERELLI, BEV HOLBROOK, STEPHANIE B MONTENEGRO, S	ANA - DIST 23 EVIN - DIST 27 BEN - DIST 27 DON - DIST 27 AVID - DIST 28 ERLY - DIST 28 LAIR - DIST 28	0 0 0 0 0 0 0	0 0 0 0 0 0 0	0 0 0 0 0
SANDOVAL, MARI PAYNE, K TOMA, KISSINGER, LIVINGSTON, D, PINGERELLI, BEV HOLBROOK, STEPHANIE B MONTENEGRO, S' SMITH, AU	ANA - DIST 23 EVIN - DIST 27 BEN - DIST 27 DON - DIST 27 AVID - DIST 28 ERLY - DIST 28 LAIR - DIST 28 STIN - DIST 29	0 0 0 0 0 0 0 4 3	0 0 0 0 0 0 0 4 3	0 0 0 0 0
SANDOVAL, MARI PAYNE, K TOMA, KISSINGER, LIVINGSTON, D, PINGERELLI, BEV HOLBROOK, STEPHANIE B MONTENEGRO, S' SMITH, AU	ANA - DIST 23 EVIN - DIST 27 BEN - DIST 27 DON - DIST 27 AVID - DIST 28 ERLY - DIST 28 LAIR - DIST 28 TEVE - DIST 29 STIN - DIST 29	0 0 0 0 0 0 0 4 3	0 0 0 0 0 0 4 3 6	0 0 0 0 0 0 0
SANDOVAL, MARI PAYNE, K TOMA, KISSINGER, LIVINGSTON, D, PINGERELLI, BEV HOLBROOK, STEPHANIE B MONTENEGRO, S SMITH, AU PODEYN, SO	ANA - DIST 23 EVIN - DIST 27 BEN - DIST 27 DON - DIST 27 AVID - DIST 28 ERLY - DIST 28 LAIR - DIST 28 STIN - DIST 29	0 0 0 0 0 0 0 4 3	0 0 0 0 0 0 0 4 3	0 0 0 0 0
SANDOVAL, MARI PAYNE, K TOMA, KISSINGER, LIVINGSTON, D. PINGERELLI, BEV HOLBROOK, STEPHANIE B MONTENEGRO, S SMITH, AU PODEYN, SO	ANA - DIST 23 EVIN - DIST 27 BEN - DIST 27 DON - DIST 27 AVID - DIST 28 ERLY - DIST 28 ELAIR - DIST 29 STIN - DIST 29 COTT - DIST 29	0 0 0 0 0 0 4 3 6	0 0 0 0 0 0 4 3 6	0 0 0 0 0 0 0 0
SANDOVAL, MARI PAYNE, K TOMA, KISSINGER, LIVINGSTON, D. PINGERELLI, BEV HOLBROOK, STEPHANIE B MONTENEGRO, S' SMITH, AU PODEYN, SO Comments for why a discrepancy occurred: Race Category: STATEWIDE BALLOT MEAS	ANA - DIST 23 EVIN - DIST 27 BEN - DIST 27 DON - DIST 27 AVID - DIST 28 ERLY - DIST 28 LAIR - DIST 28 TEVE - DIST 29 STIN - DIST 29 COTT - DIST 29	0 0 0 0 0 0 4 3 6 224	0 0 0 0 0 0 4 3 6 224	0 0 0 0 0 0 0 0
SANDOVAL, MARI PAYNE, K TOMA, KISSINGER, LIVINGSTON, D. PINGERELLI, BEV HOLBROOK, STEPHANIE B MONTENEGRO, S SMITH, AU PODEYN, SO Comments for why a discrepancy occurred: Race Category: STATEWIDE BALLOT MEAS	ANA - DIST 23 EVIN - DIST 27 BEN - DIST 27 DON - DIST 27 AVID - DIST 28 ERLY - DIST 28 ILAIR - DIST 29 STIN - DIST 29 COTT - DIST 29 TOTAL	0 0 0 0 0 0 4 3 6 224	0 0 0 0 0 0 4 3 6 224 PROPOSITION 12 Machine Total	0 0 0 0 0 0 0 0 0 0
SANDOVAL, MARI PAYNE, K TOMA, KISSINGER, LIVINGSTON, D. PINGERELLI, BEV HOLBROOK, STEPHANIE B MONTENEGRO, S' SMITH, AU PODEYN, SO Comments for why a discrepancy occurred: Race Category: STATEWIDE BALLOT MEAS	ANA - DIST 23 EVIN - DIST 27 BEN - DIST 27 DON - DIST 27 AVID - DIST 28 ERLY - DIST 28 LAIR - DIST 29 STIN - DIST 29 COTT - DIST 29 TOTAL SURE Candidate's ROP 129 - YES	0 0 0 0 0 0 4 3 6 224 Race:	0 0 0 0 0 0 4 3 6 224 PROPOSITION 12 Machine Total 82	0 0 0 0 0 0 0 0 0 0 0 0 0 4 0 0
SANDOVAL, MARI PAYNE, K TOMA, KISSINGER, LIVINGSTON, D. PINGERELLI, BEV HOLBROOK, STEPHANIE B MONTENEGRO, S' SMITH, AU PODEYN, SO Comments for why a discrepancy occurred: Race Category: STATEWIDE BALLOT MEAS	ANA - DIST 23 EVIN - DIST 27 BEN - DIST 27 DON - DIST 27 AVID - DIST 28 ERLY - DIST 28 ILAIR - DIST 29 STIN - DIST 29 COTT - DIST 29 TOTAL	0 0 0 0 0 0 4 3 6 224 Race: Hand Count Total 82	0 0 0 0 0 0 4 3 6 224 PROPOSITION 12 Machine Total	0 0 0 0 0 0 0 0 0 0

EV Batch# **25** #per Batch: **200** Date of Election: **November 8, 2022**

Candidate's Hand Count Total Machine Total Absolute Different	EV Batch# 25 #per Bat	III: 200			November 8, 2022
SCHWEIERER, DAVID. DIST 1 28 28 9 0 HODGE, FEVIND. DIST 1 19 19 0 CRANE, ELI-DIST 2 0 0 0 0 O'MALIERAN, TOM. DIST 2 1 1 1 0 O'MALIERAN, TOM. DIST 3 1 1 1 0 O'MALIERAN, DIST 3 1 1 1 0 O'MALIERAN, DIST 3 1 0 0 0 0 O'MALIERAN, DIST 3 1 0 0 0 0 0 O'MALIERAN, DIST 3 1 0 0 0 0 0 O'MALIERAN, DIST 3 1 0 0 0 0 0 O'MALIERAN, DIST 3 1 0 0 0 0 0 O'MALIERAN, DIST 3 1 0 0 0 0 0 0 O'MALIERAN, DIST 3 1 0 0 0 0 0 0 0 0 O'MALIERAN, DIST 3 1 0 0 0 0 0 0 0 0 0 0 0 0 0 0 0 0 0 0	Race Category: FEDERAL CANDIDATE				
HODGE, JEVIN D DIST 19					
CRANE, ELL - DIST 2	SCHWEIKERT, DAVID - DIS	Т1 28	3	28	0
OPHALLERAN, TOM-DIST 2	HODGE, JEVIN D DIS	T 1 19)	19	0
OPHALLERAN, TOM-DIST 2					0
CAMPAGE CAMP					_
GALLEGO, RUBEN - DIST 3					
COOPER, RELLY - DIST 4		_			_
STANTON, GREG. DIST 4	GALLEGO, RUBEN - DIS	Т3 9		9	0
BIGGS, ANDY. DIST 1	COOPER, KELLY - DIS	T4 4		4	0
BIGGS, ANDY. DIST 1	STANTON, GREG - DIS	T 4 16	;	16	0
RAMOS, JAVIER GARCIA - DIST 5	·				
SMITH, CLINT WILLIAM - DIST 0					
POZZOLO, LUIS - DIST 7		_			-
CRIMALYA, RAUL. DIST 0	SMITH, CLINT WILLIAM - DIS	T 5 0		0	0
CRIMALYA, RAUL. DIST 0	POZZOLO, LUIS - DIS	T 7 0		0	0
TOTAL 78 78 0					
Race Category: STATEWIDE CANDIDATE Race Category: STATEWIDE CANDIDATE Race Category: STATEWIDE CANDIDATE LAKE, KARI 113 113 0 TOTAL TOTAL Race Category: STATE LEGISLATIVE Race: STATE REPRESENTATIVE Race Category: STATE LEGISLATIVE Race Category: STATE LEGISLATIVE Race Category: STATE LEGISLATIVE Race: STATE REPRESENTATIVE Candidate's Hand Count Total LAMAR, CHRISTIAN - DIST 2 WILWERH, JUSTIN - DIST 2 WILWERH, JUSTIN - DIST 2 GRESS, MAIT - DIST 4 GRESS, MAIT - DIST 4 GRESS, MAIT - DIST 4 GRESS, MAIT - DIST 6 GRESS, MAIT - DIST 6 GRESS, MAIT - DIST 7 GRESS, MAIT - DIST 7 GRESS, MAIT - DIST 8 GRESS, MAIT - DIST 8 GRESS, MAIT - DIST 8 GRESS, MAIT - DIST 9 GRESS, MAIT - DI					
Candidate's Hand Count Total Machine Total Absolute Difference		4L /c		70	0
Candidate's Hand Count Total Absolute Difference Lake, KARII 13					
LAKE, KARI					
HOBBS, KATIE 113	Candidat	e's Hand Cou	nt Total	Machine Total	Absolute Difference
HOBBS, KATIE 113					
TOTAL 200 200 0	·				
Comments for why a discrepancy occurred: Race Category: STATE LEGISLATIVE Candidate's Hand Count Total Machine Total Absolute Difference					
Race STATE LEGISLATIVE Candidate's Hand Count Total Machine Total Absolute Difference LIAMAR, CHRISTIAN - DIST 2 1 1 0 0		4L] 20	U	200	0
Candidate's Hand Count Total Machine Total Absolute Different					
Candidate's Hand Count Total Machine Total Absolute Different	Race Category: STATE LEGISLATIVE		Race:	STATE REPRESEN	TATIVE
LAMAR, CHRISTIAN - DIST 2		e's Hand Cou			
WILMETH, JUSTIN - DIST 2					
SCHWIEBERT, JUDY - USIT 2					
GRESS, MAIT - DIST 4 3 3 3 0 0 TERECH, LAURA - DIST 4 4 4 4 0 0 TREADWELL, JENNIFER "JENN" - DIST 5 1 1 1 0 0 LONGDON, JENNIFER - DIST 5 7 7 7 0 0 SHAH, AMISH - DIST 5 7 7 7 0 0 DARROW, CADEN - DIST 8 0 0 0 0 0 LOUGHRIGE, BILL - DIST 8 0 0 0 0 0 LOUGHRIGE, BILL - DIST 8 0 0 0 0 0 HERNANDEZ, MELDOY - DIST 8 0 0 0 0 0 SALMAN, ATHENA - DIST 8 0 0 0 0 0 AMENDOZA, MARY ANN - DIST 9 0 0 0 0 0 PEARCE, KATHY - DIST 9 0 0 0 0 0 PEARCE, KATHY - DIST 9 0 0 0 0 0 0 AUSTIN, LORGNA - DIST 9 0 0 0 0 0 PARKER, BARBARA ROWLEY - DIST 10 0 0 0 0 0 PARKER, BARBARA ROWLEY - DIST 10 0 0 0 0 0 PARKER, BARBARA ROWLEY - DIST 10 0 0 0 0 0 0 PEARM, TATIANA - DIST 11 0 0 0 0 0 0 PEARM, TATIANA - DIST 11 0 0 0 0 0 0 0 0 0 0 0 0 0 0 0 0 0 0	· · · · · · · · · · · · · · · · · · ·				-
SYMS, MARIA - DIST 4				2	0
SYMS, MARIA - DIST 4	GRESS, MATT - DIS	T 4 3		3	0
TREACH, LAURA - DIST 4					_
TREADWELL, JENNIEER "JENN" - DIST 5					
LONGDON, JENNIFER - DIST 5					
SHAH, AMISH - DIST 5					-
DARROW, CADEN - DIST 8	LONGDON, JENNIFER - DIS	T 5 7		7	0
DARROW, CADEN - DIST 8	SHAH, AMISH - DIS	T 5 7		7	0
LOUGHRIGE, BILL - DIST 8					
HERNANDEZ, MELODY - DIST 8					
SALMAN, ATHENA - DIST 9					
MENDOZA, MARY ANN - DIST 9	HERNANDEZ, MELODY - DIS				0
MENDOZA, MARY ANN - DIST 9	SALMAN, ATHENA - DIS	Т8 О		0	0
PEARCE, KATHY - DIST 9					0
AUSTIN, LORENA - DIST 9 BLATTMAN, SETH - DIST 9 BLATTMAN, SETH - DIST 10 HEAP, JUSTIN - DIST 10 PARKER, BARBARA ROWLEY - DIST 10 BLOOM - DIST 10 PENA M., TATIANA - DIST 11 DE LOS SANTOS, OSCAR - DIST 11 CHASTON, JAMES ' JIM'' - DIST 12 CONTRERAS, PATRICIA "PATTY" - DIST 12 DE LOS SANTOS, OSCAR - DIST 13 CONTRERAS, PATRICIA "PATTY" - DIST 12 DE LOS SANTOS, OSCAR - DIST 13 CONTRERAS, PATRICIA "PATTY" - DIST 12 DE LOS SANTOS, OSCAR - DIST 13 DE LOS SANTOS, OSCAR - DIST 14 DE LOS SANTOS, OSCAR - DIST 14 DE LOS SANTOS, OSCAR - DIST 15 DE LOS SANTOS, OSCAR - DIST 16					
BLATTMAN, SETH - DIST 10	· · · · · · · · · · · · · · · · · · ·				
HEAP, JUSTIN - DIST 10	AUSTIN, LORENA - DIS				0
PARKER, BARBARA ROWLEY - DIST 10 0 0 0 0 0 0 0 0 0 0 0 0 0 0 0 0 0 0	BLATTMAN, SETH - DIS	Т9 2		2	0
PARKER, BARBARA ROWLEY - DIST 10 0 0 0 0 0 0 0 0 0 0 0 0 0 0 0 0 0 0	HEAP. JUSTIN - DIST	10 0		0	0
HUNTER, HELEN - DIST 10					
PENA M., TATIANA - DIST 11 0 0 0 0 0 0 0 0 0 0 0 0 0 0 0 0 0 0	·	_			
DE LOS SANTOS, OSCAR - DIST 11 0 0 0 0 0 0 0 0 0 0 0 0 0 0 0 0 0 0					
QUINONEZ, MARCELINO - DIST 11	PENA M., TATIANA - DIST	11 0		0	0
QUINONEZ, MARCELINO - DIST 11	DE LOS SANTOS, OSCAR - DIST	11 0		0	0
CHASTON, JAMES "JIM" - DIST 12 3 3 0 0 ROE, TERRY - DIST 12 4 4 4 0 CONTRERAS, PATRICIA "PATTY" - DIST 12 9 9 9 0 TRAVERS, ANASTASIA "STACEY" - DIST 12 9 9 9 0 HARRIS, LIZ - DIST 13 2 2 2 0 WILLOUGHBY, JULIE - DIST 13 2 2 2 0 PAWLIK, JENNIFER - DIST 13 4 4 4 0 GRANTHAM, TRAVIS - DIST 14 0 0 0 0 HENDRIX, LAURIN - DIST 14 0 0 0 0 REESE, BRANDY - DIST 14 0 0 0 0 REESE, BRANDY - DIST 14 0 0 0 0 MARTINEZ, TERESA - DIST 16 0 0 0 0 MARTINEZ, TERESA - DIST 16 0 0 0 0 SEAMAN, KEITH - DIST 16 0 0 0 0 SEAMAN, KEITH - DIST 16 0 0 0 0 PENA, MICHELE - DIST 23 0 0 0 0 LUGO, JESUS JR DIST 23 0 0 0 0 SANDOVAL, MARIANA - DIST 23 0 0 0 0 PAYNE, KEVIN - DIST 27 15 15 0 0 TOMA, BRN - DIST 27 15 15 0 0 MINIMOSTON, DAVID - DIST 27 29 29 0 LIVINGSTON, DAVID - DIST 28 25 25 0 PINGERELLI, BEVERLY - DIST 28 14 14 0 0 MONTENEGRO, STEVE - DIST 29 12 12 0 SOMITH, AUSTIN - DIST 29 11 11 0 0 PODEYN, SCOTT - DIST 29 15 15 0 0 TOTAL 227 27 0 COMMENTS OF TATEWIDE BALLOT MEASURE Race: PROPOSITION 129 Candidate'S HAND COUNT TOTAL 181 181 181 0		_			
ROE, TERRY - DIST 12					
CONTRERAS, PATRICIA "PATTY" - DIST 12 9 9 0 TRAVERS, ANASTASIA "STACEY" - DIST 12 9 9 0 HARRIS, LIZ - DIST 13 2 2 2 0 WILLOUGHBY, JULIE - DIST 13 2 2 2 0 PAWLIK, JENNIFER - DIST 13 4 4 4 0 GRANTHAM, TRAVIS - DIST 14 0 0 0 0 HENDRIX, LAURIN - DIST 14 0 0 0 0 REESE, BRANDY - DIST 14 0 0 0 0 HENDRIX, LAURIN - DIST 14 0 0 0 0 REESE, BRANDY - DIST 16 0 0 0 0 HUDELSON, ROB - DIST 16 0 0 0 0 MARTINEZ, TERESA - DIST 16 0 0 0 0 SEAMAN, KEITH - DIST 16 0 0 0 0 PENA, MICHELE - DIST 23 0 0 0 0 DENA, MICHELE - DIST 23 0 0 0 0 PENA, MICHELE - DIST 23 0 0 0 0 ANDOVAL, MARIANA - DIST 23 0 0 0 0 PAYNE, KEVIN - DIST 27 15 15 0 TOMA, BEN - DIST 27 13 13 0 KISSINGER, DON - DIST 27 29 29 0 LIVINGSTON, DAVID - DIST 28 25 25 0 PINGERELLI, BEVERLY - DIST 28 27 27 0 MONTENEGRO, STEP HANNE BLAIR - DIST 29 12 12 0 SMITH, AUSTIN - DIST 29 15 15 0 TOTAL 227 227 0 Comments for why a discrepancy occurred: **Race Category: STATEWIDE BALLOT MEASURE** **Race Category: STA					
TRAVERS, ANASTASIA "STACEY" - DIST 12					
TRAVERS, ANASTASIA "STACEY" - DIST 12	CONTRERAS, PATRICIA "PATTY" - DIST	12 9		9	0
HARRIS, LIZ - DIST 13					0
WILLOUGHBY, JULIE - DIST 13					
PAWLIK, JENNIFER - DIST 13					
GRANTHAM, TRAVIS - DIST 14					
HENDRIX, LAURIN - DIST 14				4	0
HENDRIX, LAURIN - DIST 14	GRANTHAM, TRAVIS - DIST	14 0		0	0
REESE, BRANDY - DIST 14					0
HUDELSON, ROB - DIST 16		_			_
MARTINEZ, TERESA - DIST 16					
SEAMAN, KEITH - DIST 16 0 0 0 0 PENA, MICHELE - DIST 23 0 0 0 LUGO, JESUS JR DIST 23 0 0 0 SANDOVAL, MARIANA - DIST 23 0 0 0 PAYNE, KEVIN - DIST 27 15 15 0 TOMA, BEN - DIST 27 13 13 0 KISSINGER, DON - DIST 27 29 29 0 LIVINGSTON, DAVID - DIST 28 25 25 0 PINGERELLI, BEVERLY - DIST 28 27 27 0 HOLBROOK, STEPHANIE BLAIR - DIST 28 14 14 0 MONTENEGRO, STEVE - DIST 29 12 12 0 SMITH, AUSTIN - DIST 29 11 11 0 PODEYN, SCOTT - DIST 29 15 15 0 TOTAL 227 227 0 Comments for why a discrepancy occurred: Race Category: STATEWIDE BALLOT MEASURE Race: PROPOSITION 129 Candidate's Hand Count Total Machine Total Absolute Difference PROP 129 - VES 103 103 0 PROP 129 - NO 78 78 0 TOTAL 181 181 0					
PENA, MICHELE - DIST 23	MARTINEZ, TERESA - DIST			0	0
PENA, MICHELE - DIST 23	SEAMAN. KEITH - DIST	16 0		0	0
LUGO, JESUS JR DIST 23					
SANDOVAL, MARIANA - DIST 23 0 0 0 0 PAYNE, KEVIN - DIST 27 15 15 0 TOMA, BEN - DIST 27 13 13 0 KISSINGER, DON - DIST 27 29 29 0 LIVINGSTON, DAVID - DIST 28 25 25 0 PINGERELLI, BEVERLY - DIST 28 27 27 0 HOLBROOK, STEPHANIE BLAIR - DIST 28 14 14 0 MONTENEGRO, STEVE - DIST 29 12 12 0 SMITH, AUSTIN - DIST 29 11 11 0 PODEYN, SCOTT - DIST 29 15 15 0 TOTAL 227 227 0 Comments for why a discrepancy occurred: Race Category: STATEWIDE BALLOT MEASURE Race: PROPOSITION 129 Candidate's Hand Count Total Machine Total Absolute Difference PROP 129 - YES 103 103 0 PROP 129 - NO 78 78 0 TOTAL 181 181 0					-
PAYNE, KEVIN - DIST 27 TOMA, BEN - DIST 27 13 13 0 KISSINGER, DON - DIST 27 29 29 0 LIVINGSTON, DAVID - DIST 28 25 25 0 PINGERELLI, BEVERLY - DIST 28 44 44 40 MONTENEGRO, STEPHANIE BLAIR - DIST 28 MONTENEGRO, STEVE - DIST 29 SMITH, AUSTIN - DIST 29 TOTAL PODEYN, SCOTT - DIST 29 TOTAL Comments for why a discrepancy occurred: Race Category: STATEWIDE BALLOT MEASURE PROP 129 - YES PROP 129 - NO TOTAL 181 13 0 0 0 0 0 0 0 0 0 0 0 0 0					
TOMA, BEN - DIST 27 13 13 0 KISSINGER, DON - DIST 27 29 29 0 LIVINGSTON, DAVID - DIST 28 25 25 0 PINGERELLI, BEVERLY - DIST 28 27 27 0 HOLBROOK, STEPHANIE BLAIR - DIST 28 14 14 0 MONTENEGRO, STEVE - DIST 29 12 12 0 SMITH, AUSTIN - DIST 29 11 11 0 PODEYN, SCOTT - DIST 29 15 15 0 TOTAL 227 227 0 Comments for why a discrepancy occurred: Race Category: STATEWIDE BALLOT MEASURE Race: PROPOSITION 129 Candidate's Hand Count Total Machine Total Absolute Difference PROP 129 - YES 103 103 0 PROP 129 - NO 78 78 78 0	·				
KISSINGER, DON - DIST 27 29 29 0	PAYNE, KEVIN - DIST				0
KISSINGER, DON - DIST 27 29 29 0	TOMA, BEN - DIST	27 13	3	13	0
LIVINGSTON, DAVID - DIST 28 25 25 0					
PINGERELLI, BEVERLY - DIST 28 27 27 0 HOLBROOK, STEPHANIE BLAIR - DIST 28 14 14 0 MONTENEGRO, STEVE - DIST 29 12 12 0 SMITH, AUSTIN - DIST 29 11 11 0 PODEYN, SCOTT - DIST 29 15 15 0 TOTAL 227 227 0 Comments for why a discrepancy occurred: Race Category: STATEWIDE BALLOT MEASURE Race: PROPOSITION 129 Candidate's Hand Count Total Machine Total Absolute Difference PROP 129 - YES 103 103 0 PROP 129 - NO 78 78 0 TOTAL 181 181 0		_			-
HOLBROOK, STEPHANIE BLAIR - DIST 28					
MONTENEGRO, STEVE - DIST 29 12 12 0					
MONTENEGRO, STEVE - DIST 29 12 12 0	HOLBROOK, STEPHANIE BLAIR - DIST	28 14	<u> </u>	14	0
SMITH, AUSTIN - DIST 29		_			0
PODEYN, SCOTT - DIST 29 15 15 0 TOTAL 227 227 0 Comments for why a discrepancy occurred: Race Category: STATEWIDE BALLOT MEASURE Race: PROPOSITION 129 Candidate's Hand Count Total Machine Total Absolute Difference PROP 129 - YES 103 103 0 PROP 129 - NO 78 78 0 TOTAL 181 181 0					
TOTAL 227 227 0 Comments for why a discrepancy occurred: Race Category: STATEWIDE BALLOT MEASURE Candidate's Hand Count Total Machine Total Absolute Difference PROP 129 - YES 103 103 0 PROP 129 - NO 78 78 0 TOTAL 181 181 0					
Comments for why a discrepancy occurred: Race Category: STATEWIDE BALLOT MEASURE Candidate's Hand Count Total Machine Total Absolute Difference PROP 129 - YES 103 103 0 PROP 129 - NO 78 78 0 TOTAL 181 181 0					
Race Category: STATEWIDE BALLOT MEASURE Candidate's Hand Count Total Machine Total Absolute Difference PROP 129 - YES 103 103 0 PROP 129 - NO 78 78 0 TOTAL 181 181 0		AL 22	7	227	0
Race Category: STATEWIDE BALLOT MEASURE Candidate's Hand Count Total Machine Total Absolute Difference PROP 129 - YES 103 103 0 PROP 129 - NO 78 78 0 TOTAL 181 181 0	Comments for why a discrepancy occurred:				
Candidate's Hand Count Total Machine Total Absolute Difference PROP 129 - YES 103 103 0 PROP 129 - NO 78 78 0 TOTAL 181 181 0			Race.	PROPOSITION 12	9
PROP 129 - YES 103 103 0 PROP 129 - NO 78 78 0 TOTAL 181 181 0		Va Harral Co			
PROP 129 - NO 78 78 0 TOTAL 181 181 0					
TOTAL 181 181 0					_
TOTAL 181 181 0	PROP 129 -	NO 78	<u> </u>	78	0
					0
AND THE STATE OF T					

EV Batch# 44 #per Batch: 199 Date of Election: November 8, 2022

Race Category: FEDERAL CANDIDATE	Race:	US REPRESENTAT	TVE
	Hand Count Total	Machine Total	Absolute Difference
SCHWEIKERT, DAVID - DIST 1	28	28	0
HODGE, JEVIN D DIST 1	50	50	0
CRANE, ELI - DIST 2	0	0	0
O'HALLERAN, TOM - DIST 2	0	0	0
ZINK, JEFF NELSON - DIST 3		2	0
GALLEGO, RUBEN - DIST 3		6	0
COOPER, KELLY - DIST 4	15	15	0
STANTON, GREG - DIST 4	34	34	0
BIGGS, ANDY - DIST 5	5	5	0
RAMOS, JAVIER GARCIA - DIST 5	2	2	0
SMITH, CLINT WILLIAM - DIST 5	0	0	0
POZZOLO, LUIS - DIST 7 GRIJALVA, RAUL - DIST 7	0	0	0
TOTAL	142	142	0
Comments for why a discrepancy occurred:	142	142	U
Race Category: STATEWIDE CANDIDATE	Race.	GOVERNOR	
	Hand Count Total	Machine Total	Absolute Difference
LAKE, KARI	68	68	0
HOBBS, KATIE		127	0
TOTAL	195	195	0
Comments for why a discrepancy occurred:			
Race Category: STATE LEGISLATIVE		STATE REPRESEN	TATIVE
Candidate's	Hand Count Total		Absolute Difference
LAMAR, CHRISTIAN - DIST 2	1	1	0
WILMETH, JUSTIN - DIST 2		0	0
SCHWIEBERT, JUDY - DIST 2		2	0
GRESS, MATT - DIST 4	11	11	0
SYMS, MARIA - DIST 4	12	12	0
TERECH, LAURA - DIST 4	21	21	0
TREADWELL, JENNIFER "JENN" - DIST 5	0	0	0
LONGDON, JENNIFER - DIST 5		1	0
SHAH, AMISH - DIST 5		0	0
DARROW, CADEN - DIST 8		16	0
LOUGHRIGE, BILL - DIST 8 HERNANDEZ, MELODY - DIST 8		13 20	0
SALMAN, ATHENA - DIST 8		23	0
MENDOZA, MARY ANN - DIST 9		8	0
PEARCE, KATHY - DIST 9	8	8	0
AUSTIN, LORENA - DIST 9	14	14	0
BLATTMAN, SETH - DIST 9	14	14	0
HEAP, JUSTIN - DIST 10	0	0	0
PARKER, BARBARA ROWLEY - DIST 10	0	0	0
HUNTER, HELEN - DIST 10	0	0	0
PENA M., TATIANA - DIST 11	1	1	0
DE LOS SANTOS, OSCAR - DIST 11	2	2	0
QUINONEZ, MARCELINO - DIST 11	2	2	0
CHASTON, JAMES "JIM" - DIST 12	7	7	0
ROE, TERRY - DIST 12	7	7	0
CONTRERAS, PATRICIA "PATTY" - DIST 12	14	14	0
TRAVERS, ANASTASIA "STACEY" - DIST 12	14	14	0
HARRIS, LIZ - DIST 13	3	3	0
WILLOUGHBY, JULIE - DIST 13	3	3	0
PAWLIK, JENNIFER - DIST 13	1	1	0
GRANTHAM, TRAVIS - DIST 14	0	0	0
HENDRIX, LAURIN - DIST 14	2	2	0
REESE, BRANDY - DIST 14		<u>1</u> 0	0
HUDELSON, ROB - DIST 16 MARTINEZ, TERESA - DIST 16	0	0	0
SEAMAN, KEITH - DIST 16	0	0	0
PENA, MICHELE - DIST 23	1	1	0
LUGO, JESUS JR DIST 23	0	0	0
SANDOVAL, MARIANA - DIST 23	0	0	0
PAYNE, KEVIN - DIST 27	7	7	0
TOMA, BEN - DIST 27	8	8	0
KISSINGER, DON - DIST 27	9	9	0
LIVINGSTON, DAVID - DIST 28		2	0
PINGERELLI, BEVERLY - DIST 28	1	1	0
HOLBROOK, STEPHANIE BLAIR - DIST 28	5	5	0
MONTENEGRO, STEVE - DIST 29	5	5	0
SMITH, AUSTIN - DIST 29	6	6	0
PODEYN, SCOTT - DIST 29	6	6	0
TOTAL	271	271	0
Comments for why a discrepancy occurred:			
Race Category: STATEWIDE BALLOT MEASURE		PROPOSITION 12	
	Hand Count Total		Absolute Difference
PROP 129 - YES		92	0
PROP 129 - NO		89	0
TOTAL Comments for why a discrepancy occurred:	181	181	0
Comments for why a discrepancy occurred.			

EV Batch# **35** #per Batch: **198** Date of Election: **November 8, 2022**

Race Category: FEDERAL CANDIDATE		US REPRESENTAT	
	Hand Count Total		Absolute Difference
SCHWEIKERT, DAVID - DIST 1		10	0
HODGE, JEVIN D DIST 1 CRANE, ELI - DIST 2		23 0	0 0
O'HALLERAN, TOM - DIST 2	0	0	0
ZINK, JEFF NELSON - DIST 3	11	11	0
GALLEGO, RUBEN - DIST 3	30	30	0
COOPER, KELLY - DIST 4	1	1	0
STANTON, GREG - DIST 4	4	4	0
BIGGS, ANDY - DIST 5 RAMOS, JAVIER GARCIA - DIST 5	0 0	0	0
SMITH, CLINT WILLIAM - DIST 5	0	0	0
POZZOLO, LUIS - DIST 7		1	0
GRIJALVA, RAUL - DIST 7		0	0
TOTAL	80	80	0
Comments for why a discrepancy occurred:	D	COVERNIOR	
Race Category: STATEWIDE CANDIDATE	Hand Count Total	GOVERNOR Machine Total	Absolute Difference
LAKE, KARI		84	0
HOBBS, KATIE	111	111	0
TOTAL		195	0
Comments for why a discrepancy occurred:			
Race Category: STATE LEGISLATIVE		STATE REPRESEN	
	Hand Count Total		Absolute Difference
LAMAR, CHRISTIAN - DIST 2 WILMETH, JUSTIN - DIST 2	8 11	8 11	0
SCHWIEBERT, JUDY - DIST 2	11	11 19	0
GRESS, MATT - DIST 4	3	3	0
SYMS, MARIA - DIST 4	5	5	0
TERECH, LAURA - DIST 4	11	11	0
TREADWELL, JENNIFER "JENN" - DIST 5	0	0	0
LONGDON, JENNIFER - DIST 5	5	5	0
SHAH, AMISH - DIST 5 DARROW, CADEN - DIST 8	<u>4</u> 3	<u>4</u> 3	0
LOUGHRIGE, BILL - DIST 8	3	3	0
HERNANDEZ, MELODY - DIST 8		4	0
SALMAN, ATHENA - DIST 8	5	5	0
MENDOZA, MARY ANN - DIST 9	0	0	0
PEARCE, KATHY - DIST 9		0	0
AUSTIN, LORENA - DIST 9	0	0	0
BLATTMAN, SETH - DIST 9		0	0
HEAP, JUSTIN - DIST 10 PARKER, BARBARA ROWLEY - DIST 10	0	0	0
HUNTER, HELEN - DIST 10		1	0
PENA M., TATIANA - DIST 11	12	12	0
DE LOS SANTOS, OSCAR - DIST 11	18	18	0
QUINONEZ, MARCELINO - DIST 11	22	22	0
CHASTON, JAMES "JIM" - DIST 12	1	1	0
ROE, TERRY - DIST 12	1	1	0
CONTRERAS, PATRICIA "PATTY" - DIST 12 TRAVERS, ANASTASIA "STACEY" - DIST 12	2 1	2 1	0
HARRIS, LIZ - DIST 13	0	0	0
WILLOUGHBY, JULIE - DIST 13	0	0	0
PAWLIK, JENNIFER - DIST 13	0	0	0
GRANTHAM, TRAVIS - DIST 14	0	0	0
HENDRIX, LAURIN - DIST 14	0	0	0
REESE, BRANDY - DIST 14	0	0	0
HUDELSON, ROB - DIST 16 MARTINEZ, TERESA - DIST 16	<u> </u>	0	0
SEAMAN, KEITH - DIST 16	0	0	0
PENA, MICHELE - DIST 23	0	0	0
LUGO, JESUS JR DIST 23	0	0	0
SANDOVAL, MARIANA - DIST 23	0	0	0
PAYNE, KEVIN - DIST 27	44	44	0
TOMA, BEN - DIST 27	42	42	0
KISSINGER, DON - DIST 27 LIVINGSTON, DAVID - DIST 28	<u>19</u> 5	<u>19</u> 5	0
PINGERELLI, BEVERLY - DIST 28	7	7	0
HOLBROOK, STEPHANIE BLAIR - DIST 28	6	6	0
MONTENEGRO, STEVE - DIST 29	0	0	0
SMITH, AUSTIN - DIST 29	0	0	0
PODEYN, SCOTT - DIST 29		0	0
TOTAL	262	262	0
Comments for why a discrepancy occurred: Race Category: STATEWIDE BALLOT MEASURE	Paca	PROPOSITION 12	9
	Hand Count Total	Machine Total	Absolute Difference
PROP 129 - YES		95	0
PROP 129 - NO	100	100	0
TOTAL	195	195	0
Comments for why a discrepancy occurred:			

EARLY VOTING (EV) BALLOT AUDIT HAND COUNT REPORT - OPTICAL SCAN BALLOTS EV Batch# 28 #per Batch: 200 Date of Election: November 8, 2022 Race: US REPRESENTATIVE Race Category: FEDERAL CANDIDA Candidate's Hand Count Total **Absolute Difference Machine Total** SCHWEIKERT, DAVID - DIST 1 **HODGE, JEVIN D. - DIST 1** CRANE, ELI - DIST 2 O'HALLERAN, TOM - DIST 2 **ZINK, JEFF NELSON - DIST 3 GALLEGO, RUBEN - DIST 3 COOPER, KELLY - DIST 4** STANTON, GREG - DIST 4 BIGGS, ANDY - DIST 5 **RAMOS, JAVIER GARCIA - DIST 5 SMITH, CLINT WILLIAM - DIST 5** POZZOLO, LUIS - DIST 7 n n n **GRIJALVA, RAUL - DIST 7** TOTAL Comments for why a discrepancy occurred Race Category: STATEWIDE CANDIDATE Race: GOVERNOR Candidate's Hand Count Total Machine Total **Absolute Difference** LAKE, KARI HOBBS, KATIE TOTAL Comments for why a discrepancy occurred: Race: STATE REPRESENTATIVE Race Category: STATE LI **Absolute Difference** Candidate's Hand Count Total Machine Total **LAMAR, CHRISTIAN - DIST 2** WILMETH, JUSTIN - DIST 2 **SCHWIEBERT, JUDY - DIST 2 GRESS, MATT - DIST 4** SYMS, MARIA - DIST 4 **TERECH, LAURA - DIST 4** TREADWELL, JENNIFER "JENN" - DIST 5 **LONGDON, JENNIFER - DIST 5** SHAH, AMISH - DIST 5 **DARROW, CADEN - DIST 8 LOUGHRIGE, BILL - DIST 8 HERNANDEZ, MELODY - DIST 8 SALMAN, ATHENA - DIST 8** MENDOZA, MARY ANN - DIST 9 PEARCE, KATHY - DIST 9 **AUSTIN, LORENA - DIST 9** BLATTMAN, SETH - DIST 9 **HEAP, JUSTIN - DIST 10** PARKER, BARBARA ROWLEY - DIST 10 **HUNTER, HELEN - DIST 10** PENA M., TATIANA - DIST 11 **DE LOS SANTOS, OSCAR - DIST 11** O **QUINONEZ, MARCELINO - DIST 11** CHASTON, JAMES "JIM" - DIST 12 **ROE, TERRY - DIST 12** CONTRERAS, PATRICIA "PATTY" - DIST 12 TRAVERS, ANASTASIA "STACEY" - DIST 12 HARRIS, LIZ - DIST 13 WILLOUGHBY, JULIE - DIST 13 **PAWLIK, JENNIFER - DIST 13 GRANTHAM, TRAVIS - DIST 14 HENDRIX, LAURIN - DIST 14 REESE, BRANDY - DIST 14 HUDELSON, ROB - DIST 16 MARTINEZ, TERESA - DIST 16 SEAMAN, KEITH - DIST 16** PENA, MICHELE - DIST 23 LUGO, JESUS JR. - DIST 23 **SANDOVAL, MARIANA - DIST 23** PAYNE, KEVIN - DIST 27 TOMA, BEN - DIST 27 **KISSINGER. DON - DIST 27 LIVINGSTON, DAVID - DIST 28 PINGERELLI, BEVERLY - DIST 28 HOLBROOK, STEPHANIE BLAIR - DIST 28 MONTENEGRO, STEVE - DIST 29 SMITH. AUSTIN - DIST 29 PODEYN, SCOTT - DIST 29** n **TOTAL**

Race Category: STATEWIDE BALLOT MEA	SURE	Race:	PROPOSITION 129	
	Candidate's	Hand Count Total	Machine Total	Absolute Difference
F	PROP 129 - YES	93	93	0
	PROP 129 - NO	91	91	0
	TOTAL	184	184	0
Comments for why a discrepancy occurred:		•		

EARLY VOTING (EV) BALLOT AUDIT HAND COUNT REPORT - OPTICAL SCAN BALLOTS EV Batch# 2 #per Batch: 198 Date of Election: November 8, 2022 Race: US REPRESENTATIVE Race Category: FEDERAL CANDIDA Candidate's Hand Count Total **Absolute Difference Machine Total** SCHWEIKERT, DAVID - DIST 1 **HODGE, JEVIN D. - DIST 1** CRANE, ELI - DIST 2 O'HALLERAN, TOM - DIST 2 **ZINK, JEFF NELSON - DIST 3 GALLEGO, RUBEN - DIST 3 COOPER, KELLY - DIST 4** STANTON, GREG - DIST 4 BIGGS, ANDY - DIST 5 **RAMOS, JAVIER GARCIA - DIST 5 SMITH, CLINT WILLIAM - DIST 5** POZZOLO, LUIS - DIST 7 n **GRIJALVA, RAUL - DIST 7** TOTAL Comments for why a discrepancy occurred Race Category: STATEWIDE CANDIDATE Race: GOVERNOR Candidate's Hand Count Total Machine Total **Absolute Difference** LAKE, KARI HOBBS, KATIE **TOTAL** Comments for why a discrepancy occurred: Race: STATE REPRESENTATIVE Race Category: STATE LI **Absolute Difference** Candidate's Hand Count Total **Machine Total LAMAR, CHRISTIAN - DIST 2** WILMETH, JUSTIN - DIST 2 **SCHWIEBERT, JUDY - DIST 2 GRESS, MATT - DIST 4** SYMS, MARIA - DIST 4 **TERECH, LAURA - DIST 4** TREADWELL, JENNIFER "JENN" - DIST 5 **LONGDON, JENNIFER - DIST 5** SHAH, AMISH - DIST 5 **DARROW, CADEN - DIST 8 LOUGHRIGE, BILL - DIST 8 HERNANDEZ, MELODY - DIST 8 SALMAN, ATHENA - DIST 8** MENDOZA, MARY ANN - DIST 9 PEARCE, KATHY - DIST 9 **AUSTIN, LORENA - DIST 9 BLATTMAN, SETH - DIST 9 HEAP, JUSTIN - DIST 10** PARKER, BARBARA ROWLEY - DIST 10 **HUNTER, HELEN - DIST 10** PENA M., TATIANA - DIST 11 **DE LOS SANTOS, OSCAR - DIST 11 QUINONEZ, MARCELINO - DIST 11** CHASTON, JAMES "JIM" - DIST 12 **ROE, TERRY - DIST 12** CONTRERAS, PATRICIA "PATTY" - DIST 12 TRAVERS, ANASTASIA "STACEY" - DIST 12 O HARRIS, LIZ - DIST 13 **WILLOUGHBY, JULIE - DIST 13 PAWLIK, JENNIFER - DIST 13 GRANTHAM, TRAVIS - DIST 14 HENDRIX, LAURIN - DIST 14** O O **REESE, BRANDY - DIST 14 HUDELSON, ROB - DIST 16 MARTINEZ, TERESA - DIST 16** n **SEAMAN, KEITH - DIST 16** PENA, MICHELE - DIST 23 LUGO, JESUS JR. - DIST 23 **SANDOVAL, MARIANA - DIST 23** PAYNE, KEVIN - DIST 27 TOMA, BEN - DIST 27 **KISSINGER, DON - DIST 27 LIVINGSTON, DAVID - DIST 28 PINGERELLI, BEVERLY - DIST 28 HOLBROOK, STEPHANIE BLAIR - DIST 28 MONTENEGRO, STEVE - DIST 29 SMITH. AUSTIN - DIST 29 PODEYN, SCOTT - DIST 29** TOTAL Comments for why a discrepancy occurred: Race: PROPOSITION 129 Race Category: STATEWIDE BALLOT M **Candidate's Hand Count Total Absolute Difference** Machine Total **PROP 129 - YES PROP 129 - NO**

ΤΩΤΔΙ

EARLY VOTING (EV) BALLOT AUDIT HAND COUNT REPORT - OPTICAL SCAN BALLOTS EV Batch# 33 #per Batch: 200 Date of Election: November 8, 2022 Race: US REPRESENTATIVE Race Category: FEDERAL CANDIDA Candidate's Hand Count Total **Absolute Difference Machine Total** SCHWEIKERT, DAVID - DIST 1 **HODGE, JEVIN D. - DIST 1** CRANE, ELI - DIST 2 O'HALLERAN, TOM - DIST 2 **ZINK, JEFF NELSON - DIST 3 GALLEGO, RUBEN - DIST 3 COOPER, KELLY - DIST 4** STANTON, GREG - DIST 4 BIGGS, ANDY - DIST 5 **RAMOS, JAVIER GARCIA - DIST 5 SMITH, CLINT WILLIAM - DIST 5** POZZOLO, LUIS - DIST 7 n **GRIJALVA, RAUL - DIST 7** TOTAL Comments for why a discrepancy occurred Race Category: STATEWIDE CANDIDATE Race: GOVERNOR Candidate's Hand Count Total Machine Total **Absolute Difference** LAKE, KARI HOBBS, KATIE **TOTAL** Comments for why a discrepancy occurred: Race: STATE REPRESENTATIVE Race Category: STATE LI **Absolute Difference** Candidate's Hand Count Total **Machine Total LAMAR, CHRISTIAN - DIST 2** WILMETH, JUSTIN - DIST 2 **SCHWIEBERT, JUDY - DIST 2 GRESS, MATT - DIST 4** SYMS, MARIA - DIST 4 **TERECH, LAURA - DIST 4** TREADWELL, JENNIFER "JENN" - DIST 5 **LONGDON, JENNIFER - DIST 5** SHAH, AMISH - DIST 5 **DARROW, CADEN - DIST 8 LOUGHRIGE, BILL - DIST 8 HERNANDEZ, MELODY - DIST 8 SALMAN, ATHENA - DIST 8** MENDOZA, MARY ANN - DIST 9 PEARCE, KATHY - DIST 9 **AUSTIN, LORENA - DIST 9 BLATTMAN, SETH - DIST 9 HEAP, JUSTIN - DIST 10** PARKER, BARBARA ROWLEY - DIST 10 **HUNTER, HELEN - DIST 10** PENA M., TATIANA - DIST 11 **DE LOS SANTOS, OSCAR - DIST 11 QUINONEZ, MARCELINO - DIST 11** CHASTON, JAMES "JIM" - DIST 12 **ROE, TERRY - DIST 12** CONTRERAS, PATRICIA "PATTY" - DIST 12 TRAVERS, ANASTASIA "STACEY" - DIST 12 O HARRIS, LIZ - DIST 13 **WILLOUGHBY, JULIE - DIST 13 PAWLIK, JENNIFER - DIST 13 GRANTHAM, TRAVIS - DIST 14 HENDRIX, LAURIN - DIST 14** O **REESE, BRANDY - DIST 14 HUDELSON, ROB - DIST 16 MARTINEZ, TERESA - DIST 16** n **SEAMAN, KEITH - DIST 16** PENA, MICHELE - DIST 23 LUGO, JESUS JR. - DIST 23 **SANDOVAL, MARIANA - DIST 23** PAYNE, KEVIN - DIST 27 TOMA, BEN - DIST 27 **KISSINGER, DON - DIST 27 LIVINGSTON, DAVID - DIST 28** q **PINGERELLI, BEVERLY - DIST 28 HOLBROOK, STEPHANIE BLAIR - DIST 28 MONTENEGRO, STEVE - DIST 29 SMITH. AUSTIN - DIST 29 PODEYN, SCOTT - DIST 29** TOTAL Comments for why a discrepancy occurred: Race: PROPOSITION 129 Race Category: STATEWIDE BALLOT M **Candidate's Hand Count Total Absolute Difference** Machine Total **PROP 129 - YES PROP 129 - NO**

ΤΩΤΔΙ

EV Batch# 12 #per Batch: 195 Date of Election: November 8, 2022

SCHWEIKERT, DAVID - DIST 1 HODGE, JEVIN D DIST 1 CRANE, ELI - DIST 2 O'HALLERAN, TOM - DIST 2 ZINK, JEFF NELSON - DIST 3 GALLEGO, RUBEN - DIST 3 COOPER, KELLY - DIST 4 STANTON, GREG - DIST 4 BIGGS, ANDY - DIST 5 RAMOS, JAVIER GARCIA - DIST 5	20 0 0 4	Machine Total 16 20 0	0 0 0
HODGE, JEVIN D DIST 1 CRANE, ELI - DIST 2 O'HALLERAN, TOM - DIST 2 ZINK, JEFF NELSON - DIST 3 GALLEGO, RUBEN - DIST 3 COOPER, KELLY - DIST 4 STANTON, GREG - DIST 4 BIGGS, ANDY - DIST 5 RAMOS, JAVIER GARCIA - DIST 5	20 0 0 4	20 0	0
CRANE, ELI - DIST 2 O'HALLERAN, TOM - DIST 2 ZINK, JEFF NELSON - DIST 3 GALLEGO, RUBEN - DIST 3 COOPER, KELLY - DIST 4 STANTON, GREG - DIST 4 BIGGS, ANDY - DIST 5 RAMOS, JAVIER GARCIA - DIST 5	0 0 4	0	0
O'HALLERAN, TOM - DIST 2 ZINK, JEFF NELSON - DIST 3 GALLEGO, RUBEN - DIST 3 COOPER, KELLY - DIST 4 STANTON, GREG - DIST 4 BIGGS, ANDY - DIST 5 RAMOS, JAVIER GARCIA - DIST 5	0 4		_
ZINK, JEFF NELSON - DIST 3 GALLEGO, RUBEN - DIST 3 COOPER, KELLY - DIST 4 STANTON, GREG - DIST 4 BIGGS, ANDY - DIST 5 RAMOS, JAVIER GARCIA - DIST 5	4		l 0
GALLEGO, RUBEN - DIST 3 COOPER, KELLY - DIST 4 STANTON, GREG - DIST 4 BIGGS, ANDY - DIST 5 RAMOS, JAVIER GARCIA - DIST 5		4	0
COOPER, KELLY - DIST 4 STANTON, GREG - DIST 4 BIGGS, ANDY - DIST 5 RAMOS, JAVIER GARCIA - DIST 5		8	0
BIGGS, ANDY - DIST 5 RAMOS, JAVIER GARCIA - DIST 5		16	0
RAMOS, JAVIER GARCIA - DIST 5		25	0
	34	34	0
		26	0
SMITH, CLINT WILLIAM - DIST 5		6	0
POZZOLO, LUIS - DIST 7		1	0
GRIJALVA, RAUL - DIST 7		1	0
TOTAL	157	157	0
Comments for why a discrepancy occurred: Race Category: STATEWIDE CANDIDATE	Paca	GOVERNOR	
	Hand Count Total		Absolute Difference
LAKE, KAR		89	0
HOBBS, KATIE		103	0
TOTAL		192	0
Comments for why a discrepancy occurred:			
Race Category: STATE LEGISLATIVE		STATE REPRESEN	
Candidate's	Hand Count Total		Absolute Difference
LAMAR, CHRISTIAN - DIST 2		3	0
WILMETH, JUSTIN - DIST 2		3	0
SCHWIEBERT, JUDY - DIST 2		4	0
GRESS, MATT - DIST 4		5	0
SYMS, MARIA - DIST 4		5 9	0
TERECH, LAURA - DIST 4 TREADWELL, JENNIFER "JENN" - DIST 5		1	0
LONGDON, JENNIFER - DIST 5		1	0
SHAH, AMISH - DIST 5		2	0
DARROW, CADEN - DIST 8		0	0
LOUGHRIGE, BILL - DIST 8		0	0
HERNANDEZ, MELODY - DIST 8		3	0
SALMAN, ATHENA - DIST 8		4	0
MENDOZA, MARY ANN - DIST 9	1	1	0
PEARCE, KATHY - DIST 9	1	1	0
AUSTIN, LORENA - DIST 9		1	0
BLATTMAN, SETH - DIST 9		1	0
HEAP, JUSTIN - DIST 10		10	0
PARKER, BARBARA ROWLEY - DIST 10		11	0
HUNTER, HELEN - DIST 10		5	0
PENA M., TATIANA - DIST 11 DE LOS SANTOS, OSCAR - DIST 11		2 3	0
QUINONEZ, MARCELINO - DIST 11		3	0
CHASTON, JAMES "JIM" - DIST 12		5	0
ROE, TERRY - DIST 12		4	0
CONTRERAS, PATRICIA "PATTY" - DIST 12		12	0
TRAVERS, ANASTASIA "STACEY" - DIST 12		13	0
HARRIS, LIZ - DIST 13		20	0
WILLOUGHBY, JULIE - DIST 13		21	0
PAWLIK, JENNIFER - DIST 13		25	0
GRANTHAM, TRAVIS - DIST 14		7	0
HENDRIX, LAURIN - DIST 14		8	0
REESE, BRANDY - DIST 14		7	0
HUDELSON, ROB - DIST 16		0	0
MARTINEZ, TERESA - DIST 16 SEAMAN, KEITH - DIST 16		0	0
PENA, MICHELE - DIST 23		0	0
LUGO, JESUS JR DIST 23		1	0
SANDOVAL, MARIANA - DIST 23		1	0
PAYNE, KEVIN - DIST 27		0	0
TOMA, BEN - DIST 27		0	0
KISSINGER, DON - DIST 27	2	2	0
LIVINGSTON, DAVID - DIST 28		0	0
PINGERELLI, BEVERLY - DIST 28		0	0
HOLBROOK, STEPHANIE BLAIR - DIST 28		0	0
MONTENEGRO, STEVE - DIST 29		5	0
SMITH, AUSTIN - DIST 29		5	0
PODEYN, SCOTT - DIST 29		9	0
TOTAL	. 223	223	0
Comments for why a discrepancy occurred: Race Category: STATEWIDE BALLOT MEASURE	Paca	PROPOSITION 12	q
	Hand Count Total	Machine Total	Absolute Difference
PROP 129 - YES		105	0
		71	0
PROP 129 - NO			
PROP 129 - NO TOTAL Comments for why a discrepancy occurred:	176	176	0

EARLY VOTING (EV) BALLOT AUDIT HAND COUNT REPORT - OPTICAL SCAN BALLOTS Date of Election: November 8, 2022 EV Batch# **47** #per Batch: **198**

Race Category: FEDERAL CANDIDATE	AL CANDIDATE RACE: US REPRESENTATIVE			
Candidate's	Hand Count Total	Machine Total	Absolute Difference	
SCHWEIKERT, DAVID - DIST 1	7	7	0	
HODGE, JEVIN D DIST 1	7	7	0	
CRANE, ELI - DIST 2	0	0	0	
O'HALLERAN, TOM - DIST 2	0	0	0	
ZINK, JEFF NELSON - DIST 3	4	4	0	
GALLEGO, RUBEN - DIST 3	14	14	0	
COOPER, KELLY - DIST 4	5	5	0	
STANTON, GREG - DIST 4	12	12	0	
BIGGS, ANDY - DIST 5	54	54	0	
RAMOS, JAVIER GARCIA - DIST 5	34	34	0	
SMITH, CLINT WILLIAM - DIST 5	8	8	0	
POZZOLO, LUIS - DIST 7	7	7	0	
GRIJALVA, RAUL - DIST 7	4	4	0	
TOTAL	156	156	0	
Comments for why a discrepancy occurred:			-	

Comments for why a discrepancy occurred:

Race Category: STATEWIDE CANDIDATE		Race:	GOVERNOR	
	Candidate's	Hand Count Total	Machine Total	Absolute Difference
	LAKE, KARI	82	82	0
	HOBBS, KATIE	111	111	0
	TOTAL	193	193	0

Comments for why a discrepancy occurred:

Comments for why a discrepancy occurred: Race Category: STATE LEGISLATIVE	Race:	STATE REPRESEN	TATIVE
	Hand Count Total		Absolute Difference
LAMAR, CHRISTIAN - DIST 2	1	1	0
WILMETH, JUSTIN - DIST 2	0	0	0
SCHWIEBERT, JUDY - DIST 2	1	1	0
GRESS, MATT - DIST 4	2	2	0
SYMS, MARIA - DIST 4	1	1	0
	0	0	0
TERECH, LAURA - DIST 4 TREADWELL, JENNIFER "JENN" - DIST 5	_	_	0
	4	4	0
LONGDON, JENNIFER - DIST 5	<u>8</u> 7	<u> </u>	_
SHAH, AMISH - DIST 5			0
DARROW, CADEN - DIST 8	0	0	0
LOUGHRIGE, BILL - DIST 8	0	0	0
HERNANDEZ, MELODY - DIST 8	0	0	0
SALMAN, ATHENA - DIST 8	0	0	0
MENDOZA, MARY ANN - DIST 9	1	1	0
PEARCE, KATHY - DIST 9	1	1	0
AUSTIN, LORENA - DIST 9	0	0	0
BLATTMAN, SETH - DIST 9	0	0	0
HEAP, JUSTIN - DIST 10	2	2	0
PARKER, BARBARA ROWLEY - DIST 10	3	3	0
HUNTER, HELEN - DIST 10	4	4	0
PENA M., TATIANA - DIST 11	2	2	0
DE LOS SANTOS, OSCAR - DIST 11	5	5	0
QUINONEZ, MARCELINO - DIST 11	6	6	0
CHASTON, JAMES "JIM" - DIST 12	3	3	0
ROE, TERRY - DIST 12	2	2	0
CONTRERAS, PATRICIA "PATTY" - DIST 12	11	11	0
TRAVERS, ANASTASIA "STACEY" - DIST 12	9	9	0
HARRIS, LIZ - DIST 13	2	2	0
WILLOUGHBY, JULIE - DIST 13	2	2	0
PAWLIK, JENNIFER - DIST 13	7	7	0
GRANTHAM, TRAVIS - DIST 14	39	39	0
HENDRIX, LAURIN - DIST 14	38	38	0
REESE, BRANDY - DIST 14	35	35	0
HUDELSON, ROB - DIST 16	0	0	0
MARTINEZ, TERESA - DIST 16	0	0	0
SEAMAN, KEITH - DIST 16	0	0	0
PENA, MICHELE - DIST 23		8	0
LUGO, JESUS JR DIST 23	6	6	0
SANDOVAL, MARIANA - DIST 23	8	8	0
PAYNE, KEVIN - DIST 27	1	1	0
TOMA, BEN - DIST 27	1	1	0
KISSINGER, DON - DIST 27	2	2	0
LIVINGSTON, DAVID - DIST 28	1	1	0
PINGERELLI, BEVERLY - DIST 28	1	1	0
HOLBROOK, STEPHANIE BLAIR - DIST 28	0	0	0
MONTENEGRO, STEVE - DIST 29	1	1	0
SMITH, AUSTIN - DIST 29	1	1	0
PODEYN, SCOTT - DIST 29	10	10	0
TOTAL		236	0
IUIAL	230	230	U

Race Category: STATEWIDE BALLOT ME	MEASURE Race: P		PROPOSITION 12	9
	Machine Total	Absolute Difference		
	PROP 129 - YES	91	91	0
	PROP 129 - NO	84	84	0
	TOTAL	175	175	0
Comments for why a discrepancy occurred:				

EARLY VOTING (EV) BALLOT AUDIT HAND COUNT REPORT - OPTICAL SCAN BALLOTS EV Batch# 5 #per Batch: 199 Date of Election: November 8, 2022 Race: US REPRESENTATIVE Race Category: FEDERAL CANDIDA Candidate's Hand Count Total **Absolute Difference Machine Total** SCHWEIKERT, DAVID - DIST 1 **HODGE, JEVIN D. - DIST 1** CRANE, ELI - DIST 2 O'HALLERAN, TOM - DIST 2 **ZINK, JEFF NELSON - DIST 3 GALLEGO, RUBEN - DIST 3 COOPER, KELLY - DIST 4** STANTON, GREG - DIST 4 BIGGS, ANDY - DIST 5 **RAMOS, JAVIER GARCIA - DIST 5 SMITH, CLINT WILLIAM - DIST 5** POZZOLO, LUIS - DIST 7 n n n **GRIJALVA, RAUL - DIST 7** TOTAL Comments for why a discrepancy occurred Race Category: STATEWIDE CANDIDATE Race: GOVERNOR Candidate's Hand Count Total Machine Total **Absolute Difference** LAKE, KARI HOBBS, KATIE **TOTAL** Comments for why a discrepancy occurred: Race: STATE REPRESENTATIVE Race Category: STATE LI **Absolute Difference** Candidate's Hand Count Total **Machine Total LAMAR, CHRISTIAN - DIST 2** WILMETH, JUSTIN - DIST 2 **SCHWIEBERT, JUDY - DIST 2 GRESS, MATT - DIST 4** SYMS, MARIA - DIST 4 **TERECH, LAURA - DIST 4** TREADWELL, JENNIFER "JENN" - DIST 5 **LONGDON, JENNIFER - DIST 5** SHAH, AMISH - DIST 5 **DARROW, CADEN - DIST 8 LOUGHRIGE, BILL - DIST 8 HERNANDEZ, MELODY - DIST 8 SALMAN, ATHENA - DIST 8** MENDOZA, MARY ANN - DIST 9 PEARCE, KATHY - DIST 9 **AUSTIN, LORENA - DIST 9 BLATTMAN, SETH - DIST 9 HEAP, JUSTIN - DIST 10** PARKER, BARBARA ROWLEY - DIST 10 **HUNTER, HELEN - DIST 10** PENA M., TATIANA - DIST 11 **DE LOS SANTOS, OSCAR - DIST 11 QUINONEZ, MARCELINO - DIST 11** CHASTON, JAMES "JIM" - DIST 12 **ROE, TERRY - DIST 12** CONTRERAS, PATRICIA "PATTY" - DIST 12 TRAVERS, ANASTASIA "STACEY" - DIST 12 HARRIS, LIZ - DIST 13 **WILLOUGHBY, JULIE - DIST 13 PAWLIK, JENNIFER - DIST 13 GRANTHAM, TRAVIS - DIST 14 HENDRIX, LAURIN - DIST 14** O **REESE, BRANDY - DIST 14 HUDELSON, ROB - DIST 16 MARTINEZ, TERESA - DIST 16 SEAMAN, KEITH - DIST 16** PENA, MICHELE - DIST 23 LUGO, JESUS JR. - DIST 23 **SANDOVAL, MARIANA - DIST 23 PAYNE, KEVIN - DIST 27** TOMA, BEN - DIST 27 **KISSINGER, DON - DIST 27 LIVINGSTON, DAVID - DIST 28 PINGERELLI, BEVERLY - DIST 28 HOLBROOK, STEPHANIE BLAIR - DIST 28 MONTENEGRO, STEVE - DIST 29 SMITH. AUSTIN - DIST 29 PODEYN, SCOTT - DIST 29** TOTAL Comments for why a discrepancy occurred: Race: PROPOSITION 129 Race Category: STATEWIDE BALLOT M **Candidate's Hand Count Total Absolute Difference** Machine Total **PROP 129 - YES PROP 129 - NO** ΤΩΤΔΙ

EV Batch# 19 #per Batch: 200 Date of Election: November 8, 2022

EV Batch# 19 #per Batch:			November 8, 2022
Race Category: FEDERAL CANDIDATE	Race:	US REPRESENTAT	TIVE
	Hand Count Total		Absolute Difference
SCHWEIKERT, DAVID - DIST 1		19	0
HODGE, JEVIN D DIST 1			
		35	0
CRANE, ELI - DIST 2		0	0
O'HALLERAN, TOM - DIST 2	0	0	0
ZINK, JEFF NELSON - DIST 3	1	1	0
GALLEGO, RUBEN - DIST 3		6	0
			_
COOPER, KELLY - DIST 4		9	0
STANTON, GREG - DIST 4	22	22	0
BIGGS, ANDY - DIST 5	8	8	0
RAMOS, JAVIER GARCIA - DIST 5		6	0
			_
SMITH, CLINT WILLIAM - DIST 5		1	0
POZZOLO, LUIS - DIST 7	0	0	0
GRIJALVA, RAUL - DIST 7	1	1	0
TOTAL	108	108	0
Comments for why a discrepancy occurred:			
		001/501/00	
Race Category: STATEWIDE CANDIDATE		GOVERNOR	
Candidate's	Hand Count Total	Machine Total	Absolute Difference
LAKE, KAR	89	89	0
HOBBS, KATIE	108	108	0
TOTAL		197	
	19/	19/	0
Comments for why a discrepancy occurred:			
Race Category: STATE LEGISLATIVE	Race:	STATE REPRESEN	TATIVE
	Hand Count Total	Machine Total	Absolute Difference
LAMAR, CHRISTIAN - DIST 2		4	0
		-	
WILMETH, JUSTIN - DIST 2		4	0
SCHWIEBERT, JUDY - DIST 2		5	0
GRESS, MATT - DIST 4	12	12	0
SYMS, MARIA - DIST 4		9	0
TERECH, LAURA - DIST 4		11	0
			_
TREADWELL, JENNIFER "JENN" - DIST 5		3	0
LONGDON, JENNIFER - DIST 5	1	1	0
SHAH, AMISH - DIST 5	1	1	0
DARROW, CADEN - DIST 8		1	0
· · · · · · · · · · · · · · · · · · ·			-
LOUGHRIGE, BILL - DIST 8		2	0
HERNANDEZ, MELODY - DIST 8	12	12	0
SALMAN, ATHENA - DIST 8	13	13	0
MENDOZA, MARY ANN - DIST 9		3	0
	<u> </u>		
PEARCE, KATHY - DIST 9		4	0
AUSTIN, LORENA - DIST 9	5	5	0
BLATTMAN, SETH - DIST 9	4	4	0
HEAP, JUSTIN - DIST 10		2	0
			_
PARKER, BARBARA ROWLEY - DIST 10		1	0
HUNTER, HELEN - DIST 10	2	2	0
PENA M., TATIANA - DIST 11	0	0	0
DE LOS SANTOS, OSCAR - DIST 11		3	0
		3	0
QUINONEZ, MARCELINO - DIST 11			
CHASTON, JAMES "JIM" - DIST 12		9	0
ROE, TERRY - DIST 12	8	8	0
CONTRERAS, PATRICIA "PATTY" - DIST 12	12	12	0
TRAVERS, ANASTASIA "STACEY" - DIST 12		10	0
			-
HARRIS, LIZ - DIST 13		1	0
WILLOUGHBY, JULIE - DIST 13		1	0
PAWLIK, JENNIFER - DIST 13	4	4	0
GRANTHAM, TRAVIS - DIST 14		4	0
HENDRIX, LAURIN - DIST 14		4	0
REESE, BRANDY - DIST 14		3	0
HUDELSON, ROB - DIST 16		0	0
MARTINEZ, TERESA - DIST 16	0	0	0
SEAMAN, KEITH - DIST 16		0	0
PENA, MICHELE - DIST 23	-	0	0
		_	_
LUGO, JESUS JR DIST 23		0	0
SANDOVAL, MARIANA - DIST 23		0	0
PAYNE, KEVIN - DIST 27	17	17	0
TOMA, BEN - DIST 27		13	0
KISSINGER, DON - DIST 27		15	0
LIVINGSTON, DAVID - DIST 28		25	0
PINGERELLI, BEVERLY - DIST 28		23	0
HOLBROOK, STEPHANIE BLAIR - DIST 28		10	0
MONTENEGRO, STEVE - DIST 29		7	0
			_
SMITH, AUSTIN - DIST 29		5	0
PODEYN, SCOTT - DIST 29		7	0
TOTAL	283	283	0
Comments for why a discrepancy occurred:			
Race Category: STATEWIDE BALLOT MEASURE	Race	PROPOSITION 12	9
	Hand Count Total	Machine Total	Absolute Difference
PROP 129 - YES	•	97	0
			_
PROP 129 - NO		91	0
TOTAL	188	188	0
Comments for why a discrepancy occurred:			

EV Batch# 11	#per Batch:			November 8, 2022
Race Category: FEDERAL CANDIDATE			US REPRESENTAT	
COUNTERED		Hand Count Total		Absolute Difference
SCHWEIKERT, I	VIN D DIST 1	57 61	57 61	0
	NE, ELI - DIST 2	0	0	0
	, TOM - DIST 2	0	0	0
	ELSON - DIST 3	1	1	0
GALLEGO, F	RUBEN - DIST 3	16	16	0
	KELLY - DIST 4	4	4	0
	GREG - DIST 4	17	17	0
	ANDY - DIST 5	6	6	0
RAMOS, JAVIER G SMITH, CLINT WI		8 1	<u>8</u>	0
), LUIS - DIST 7	0	0	0
	RAUL - DIST 7	0	0	0
	TOTAL	171	171	0
Comments for why a discrepancy occurred:				
Race Category: STATEWIDE CANDIDATE			GOVERNOR	
		Hand Count Total	Machine Total	Absolute Difference
	LAKE, KARI HOBBS, KATIE	86 113	86 113	0
	TOTAL	199	199	0
Comments for why a discrepancy occurred:	IOIAL	133	133	•
Race Category: STATE LEGISLATIVE		Race:	STATE REPRESEN	TATIVE
	Candidate's	Hand Count Total	Machine Total	Absolute Difference
	STIAN - DIST 2	1	1	0
	USTIN - DIST 2	1	1	0
	JUDY - DIST 2	0	0	0
	MATT - DIST 4 MARIA - DIST 4	31 35	31 35	0
	AURA - DIST 4	32	32	0
TREADWELL, JENNIFER ".		2	2	0
LONGDON, JEN		3	3	0
	AMISH - DIST 5	3	3	0
·	ADEN - DIST 8	1	1	0
	E, BILL - DIST 8	1	1	0
HERNANDEZ, MI		3	3	0
	HENA - DIST 8	3	3	0
MENDOZA, MAR'	(ATHY - DIST 9	0	0	0
	RENA - DIST 9	3	3	0
	, SETH - DIST 9	3	3	0
HEAP, JU	ISTIN - DIST 10	2	2	0
PARKER, BARBARA ROV		4	4	0
	ELEN - DIST 10	7	7	0
PENA M., TAT		0	0	0
DE LOS SANTOS, O QUINONEZ, MARCE		0	0	0
CHASTON, JAMES "		2	2	0
	ERRY - DIST 12	2	2	0
CONTRERAS, PATRICIA "PA		3	<u></u>	0
TRAVERS, ANASTASIA "STA		3	3	0
HARRI	S, LIZ - DIST 13	0	0	0
WILLOUGHBY,		0	0	0
·	NIFER - DIST 13	1	1	0
GRANTHAM, TR		1	1 1	0
	URIN - DIST 14 ANDY - DIST 14	0	0	0
	ROB - DIST 16	0	0	0
MARTINEZ, TE		0	0	0
	EITH - DIST 16	0	0	0
PENA, MIC	HELE - DIST 23	0	0	0
	IS JR DIST 23	1	1	0
SANDOVAL, MAR		1	1	0
	EVIN - DIST 27	1	1	0
	BEN - DIST 27 DON - DIST 27	0	0	0
LIVINGSTON, D.		1	1	0
PINGERELLI, BEV		1	1	0
HOLBROOK, STEPHANIE E		2	2	0
MONTENEGRO, S	TEVE - DIST 29	7	7	0
	ISTIN - DIST 29	6	6	0
PODEYN, So	COTT - DIST 29	4	4	0
Comments for why a disarrange and a second	TOTAL	173	173	0
Comments for why a discrepancy occurred: Race Category: STATEWIDE BALLOT MEAS	SURF	Pacce	PROPOSITION 12	9
nace category. STATEWIDE DALLOT WEA		Hand Count Total		
P	PROP 129 - YES		88	0
	PROP 129 - NO	88	88	0
	TOTAL	176	176	0
Comments for why a discrenancy occurred:				·

EV Batch# 48 #per Batch: 197 Date of Election: November 8, 2022

EV Batch# 48	#per Batch			November 8, 2022
Race Category: FEDERAL CANDIDATE			US REPRESENTAT	
		Hand Count Total	Machine Total	Absolute Difference
SCHWEIKERT, D	OAVID - DIST	1 2	2	0
HODGE, JE\	/IN D DIST	1 4	4	0
CRAN	IE, ELI - DIST	2 0	0	0
O'HALLERAN,			0	0
ZINK, JEFF NE			12	0
	UBEN - DIST		56	0
				_
	KELLY - DIST		24	0
	GREG - DIST		27	0
	ANDY - DIST		8	0
RAMOS, JAVIER GA	ARCIA - DIST	5 5	5	0
SMITH, CLINT WII	LIAM - DIST	5 1	1	0
POZZOLO	, LUIS - DIST	7 0	0	0
	RAUL - DIST		0	0
,	TOTA		139	0
Comments for why a discrepancy occurred:	IOIA	-1 -23	133	ŭ
Race Category: STATEWIDE CANDIDATE		Pacas	GOVERNOR	
	Canadidata/			Absolute Difference
		Hand Count Total		Absolute Difference
	LAKE, KAR		73	0
	HOBBS, KATI		121	0
	TOTA	194	194	0
Comments for why a discrepancy occurred:				
Race Category: STATE LEGISLATIVE		Race:	STATE REPRESEN	TATIVE
	Candidate'	Hand Count Total		Absolute Difference
LAMAR, CHRIS			3	0
WILMETH, JI			2	0
SCHWIEBERT,			5	0
				_
	MATT - DIST		0	0
· · · · · · · · · · · · · · · · · · ·	IARIA - DIST		0	0
	AURA - DIST		0	0
TREADWELL, JENNIFER "J	ENN" - DIST	5 0	0	0
LONGDON, JEN	NIFER - DIST	5 1	1	0
SHAH, A	MISH - DIST	5 0	0	0
	ADEN - DIST		0	0
	, BILL - DIST		0	0
HERNANDEZ, ME			4	_
				0
SALMAN, AT			4	0
MENDOZA, MARY			10	0
PEARCE, K	ATHY - DIST	9 11	11	0
AUSTIN, LO	RENA - DIST	9 15	15	0
BLATTMAN,	SETH - DIST	16	16	0
	STIN - DIST 1		8	0
PARKER, BARBARA ROV			8	0
	LEN - DIST 1		6	0
<u> </u>			15	0
PENA M., TATI				
DE LOS SANTOS, OS			44	0
QUINONEZ, MARCEI			43	0
CHASTON, JAMES ".			5	0
ROE, TE	RRY - DIST 1	2 4	4	0
CONTRERAS, PATRICIA "PA	TTY" - DIST 1	2 7	7	0
TRAVERS, ANASTASIA "STA			5	0
	, LIZ - DIST 1		5	0
WILLOUGHBY, J			2	0
PAWLIK, JENN			5	0
			0	0
GRANTHAM, TR				
HENDRIX, LAU			1	0
	NDY - DIST 1		2	0
HUDELSON,			0	0
MARTINEZ, TER	RESA - DIST 1	6 0	0	0
SEAMAN, K	EITH - DIST 1	6 0	0	0
	HELE - DIST 2		2	0
	S JR DIST 2		2	0
SANDOVAL, MARI			2	0
	EVIN - DIST 2		4	0
· · · · · · · · · · · · · · · · · · ·			3	_
	BEN - DIST 2			0
	DON - DIST 2		6	0
LIVINGSTON, DA			7	0
PINGERELLI, BEVI			6	0
HOLBROOK, STEPHANIE B	LAIR - DIST 2		10	0
MONTENEGRO, ST	TEVE - DIST 2	9 2	2	0
	STIN - DIST 2		2	0
<u> </u>	OTT - DIST 2		1	0
FODLIN, 30	TOTA		278	0
Comments for why a discrepancy occurred:	IUIA	2/0	2/0	U
COMMENTS FOR WITH A DISCREDATION OCCUITED.			DD CD COLTICAL 40	<u> </u>
	HDF	D		3
Race Category: STATEWIDE BALLOT MEAS			PROPOSITION 12	
Race Category: STATEWIDE BALLOT MEAS	Candidate'	Hand Count Total	Machine Total	Absolute Difference
Race Category: STATEWIDE BALLOT MEAS P	Candidate' ROP 129 - YE	Hand Count Total 81	Machine Total 81	Absolute Difference 0
Race Category: STATEWIDE BALLOT MEAS P	Candidate' ROP 129 - YE ROP 129 - NO	Hand Count Total S 81 95	Machine Total 81 95	Absolute Difference 0 0
Race Category: STATEWIDE BALLOT MEAS P	Candidate' ROP 129 - YE	Hand Count Total S 81 95	Machine Total 81	Absolute Difference 0

EV Batch# **29** #per Batch: **198** Date of Election: **November 8, 2022**

Race Category: FEDERAL CANDIDATE	Race:	US REPRESENTAT	TIVE
	Hand Count Total		Absolute Difference
SCHWEIKERT, DAVID - DIST 1	26	26	0
HODGE, JEVIN D DIST 1 CRANE, ELI - DIST 2		35	0
O'HALLERAN, TOM - DIST 2	0	0	0
ZINK, JEFF NELSON - DIST 3	1	1	0
GALLEGO, RUBEN - DIST 3	9	9	0
COOPER, KELLY - DIST 4	3	3	0
STANTON, GREG - DIST 4	3	3	0
BIGGS, ANDY - DIST 5	19	19	0
RAMOS, JAVIER GARCIA - DIST 5	19	19	0
SMITH, CLINT WILLIAM - DIST 5 POZZOLO, LUIS - DIST 7	5 0	5 0	0
GRIJALVA, RAUL - DIST 7	1	1	0
TOTAL	121	121	0
Comments for why a discrepancy occurred:			
Race Category: STATEWIDE CANDIDATE		GOVERNOR	
	Hand Count Total		Absolute Difference
LAKE, KARI	85	85	0
HOBBS, KATIE TOTAL	113 198	113 198	0
Comments for why a discrepancy occurred:	130	130	U
Race Category: STATE LEGISLATIVE	Race:	STATE REPRESEN	TATIVE
	Hand Count Total		Absolute Difference
LAMAR, CHRISTIAN - DIST 2	10	10	0
WILMETH, JUSTIN - DIST 2	9	9	0
SCHWIEBERT, JUDY - DIST 2	15	15	0
GRESS, MATT - DIST 4	8	8	0
SYMS, MARIA - DIST 4 TERECH, LAURA - DIST 4	<u>8</u> 13	8 13	0
TREADWELL, JENNIFER "JENN" - DIST 5	1	1	0
LONGDON, JENNIFER - DIST 5	10	10	0
SHAH, AMISH - DIST 5	12	12	0
DARROW, CADEN - DIST 8	0	0	0
LOUGHRIGE, BILL - DIST 8	0	0	0
HERNANDEZ, MELODY - DIST 8	1	1	0
SALMAN, ATHENA - DIST 8	1	1	0
MENDOZA, MARY ANN - DIST 9	0	0	0
PEARCE, KATHY - DIST 9 AUSTIN, LORENA - DIST 9	0 1	0 1	0
BLATTMAN, SETH - DIST 9	0	0	0
HEAP, JUSTIN - DIST 10	0	0	0
PARKER, BARBARA ROWLEY - DIST 10	0	0	0
HUNTER, HELEN - DIST 10	1	1	0
PENA M., TATIANA - DIST 11	0	0	0
DE LOS SANTOS, OSCAR - DIST 11	0	0	0
QUINONEZ, MARCELINO - DIST 11 CHASTON, JAMES "JIM" - DIST 12	0 1	0 1	0
ROE, TERRY - DIST 12	1	1	0
CONTRERAS, PATRICIA "PATTY" - DIST 12	1	1	0
TRAVERS, ANASTASIA "STACEY" - DIST 12	1	1	0
HARRIS, LIZ - DIST 13	6	6	0
WILLOUGHBY, JULIE - DIST 13	7	7	0
PAWLIK, JENNIFER - DIST 13	16	16	0
GRANTHAM, TRAVIS - DIST 14	5 7	<u> </u>	0
HENDRIX, LAURIN - DIST 14 REESE, BRANDY - DIST 14	5	5	0
HUDELSON, ROB - DIST 16	0	0	0
MARTINEZ, TERESA - DIST 16	0	0	0
SEAMAN, KEITH - DIST 16	0	0	0
PENA, MICHELE - DIST 23	0	0	0
LUGO, JESUS JR DIST 23	1	1	0
SANDOVAL, MARIANA - DIST 23	0	0	0
PAYNE, KEVIN - DIST 27	2	2	0
TOMA, BEN - DIST 27 KISSINGER, DON - DIST 27	2 1	2 1	<u> </u>
LIVINGSTON, DAVID - DIST 28	0	0	0
PINGERELLI, BEVERLY - DIST 28	1	1	0
HOLBROOK, STEPHANIE BLAIR - DIST 28	1	1	0
MONTENEGRO, STEVE - DIST 29	15	15	0
SMITH, AUSTIN - DIST 29	16	16	0
PODEYN, SCOTT - DIST 29	13	13	0
TOTAL	192	192	0
Comments for why a discrepancy occurred: Race Category: STATEWIDE BALLOT MEASURE	Paca	PROPOSITION 12	9
	Hand Count Total		Absolute Difference
PROP 129 - YES		87	0
PROP 129 - NO	98	98	0
TOTAL	185	185	0
Comments for why a discrepancy occurred:			

EARLY VOTING (EV) BALLOT AUDIT HAND COUNT REPORT - OPTICAL SCAN BALLOTS EV Batch# 4 #per Batch: 200 Date of Election: November 8, 2022 Race: US REPRESENTATIVE Race Category: FEDERAL CANDIDA Candidate's Hand Count Total **Absolute Difference Machine Total** SCHWEIKERT, DAVID - DIST 1 **HODGE, JEVIN D. - DIST 1** CRANE, ELI - DIST 2 O'HALLERAN, TOM - DIST 2 **ZINK, JEFF NELSON - DIST 3 GALLEGO, RUBEN - DIST 3 COOPER, KELLY - DIST 4** STANTON, GREG - DIST 4 BIGGS, ANDY - DIST 5 **RAMOS, JAVIER GARCIA - DIST 5 SMITH, CLINT WILLIAM - DIST 5** POZZOLO, LUIS - DIST 7 n **GRIJALVA, RAUL - DIST 7** TOTAL Comments for why a discrepancy occurred Race Category: STATEWIDE CANDIDATE Race: GOVERNOR Candidate's Hand Count Total Machine Total **Absolute Difference** LAKE, KARI HOBBS, KATIE **TOTAL** Comments for why a discrepancy occurred: Intent Discrepancy-Ballot had write-in & candidate name ovals filled-Should have been OV Race: STATE REPRESENTATIVE **Absolute Difference** Candidate's Hand Count Total **Machine Total LAMAR, CHRISTIAN - DIST 2** WILMETH, JUSTIN - DIST 2 **SCHWIEBERT, JUDY - DIST 2 GRESS, MATT - DIST 4** SYMS, MARIA - DIST 4 **TERECH, LAURA - DIST 4** TREADWELL, JENNIFER "JENN" - DIST 5 **LONGDON, JENNIFER - DIST 5** SHAH, AMISH - DIST 5 **DARROW, CADEN - DIST 8 LOUGHRIGE, BILL - DIST 8 HERNANDEZ, MELODY - DIST 8 SALMAN, ATHENA - DIST 8** MENDOZA, MARY ANN - DIST 9 PEARCE, KATHY - DIST 9 **AUSTIN, LORENA - DIST 9 BLATTMAN, SETH - DIST 9 HEAP, JUSTIN - DIST 10** PARKER, BARBARA ROWLEY - DIST 10 **HUNTER, HELEN - DIST 10** PENA M., TATIANA - DIST 11 **DE LOS SANTOS, OSCAR - DIST 11** O O **QUINONEZ, MARCELINO - DIST 11** CHASTON, JAMES "JIM" - DIST 12 **ROE, TERRY - DIST 12** CONTRERAS, PATRICIA "PATTY" - DIST 12 TRAVERS, ANASTASIA "STACEY" - DIST 12 O HARRIS, LIZ - DIST 13 **WILLOUGHBY, JULIE - DIST 13 PAWLIK, JENNIFER - DIST 13 GRANTHAM, TRAVIS - DIST 14 HENDRIX, LAURIN - DIST 14** O **REESE, BRANDY - DIST 14 HUDELSON, ROB - DIST 16 MARTINEZ, TERESA - DIST 16** n **SEAMAN, KEITH - DIST 16** PENA, MICHELE - DIST 23 LUGO, JESUS JR. - DIST 23 **SANDOVAL, MARIANA - DIST 23** PAYNE, KEVIN - DIST 27 TOMA, BEN - DIST 27 **KISSINGER, DON - DIST 27 LIVINGSTON, DAVID - DIST 28 PINGERELLI, BEVERLY - DIST 28 HOLBROOK, STEPHANIE BLAIR - DIST 28 MONTENEGRO, STEVE - DIST 29 SMITH. AUSTIN - DIST 29 PODEYN, SCOTT - DIST 29** TOTAL Comments for why a discrepancy occurred: Race: PROPOSITION 129 Race Category: STATEWIDE BALLOT M **Candidate's Hand Count Total Absolute Difference** Machine Total **PROP 129 - YES PROP 129 - NO** ΤΩΤΔΙ

EV Batch# 14 #per Batch: 199 Date of Election: November 8, 2022

	EV Batch# 14	#per Batc			November 8, 2022
SCHWEIKERT, DAVID- DIST 13 13 0	Race Category: FEDERAL CANDIDATE				
HOOGE, JEWIN D DIST 23				Machine Total	Absolute Difference
CRAME, ELIP DIST 2	SCHWEIKERT,	DAVID - DIST	1 13	13	0
OTHALIERAN, TOM. DIST 2	HODGE, JE	VIN D DIST	1 23	23	0
OTHALIERAN, TOM. DIST 2	CRA	NE, ELI - DIST	2 0	0	0
Comments for why a discrepancy occurred:				0	0
GALLEGO, RUBEN - DIST 3					
COOPER, KELLY - DIST 4					
STANTON, GREG. DIST 4 33 33 0					
BIGGS, ANDY- DISTS 1					_
RAMOS, JAVIER GARCIA - DIST 5	-				
SMITH, CLINT WILLIAM - DISTS 0	BIGGS,	, ANDY - DIST	5 1	1	0
POZZOLO, LUIS - DIST 7	RAMOS, JAVIER G	GARCIA - DIST	5 0	0	0
POZZOLO, LUIS - DIST 7	SMITH, CLINT W	ILLIAM - DIST	5 0	0	0
GRIJAVA, RAUL - DIST 7 0 0 0 0 TOTAL 132 132 0 Comments for why a discrepancy occurred: Race Category: STATEWIDE CANDIDATE LARGE, KARN 65 65 65 65 65 65 65 65 65 65 65 65 65				0	0
TOTAL 132 132 0					
Race Governor Race: Governor Race: Governor Race: Governor Race: Governor Absolute Different LAKE, KARI 65 65 65 65 65 65 65 6	GRIJALVA	•		-	
Race GOVERNOR Candidate's Hand Count Total Absolute Different		IUIA	L 152	152	0
Candidate's Hand Count Total Machine Total LAKE, KARI 150 65 65 65 65 65 65 65					
LAKE, KARI HOBSS, KATE HOBSS, HOBSS, HOBSS HOBSS HOBSS HOBSS, HOBSS HOBSS HOBSS HOBSS, HOBSS	Race Category: STATEWIDE CANDIDATE				
HORBS, KATIE 130					Absolute Difference
Comments for why a discrepancy occurred: Race Category: STATE LEGISLATIVE		LAKE, KA	RI 65	65	0
Comments for why a discrepancy occurred: Race Category: STATE LEGISLATIVE Candidate's Hand Count Total Machine Total Absolute Different		HOBBS, KAT	E 130	130	0
Comments for why a discrepancy occurred: Race Category: STATE LEGISLATIVE Candidate's Hand Count Total Machine Total Absolute Different					0
Race STATE LEGISLATIVE Candidate's Hand Count Total Machine Total Absolute Different	Comments for why a discrenancy occurred:		_,		
Candidate's Hand Count Total Machine Total Absolute Different			Paga	STATE DEDDECEN	TΔTIVF
LAMAR, CHRISTIAN - DIST 2	nace category. STATE LEGISLATIVE	Candidate			
WILMERTH, LUSTIN - DIST 2					
SCHWIEBERT, JUDY - DIST 2					
GRESS, MATI - DIST 4					
SYMS, MARIA - DIST 4	SCHWIEBERT	, JUDY - DIST	2 10		0
SYMS, MARIA - DIST 4	GRESS.	MATT - DIST	4 7	7	0
TREADWELL, JENNIFER "JENN" - DIST 5					0
TREADWELL, JENNIFER "JENN" - DIST 5	· · · · · · · · · · · · · · · · · · ·				
LONGDON_JENNIERE - DIST 5					
SHAH, AMISH - DIST 5					
DARROW, CADEN - DIST 8					
LOUGHRIGE, BILL - DIST 8					
HERNANDEZ, MELODY - DIST 8	DARROW, (CADEN - DIST		4	0
SALMAN, ATHENA - DIST 8	LOUGHRIG	E, BILL - DIST	8 4	4	0
SALMAN, ATHENA - DIST 8	HERNANDEZ, M	ELODY - DIST	8 29	29	0
MENDOZA, MARY ANN - DIST 9 3 3 0 PEARCE, KATHY - DIST 9 3 3 0 AUSTIN, LORENA - DIST 9 0 0 0 0 BLATTMAN, SETH - DIST 9 0 0 0 0 HEAP, JUSTIN - DIST 10 3 3 3 0 PARKER, BARBARA ROWLEY - DIST 10 4 4 4 0 HUNTER, HELEN - DIST 10 1 1 1 0 PENA M., TATIANA - DIST 11 7 7 7 0 DE LOS SANTOS, OSCAR - DIST 11 38 38 0 QUINONEZ, MARCELINO - DIST 11 33 33 0 CHASTON, JAMES "JIM" - DIST 12 1 1 0 ROE, TERRY - DIST 12 1 1 0 TRAVERS, PATRICIA "PATTY" - DIST 12 1 1 0 TRAVERS, ANASTASIA "STACEY" - DIST 12 0 0 0 0 TRAVERS, ANASTASIA "STACEY" - DIST 13 3 3 0 WILLOUGHBY, JULIE - DIST 13 0 0 0 0 PAWLIK, JENNIFER - DIST 13 0 0 0 0 GRANTHAM, TRAVIS - DIST 14 0 0 0 0 GRANTHAM, TRAVIS - DIST 14 0 0 0 0 HENDRIX, LAURIN - DIST 14 0 0 0 0 REESE, BRANDY - DIST 16 0 0 0 0 MARTINEZ, TERESA - DIST 16 0 0 0 0 PENA, MICHELE - DIST 23 1 1 0 0 0 PENA, MICHELE - DIST 23 1 1 0 0 0 MARTINEZ, TERESA - DIST 16 0 0 0 0 PENA, MICHELE - DIST 23 1 1 0 0 0 MARTINEZ, TERESA - DIST 16 0 0 0 0 PENA, MICHELE - DIST 23 1 1 0 0 0 PENA, MICHELE - DIST 23 1 1 0 0 0 PENA, MICHELE - DIST 23 1 1 0 0 0 MARTINEZ, TERESA - DIST 15 2 2 2 0 0 0 DAMAGEMENT - DIST 27 1 1 0 0 0 DAMAGEMENT - DIST 28 2 2 0 0 0 PAYNE, KEVIN - DIST 29 2 2 0 0 MONTENEGRO, SEVE - DIST 28 2 2 0 0 0 PODETN, SCOTT - DIST 29 12 12 1 0 COMMENTS FOR MICHES - DIST 29 26 26 0 0 PODETN, SCOTT - DIST 29 12 12 12 0 0 COMMENTS FOR MICHES - BRADEY - DIST 28 2 2 0 0 0 COMMENTS FOR MICHES - BRADEY - DIST 29 26 26 0 0 0 PROD 129 - NO 96 96 0 0 0 0 0 0 0 TOTAL					
PEARCE, KATHY - DIST 9					
AUSTIN, LORENA - DIST 9 0 0 0 0 0 0 0 0 0 0 0 0 0 0 0 0 0 0					
BLATTIMAN, SETH - DIST 9				_	
HEAP, JUSTIN - DIST 10 3 3 0				_	
PARKER, BARBARA ROWLEY - DIST 10	BLATTMAN	I, SETH - DIST	9 0	0	0
PARKER, BARBARA ROWLEY - DIST 10	HEAP, JU	JSTIN - DIST 1	.0 3	3	0
HUNTER, HELEN - DIST 10	PARKER, BARBARA RO	WLEY - DIST 1	.0 4	4	0
PENA M., TATIANA - DIST 11 7 7 0 DE LOS SANTOS, OSCAR - DIST 11 38 38 38 0 QUINONEZ, MARCELINIO - DIST 11 133 33 33 0 CHASTON, JAMES "JIM" - DIST 12 1 1 0 ROE, TERRY - DIST 12 1 1 0 CONTRERAS, PARTICIA "PARTY" - DIST 12 1 1 0 CONTRERAS, PARTICIA "PARTY" - DIST 12 0 0 0 0 TRAVERS, ANASTASIA "STACEY" - DIST 12 0 0 0 0 0 TRAVERS, ANASTASIA "STACEY" - DIST 13 3 3 0 0 WILLOUGHBY, JULIE - DIST 13 0 0 0 0 0 PAWLIK, JENNIFER - DIST 13 0 0 0 0 0 PAWLIK, JENNIFER - DIST 13 0 0 0 0 0 GRANTHAM, TRAVIS - DIST 14 0 0 0 0 0 HENDRIX, LAURIN - DIST 14 0 0 0 0 0 REESE, BRANDY - DIST 14 0 0 0 0 0 REESE, BRANDY - DIST 16 0 0 0 0 0 MARTINEZ, TERESA - DIST 16 0 0 0 0 0 SEAMAN, KEITH - DIST 16 0 0 0 0 0 SEAMAN, KEITH - DIST 16 0 0 0 0 0 SEAMAN, KEITH - DIST 23 1 1 0 0 0 0 PENA, MICHELE - DIST 23 1 1 0 0 0 0 SANDOVAL, MARIANA - DIST 23 0 0 0 0 0 PAYNE, KEVIN - DIST 27 1 1 1 0 0 KISSINGER, DON - DIST 27 1 1 1 0 0 KISSINGER, DON - DIST 27 1 1 1 0 0 KISSINGER, DON - DIST 28 2 2 2 0 PONEMER, LIVINGSTON, DAVID - DIST 28 2 2 2 0 HOLBROOK, STEPHANIE BLAIR - DIST 28 1 1 0 0 COMMENTS GROWN - DIST 29 12 12 12 0 COMMENTS FOR WAY A DIST 29 12 12 12 0 COMMENTS FOR WAY A DIST 29 12 12 12 0 COMMENTS FOR WAY A DIST 29 12 12 12 0 COMMENTS FOR WAY A DIST 29 12 12 12 0 COMMENTS FOR WAY A DIST 29 12 12 12 0 COMMENTS FOR WAY A DIST 29 12 12 12 0 COMMENTS FOR WAY A DIST 29 129 - YES 87 87 0 PROP 129 - YES 87 87 0					0
DE LOS SANTOS, OSCAR - DIST 11 38 38 38 0 QUINONEZ, MARCELINO - DIST 11 33 33 33 0 CHASTON, JAMES "JIM" - DIST 12 1 1 1 0 ROE, TERRY - DIST 12 1 1 1 0 CONTRERAS, PATRICIA "PATTY" - DIST 12 0 0 0 0 TRAVERS, ANASTASIA "STACEY" - DIST 12 0 0 0 0 HARRIS, LIZ - DIST 13 3 3 3 0 WILLOUGHBY, JULIE - DIST 13 0 0 0 0 PAWLIK, JENNIFER - DIST 13 0 0 0 0 GRANTHAM, TRAVIS - DIST 14 0 0 0 0 0 GRANTHAM, TRAVIS - DIST 14 0 0 0 0 0 HENDRIX, LAURIN - DIST 14 0 0 0 0 0 REESE, BRANDY - DIST 16 0 0 0 0 0 MARTINEZ, TERESA - DIST 16 0 0 0 0 0 MARTINEZ, TERESA - DIST 16 0 0 0 0 0 MARTINEZ, TERESA - DIST 16 0 0 0 0 0 SEAMAN, KEITH - DIST 16 0 0 0 0 0 SEAMAN, KEITH - DIST 16 0 0 0 0 0 SEAMAN, KEITH - DIST 15 1 1 1 0 0 LUGO, JESUS JR DIST 23 1 1 1 0 0 LUGO, JESUS JR DIST 23 1 1 1 0 0 LUGO, JESUS JR DIST 27 1 1 0 0 KISSINGER, DON - DIST 27 1 1 0 0 KISSINGER, DON - DIST 27 1 1 0 0 KISSINGER, DON - DIST 27 1 1 0 0 KISSINGER, DON - DIST 28 2 2 0 0 PAYNE, KEVIN - DIST 28 2 2 0 0 PODEYN, SCOTT - DIST 28 1 1 0 0 COMMENTED, GRANTHANIE BLAIR - DIST 29 12 12 12 0 COMMENTS OF WARD AND AND AND AND AND AND AND AND AND AN					
QUINONEZ, MARCELINO - DIST 11 33 33 0 CHASTON, JAMRES "JIM" - DIST 12 1 1 0 ROE, TERRY - DIST 12 1 1 0 CONTREAS, PATRICIA "PATTY" - DIST 12 0 0 0 TRAVERS, ANASTASIA "STACEY" - DIST 12 0 0 0 0 TRAVERS, ANASTASIA "STACEY" - DIST 13 3 3 0 WILLOUGHBY, JULIE - DIST 13 0 0 0 0 PAWLIK, JENNIFER - DIST 13 0 0 0 0 GRANTHAM, TRAVIS - DIST 14 0 0 0 0 HENDRIX, LAURIN - DIST 14 0 0 0 0 REESE, BRANDY - DIST 14 0 0 0 0 MARTINEZ, TERESA - DIST 16 0 0 0 0 MARTINEZ, TERESA - DIST 16 0 0 0 0 SEAMAN, KEITH - DIST 16 0 0 0 0 SEAMAN, KEITH - DIST 16 0 0 0 0 OF PENA, MICHELE - DIST 23 1 1 0 LUGO, JESUS JR DIST 23 0 0 0 0 SANDOVAL, MARIANA - DIST 23 0 0 0 0 PAYNE, KEVIN - DIST 27 1 1 0 LUININGSTON, DAVID - DIST 27 1 1 0 LUININGSTON, DAVID - DIST 28 2 2 0 PINGERELLI, BEVERLY - DIST 28 2 2 0 PODEYN, SCOTT - DIST 29 12 12 0 Comments for why a discrepancy occurred: Race Category: STATEWIDE BALLOT MEASURE Race: PROPOSITION 129 ROON - DIST 10 - DIST 28 1 1 0 Candidate's Hand Count Total Machine Total Absolute Difference PROP 129 - NO 96 96 0					
CHASTON, JAMES "JIM" - DIST 12					
ROE, TERRY - DIST 12					
CONTRERAS, PATRICIA "PATTY" - DIST 12					
TRAVERS, ANASTASIA "STACEY" - DIST 12	ROE, T	ERRY - DIST 1	.2 1	1	0
HARRIS, LIZ - DIST 13 3 3 0	CONTRERAS, PATRICIA "PA	ATTY" - DIST 1	2 0	0	0
HARRIS, LIZ - DIST 13 3 3 0				0	0
WILLOUGHBY, JULIE - DIST 13					
PAWLIK, JENNIFER - DIST 13					
GRANTHAM, TRAVIS - DIST 14					
HENDRIX, LAURIN - DIST 14					
REESE, BRANDY - DIST 14 0 0 0 0 0 0 0 0 0 0 0 0 0 0 0 0 0 0					
HUDELSON, ROB - DIST 16					
MARTINEZ, TERESA - DIST 16					0
MARTINEZ, TERESA - DIST 16	HUDELSON	, ROB - DIST 1	.6 0	0	0
SEAMAN, KEITH - DIST 16					0
PENA, MICHELE - DIST 23 1 1 1 0 LUGO, JESUS JR DIST 23 0 0 0 SANDOVAL, MARIANA - DIST 23 0 0 0 0 PAYNE, KEVIN - DIST 27 1 1 1 0 TOMA, BEN - DIST 27 1 1 1 0 KISSINGER, DON - DIST 27 1 1 0 LIVINGSTON, DAVID - DIST 28 2 2 0 PINGERELLI, BEVERLY - DIST 28 2 2 0 HOLBROOK, STEPHANIE BLAIR - DIST 28 1 1 0 MONTENEGRO, STEVE - DIST 29 27 27 0 SMITH, AUSTIN - DIST 29 26 26 0 PODEYN, SCOTT - DIST 29 12 12 0 Comments for why a discrepancy occurred: Race Category: STATEWIDE BALLOT MEASURE Race: PROPOSITION 129 Candidate's Hand Count Total Machine Total Absolute Difference PROP 129 - YES 87 87 0 PROP 129 - NO 96 96 0					
LUGO, JESUS JR DIST 23					
SANDOVAL, MARIANA - DIST 23					
PAYNE, KEVIN - DIST 27				_	
TOMA, BEN - DIST 27					
KISSINGER, DON - DIST 27	·				
LIVINGSTON, DAVID - DIST 28 2 2 0					
PINGERELLI, BEVERLY - DIST 28 2 2 0 HOLBROOK, STEPHANIE BLAIR - DIST 28 1 1 1 0 MONTENEGRO, STEVE - DIST 29 27 27 0 SMITH, AUSTIN - DIST 29 26 26 0 PODEYN, SCOTT - DIST 29 12 12 0 TOTAL 289 289 0 Comments for why a discrepancy occurred: Race Category: STATEWIDE BALLOT MEASURE Race: PROPOSITION 129 Candidate's Hand Count Total Machine Total Absolute Difference PROP 129 - YES 87 87 0 PROP 129 - NO 96 96 0				1	0
PINGERELLI, BEVERLY - DIST 28 2 2 0 HOLBROOK, STEPHANIE BLAIR - DIST 28 1 1 1 0 MONTENEGRO, STEVE - DIST 29 27 27 0 SMITH, AUSTIN - DIST 29 26 26 0 PODEYN, SCOTT - DIST 29 12 12 0 TOTAL 289 289 0 Comments for why a discrepancy occurred: Race Category: STATEWIDE BALLOT MEASURE Race: PROPOSITION 129 Candidate's Hand Count Total Machine Total Absolute Difference PROP 129 - YES 87 87 0 PROP 129 - NO 96 96 0	LIVINGSTON, D	AVID - DIST 2	2	2	0
HOLBROOK, STEPHANIE BLAIR - DIST 28					
MONTENEGRO, STEVE - DIST 29 27 27 0					
SMITH, AUSTIN - DIST 29 26 26 0 PODEYN, SCOTT - DIST 29 12 12 0 TOTAL 289 289 0 Comments for why a discrepancy occurred: Race Category: STATEWIDE BALLOT MEASURE Race: PROPOSITION 129 Candidate's Hand Count Total Machine Total Absolute Different PROP 129 - YES 87 87 0 PROP 129 - NO 96 96 0					
PODEYN, SCOTT - DIST 29 12 12 0 TOTAL 289 289 0 Comments for why a discrepancy occurred: Race Category: STATEWIDE BALLOT MEASURE Race: PROPOSITION 129 Candidate's Hand Count Total Machine Total Absolute Difference PROP 129 - YES 87 87 0 PROP 129 - NO 96 96 0					
TOTAL 289 289 0 Comments for why a discrepancy occurred: Race Category: STATEWIDE BALLOT MEASURE Race: PROPOSITION 129 Candidate's Hand Count Total Machine Total Absolute Difference PROP 129 - YES 87 87 0 PROP 129 - NO 96 96 0	·				
Comments for why a discrepancy occurred: Race Category: STATEWIDE BALLOT MEASURE Candidate's Hand Count Total Machine Total Absolute Difference PROP 129 - YES 87 87 0 PROP 129 - NO 96 96 0	PODEYN, S				
Race Category: STATEWIDE BALLOT MEASURE Race: PROPOSITION 129 Candidate's Hand Count Total Machine Total Absolute Difference PROP 129 - YES 87 87 0 PROP 129 - NO 96 96 0		TOTA	L 289	289	0
Race Category: STATEWIDE BALLOT MEASURE Race: PROPOSITION 129 Candidate's Hand Count Total Machine Total Absolute Difference PROP 129 - YES 87 87 0 PROP 129 - NO 96 96 0	Comments for why a discrepancy occurred:				
Candidate's Hand Count Total Machine Total Absolute Different PROP 129 - YES 87 87 0 PROP 129 - NO 96 96 0		SURE	Race	PROPOSITION 12	9
PROP 129 - YES 87 87 0 PROP 129 - NO 96 96 0			_		
PROP 129 - NO 96 96 0					
IIII AII IXX I IXX I					
	Comments for why a discrepancy occurred:	IUIA	L 183	183	U

EARLY VOTING (EV) BALLOT AUDIT HAND COUNT REPORT - OPTICAL SCAN BALLOTS EV Batch# 36 #per Batch: 199 Date of Election: November 8, 2022 Race: US REPRESENTATIVE Race Category: FEDERAL CANDIDA Candidate's Hand Count Total **Absolute Difference Machine Total** SCHWEIKERT, DAVID - DIST 1 **HODGE, JEVIN D. - DIST 1** CRANE, ELI - DIST 2 O'HALLERAN, TOM - DIST 2 **ZINK, JEFF NELSON - DIST 3 GALLEGO, RUBEN - DIST 3 COOPER, KELLY - DIST 4** STANTON, GREG - DIST 4 BIGGS, ANDY - DIST 5 **RAMOS, JAVIER GARCIA - DIST 5 SMITH, CLINT WILLIAM - DIST 5** POZZOLO, LUIS - DIST 7 n **GRIJALVA, RAUL - DIST 7** TOTAL Comments for why a discrepancy occurred Race Category: STATEWIDE CANDIDATE Race: GOVERNOR Candidate's Hand Count Total Machine Total **Absolute Difference** LAKE, KARI HOBBS, KATIE **TOTAL** Comments for why a discrepancy occurred: Race: STATE REPRESENTATIVE Race Category: STATE LI **Absolute Difference** Candidate's Hand Count Total **Machine Total LAMAR, CHRISTIAN - DIST 2** WILMETH, JUSTIN - DIST 2 **SCHWIEBERT, JUDY - DIST 2 GRESS, MATT - DIST 4** SYMS, MARIA - DIST 4 **TERECH, LAURA - DIST 4** TREADWELL, JENNIFER "JENN" - DIST 5 q **LONGDON, JENNIFER - DIST 5** SHAH, AMISH - DIST 5 **DARROW, CADEN - DIST 8 LOUGHRIGE, BILL - DIST 8 HERNANDEZ, MELODY - DIST 8 SALMAN, ATHENA - DIST 8** MENDOZA, MARY ANN - DIST 9 PEARCE, KATHY - DIST 9 **AUSTIN, LORENA - DIST 9 BLATTMAN, SETH - DIST 9 HEAP, JUSTIN - DIST 10** PARKER, BARBARA ROWLEY - DIST 10 **HUNTER, HELEN - DIST 10** PENA M., TATIANA - DIST 11 **DE LOS SANTOS, OSCAR - DIST 11** O **QUINONEZ, MARCELINO - DIST 11** CHASTON, JAMES "JIM" - DIST 12 **ROE, TERRY - DIST 12** CONTRERAS, PATRICIA "PATTY" - DIST 12 TRAVERS, ANASTASIA "STACEY" - DIST 12 O HARRIS, LIZ - DIST 13 **WILLOUGHBY, JULIE - DIST 13 PAWLIK, JENNIFER - DIST 13 GRANTHAM, TRAVIS - DIST 14 HENDRIX, LAURIN - DIST 14** O **REESE, BRANDY - DIST 14 HUDELSON, ROB - DIST 16 MARTINEZ, TERESA - DIST 16** n **SEAMAN, KEITH - DIST 16** PENA, MICHELE - DIST 23 LUGO, JESUS JR. - DIST 23 **SANDOVAL, MARIANA - DIST 23** PAYNE, KEVIN - DIST 27 TOMA, BEN - DIST 27 **KISSINGER, DON - DIST 27 LIVINGSTON, DAVID - DIST 28 PINGERELLI, BEVERLY - DIST 28 HOLBROOK, STEPHANIE BLAIR - DIST 28 MONTENEGRO, STEVE - DIST 29 SMITH. AUSTIN - DIST 29 PODEYN, SCOTT - DIST 29** TOTAL Comments for why a discrepancy occurred: Race: PROPOSITION 129 Race Category: STATEWIDE BALLOT M **Candidate's Hand Count Total Absolute Difference** Machine Total

TOTAL 185 185

Comments for why a discrepancy occurred:

PROP 129 - YES

PROP 129 - NO

EV Batch# **13** #per Batch: **200** Date of Election: **November 8, 2022**

EV Batch# 13	#per Batch:			November 8, 2022
Race Category: FEDERAL CANDIDATE			US REPRESENTAT	
		Hand Count Total		Absolute Difference
SCHWEIKERT, DA		26	26	0
	N D DIST 1	41	41	0
	E, ELI - DIST 2	0	0	0
O'HALLERAN, ZINK, JEFF NEL		0	0 1	0
GALLEGO, RU		<u>1</u> 4	4	0
	ELLY - DIST 4	11	11	0
	REG - DIST 4	30	30	0
	NDY - DIST 5	33	33	0
RAMOS, JAVIER GA		20	20	0
SMITH, CLINT WILL		5	5	0
	LUIS - DIST 7	0	0	0
	RAUL - DIST 7	1	1	0
J	TOTAL	172	172	0
Comments for why a discrepancy occurred:	101712			
Race Category: STATEWIDE CANDIDATE		Race:	GOVERNOR	
	andidate's	Hand Count Total		Absolute Difference
	LAKE, KARI		85	0
	OBBS, KATIE	107	107	0
	TOTAL	192	192	0
Comments for why a discrepancy occurred:				
Race Category: STATE LEGISLATIVE			STATE REPRESEN	
		Hand Count Total	Machine Total	Absolute Difference
LAMAR, CHRIS		2	2	0
WILMETH, JU		3	3	0
SCHWIEBERT, J		3	3	0
	1ATT - DIST 4	18	18	0
	ARIA - DIST 4	14	14	0
	URA - DIST 4	22	22	0
TREADWELL, JENNIFER "JE		3	3	0
LONGDON, JENN		7	7	0
	VISH - DIST 5	9	9	0
DARROW, CA		2	2	0
	BILL - DIST 8	2	2	0
HERNANDEZ, MEL		6	6	0
SALMAN, ATH		6	6	0
MENDOZA, MARY		2	2	0
·	THY - DIST 9	1	1	0
	ENA - DIST 9	2	2	0
BLATTMAN,		2 2	2 2	0
	TIN - DIST 10			0
PARKER, BARBARA ROW HUNTER, HEI		2 1	2 1	0
PENA M., TATIA		0	0	0
DE LOS SANTOS, OSC		0	0	0
QUINONEZ, MARCELI		1	1	0
CHASTON, JAMES "JI		8	8	0
	RRY - DIST 12	6	6	0
CONTRERAS, PATRICIA "PAT		20	20	0
TRAVERS, ANASTASIA "STAC		18	18	0
	LIZ - DIST 13	34	34	0
WILLOUGHBY, JU		34	34	0
PAWLIK, JENNI		17	17	0
GRANTHAM, TRA		2	2	0
HENDRIX, LAU		2	2	0
	IDY - DIST 14	3	3	0
HUDELSON, F	OB - DIST 16	0	0	0
MARTINEZ, TERI		0	0	0
SEAMAN, KE		0	0	0
PENA, MICH	ELE - DIST 23	0	0	0
LUGO, JESUS		0	0	0
SANDOVAL, MARIA		0	0	0
	VIN - DIST 27	0	0	0
	BEN - DIST 27	0	0	0
KISSINGER, D		0	0	0
LIVINGSTON, DA		7	7	0
PINGERELLI, BEVE		6	6	0
HOLBROOK, STEPHANIE BL		4	4	0
MONTENEGRO, STI		0	0	0
	TIN - DIST 29	0	0	0
PODEYN, SCO		1	1	0
Community for a large	TOTAL	272	272	0
Comments for why a discrepancy occurred:	IDE	5	DDODOGITION	0
Race Category: STATEWIDE BALLOT MEASI			PROPOSITION 12	
		Hand Count Total		
	OP 129 - YES ROP 129 - NO	95 90	95 90	0
Pr	TOTAL	185	185	0
Comments for why a discrepancy occurred:	IUIAL	103	103	U

VERIFICATION

...<u>\$</u>

П

Pursuant to A.R.S. § 16-673(B). I. Abraham Hamadeh, hereby verify that the allegations contained in the foregoing Statement of Election Contest are true and correct to the best of my knowledge,

Executed under penalty of perjury, this 22nd day of November, 2022.

Abraham Hamadeh